NEW YORK STATE MEDICAID PROGRAM

PODIATRY

BILLING GUIDELINES

TABLE OF CONTENTS

Section I – Purpose Statement	3
Section II – Claims Submission	
Electronic Claims	
Paper Claims	9
Claim Form eMedNY-150001	11
Billing Instructions for Podiatry Services	11
Section III – Remittance Advice	
Electronic Remittance Advice	
Paper Remittance Advice	
Appendix A – Code Sets	60

Section I – Purpose Statement

The purpose of this document is to assist the provider community in understanding and complying with the New York State Medicaid (NYS Medicaid) requirements and expectations for:

- Billing and submitting claims.
- Interpreting and using the information returned in the Medicaid Remittance Advice.

This document is customized for Podiatrists and should be used by the provider as an instructional as well as a reference tool.

Section II – Claims Submission

Podiatrists can submit their claims to NYS Medicaid in electronic or paper formats.

Providers are required to submit an Electronic/Paper Transmitter Identification Number (ETIN) Application and a Certification Statement before submitting claims to NYS Medicaid. Certification Statements remain in effect and apply to all claims until superseded by another properly executed Certification Statement. You will be asked to update your Certification Statement on an annual basis. You will be provided with renewal information when your Certification Statement is near expiration.

Pre-requirements for the Submission of Claims

Before submitting claims to NYS Medicaid, all providers need the following:

- An ETIN
- A Certification Statement

ETIN

This is a submitter identifier issued by the eMedNY Contractor. All providers are required to have an active ETIN on file with the eMedNY Contractor prior to the submission of claims. ETINs may be issued to an individual provider or provider group (if they are direct billers) and to service bureaus or clearinghouses.

The ETIN application is available at www.emedny.org by clicking on the link to the web page below:

Provider Enrollment Forms

Certification Statement

All providers, either direct billers or those who bill through a service bureau or clearinghouse, must file a notarized Certification Statement with NYS Medicaid for each ETIN used for billing.

The Certification Statement is good for one year, after which it needs to be renewed for electronic billing continuity under a specific ETIN. Failure to renew the Certification Statement for a specific ETIN will result in claim rejection.

The Certification Statement is available on the third page of the ETIN application at www.emedny.org or can be accessed by clicking on the link above.

Electronic Claims

Pursuant to the Health Insurance Portability and Accountability Act (HIPAA), Public Law 104-191, which was signed into law August 12, 1996, the NYS Medicaid Program adopted the HIPAA-compliant transactions as the sole acceptable format for electronic claim submission, effective November 2003.

Podiatrists who choose to submit their Medicaid claims electronically are required to use the HIPAA 837 Professional (837P) transaction. In addition to this document, direct billers may also refer to the sources listed below to comply with the NYS Medicaid requirements.

- HIPAA 837P Implementation Guide (IG) explains the proper use of the 837P standards and program specifications. This document is available at www.wpc-edi.com/hipaa.
- NYS Medicaid 837P Companion Guide (CG) is a subset of the IG, which provides specific instructions on the NYS Medicaid requirements for the 837P transaction.
- NYS Medicaid Technical Supplementary Companion Guide provides technical information needed to successfully transmit and receive electronic data. Some of the topics put forth in this CG are testing requirements, error report information, and communication specifications.

These documents are available on www.emedny.org by clicking on the link to the web page below:

eMedNY Companion Guides and Sample Files

Pre-requirements for the Submission of Electronic Claims

In addition to an ETIN and a Certification Statement, providers need the following before submitting electronic claims to NYS Medicaid:

- A User ID and Password
- A Trading Partner Agreement
- Testing

User ID and Password

Electronic submitters need a user ID and password to access the NYS Medicaid eMedNY system through one of the communication methods available. The user ID and password are issued to the submitter at the time of enrollment in one of the communication methods. The method used to apply for a user ID varies depending on the communication method chosen by the provider. For example: An ePACES user ID is assigned systematically via email while an FTP user ID is assigned after the submission of a Security Packet B.

Trading Partner Agreement

This document addresses certain requirements applicable to the electronic exchange of information and data associated with health care transactions.

The NYS Medicaid Trading Partner Agreement is available at www.emedny.org by clicking on the link to the web page below:

Provider Enrollment Forms

Testing

Direct billers (either individual providers or service bureaus/clearinghouses that bill for multiple providers) are encouraged to submit production tests to CSC before they start submitting Medicaid claims for the first time after enrollment or any time they update their systems or start using a new system. This testing will assist providers in identifying errors in their system and allow for corrections before they submit actual claims.

Information and instructions regarding testing are available at www.emedny.org by clicking on the link to the web page below:

eMedNY Companion Guides and Sample Files

Communication Methods

The following communication methods are available for submission of electronic claims to NYS Medicaid:

- ePACES
- eMedNY eXchange
- FTP
- CPU to CPU
- eMedNY Gateway

ePACES

NYS Medicaid provides a HIPAA-compliant web-based application that is customized for specific transactions, including the 837P. ePACES, which is provided free of charge, is ideal for providers with small-to-medium claim volume.

The requirements for using ePACES include:

- An ETIN and Certification Statement should be obtained prior to enrollment
- Internet Explorer 4.01 and above or Netscape 4.7 and above
- Internet browser that supports 128-bit encryption and cookies
- Minimum connection speed of 56K
- An accessible email address

The following transactions can be submitted via ePACES:

- 270/271 Eligibility Benefit Inquiry and Response
- 276/277 Claim Status Request and Response
- 278 Prior Approval/Prior Authorization/Service Authorization Request and Response
- 837 Dental, Professional and Institutional Claims

ePACES also features the **real time claim submission** functionality under the 837 Professional transaction, which allows immediate adjudication of the claim. When this functionality is used, a claim adjudication status response is sent to the submitter shortly after submission.

To take advantage of ePACES, providers need to follow an enrollment process. Additional enrollment information is available at www.emedny.org by clicking on the link to the web page below:

Self Help

eMedNY eXchange

The eMedNY eXchange works like email; users are assigned an inbox and they are able to send and receive transaction files in an email-like fashion. Transaction files are attached and sent to eMedNY for processing and the responses are delivered to the user's inbox so they can be detached and saved on the user's computer. For security reasons, the eMedNY eXchange is accessible only through the eMedNY website www.emedny.org.

The eMedNY eXchange only accepts HIPAA-compliant transactions.

Access to the eMedNY eXchange is obtained through an enrollment process. To enroll in eXchange, you must first complete enrollment in ePACES and at least one login attempt must be successful.

FTP

File Transfer Protocol (FTP) is the standard process for batch authorization transmissions. FTP allows users to transfer files from their computer to another computer. FTP is strictly a dial-up connection.

FTP access is obtained through an enrollment process. To obtain a user name and password, you must complete and return a Security Packet B. The Security Packet B is available at www.emedny.org by clicking on the link to the web page below:

Provider Enrollment Forms

CPU to CPU

This method consists of a direct connection established between the submitter and the processor and it is most suitable for high volume submitters. For additional information regarding this access method, please contact the eMedNY Call Center at 800-343-9000.

eMedNY Gateway

This is a dial-up access method. It requires the use of the User ID assigned at the time of enrollment and a password. eMedNY Gateway access is obtained through an enrollment process. To obtain a user name and password, you must complete and return a Security Packet B. The Security Packet B is available on www.emedny.org by clicking on the link to the web page below:

Provider Enrollment Forms

Note: For questions regarding ePACES, eXchange, FTP, CPU to CPU or eMedNY Gateway connections, call the eMedNY Call Center at 800-343-9000.

Paper Claims

Podiatrists who choose to submit their claims on paper forms must use the New York State eMedNY-150001 claim form. To view the eMedNY-150001 claim form please click on the link provided below. The displayed claim form is a sample and the information it contains is for illustration purposes only.

Podiatry – Sample Claim

An ETIN and a Certification Statement are required to submit paper claims. Providers who have a valid ETIN for the submission of electronic claims do not need an additional ETIN for paper submissions. The ETIN and associated certification qualifies the provider to submit claims in both electronic and paper formats.

General Instructions for Completing Paper Claims

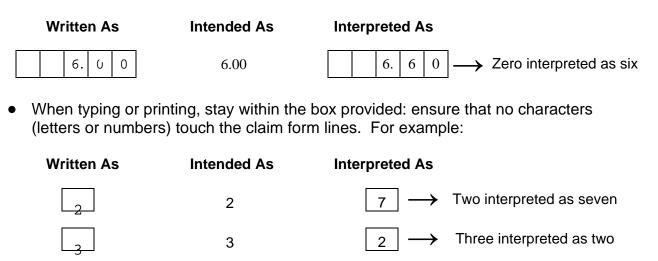
Since the information entered on the claim form is captured via an automated data collection process (imaging), it is imperative that it be legible and placed appropriately in the required fields. The following guidelines will help ensure the accuracy of the imaging output.

- All information should be typed or printed.
- Alpha characters (letters) should be capitalized.
- Numbers should be written as close to the example below as possible:

1 2 3 4 5 6 7 8 9 0

• Circles (the letter O, the number 0) must be closed.

• Avoid unfinished characters. For example:



• Characters should not touch each other. Example:

Written As	Intended As	Interpreted As	
2	23	illegible \longrightarrow	Entry cannot be interpreted properly

- Do not write in between lines.
- Do not use arrows or quotation marks to duplicate information.
- Do not use the dollar sign (\$) to indicate dollar amounts; do not use commas to separate thousands. For example, three thousand should be entered as 3000, not as 3,000.
- For writing, it is best to use a felt tip pen with a fine point. Avoid ballpoint pens that skip; do not use pencils, highlighters, or markers. Only blue or black ink is acceptable.
- If entering information through a computer, ensure that all information is aligned properly, and that the printer ink is dark enough to provide clear legibility.
- Do not submit claim forms with corrections, such as information written over correction fluid or crossed out information. If mistakes are made, a new form should be used.
- Separate forms using perforations; do not cut the edges.
- Do not fold the claim forms.

- Do not use adhesive labels (for example for address); do not place stickers on the form.
- Do not write or use staples on the bar-code area.

The address for submitting claim forms is:

COMPUTER SCIENCES CORPORATION P.O. Box 4601 Rensselaer, NY 12144-4601

Claim Form eMedNY-150001

To view the eMedNY-150001 claim form please click on the link provided below. The displayed claim form is a sample and the information it contains is for illustration purposes only.

Podiatry – Sample Claim

General Information About the eMedNY-150001

Shaded fields are not required to be completed **unless noted otherwise**. Therefore, shaded fields that are not required to be completed in any circumstance are not listed in the instructions that follow.

Most claim form fields have been sized to contain the exact number of characters for the required information. However, some fields have been sized to accommodate potential future changes. For example the Provider ID number has more spaces than the current number of characters for the required information. In this case, the entry must be **right justified (unless otherwise noted in the field instructions)**, that is, the extra spaces must be left blank at the left side of the box. For example, Medicaid Provider ID number 02345678 should be entered as follows:

0 2 3 4 5 6 7 8

Billing Instructions for Podiatry Services

This subsection of the Billing Guidelines covers the specific NYS Medicaid billing requirements for Podiatrists. Although the instructions that follow are based on the eMedNY-150001 paper claim form, they are also intended as a guideline for electronic billers who should refer to these instructions for finding out what information they need to provide in their claims, what codes they need to use, etc.

It is important that providers adhere to the instructions outlined below. Claims that do not conform to the eMedNY requirements as described throughout this document may be rejected, pended, or denied.

Field by Field Instructions for Claim Form eMedNY-150001

Header Section: Fields 1 through 23B

The information entered in the Header Section of the claim form (fields 1 through 23B) must apply to all claim lines entered in the Encounter Section of the form.

The following two fields (unnumbered) should only be used to adjust or void a paid claim. Do not write in these fields when preparing an original claim form.

ADJUSTMENT/VOID CODE (Upper Right Corner of Form)

Leave this field blank when submitting an original claim or resubmission of a denied claim.

- If submitting an **adjustment** (replacement) to a previously paid claim, enter 'X' or the value **7** in the 'A' box.
- If submitting a **void** to a previously paid claim, enter 'X' or the value **8** in the 'V' box.

ORIGINAL CLAIM REFERENCE NUMBER (Upper Right Corner Of The Form)

Leave this field blank when submitting an original claim or resubmission of a denied claim.

If submitting an adjustment or a void, enter the appropriate **Transaction Control Number (TCN)** in this field. A TCN is a 16-digit identifier that is assigned to each claim document or electronic record regardless of the number of individual claim lines (service date/procedure combinations) submitted in the document or record. For example, a document/record containing a single service date/procedure combination will be assigned a unique, single TCN; a document/record containing five service date/procedure combinations will be assigned a unique, single TCN, which will be shared by all the individual claim lines submitted under that document/record.

Adjustment

An adjustment may be submitted to accomplish any of the following purposes:

- To change information contained in one or more claims submitted on a previously paid TCN
- To cancel one or more claim lines submitted on a previously paid TCN (except if the TCN contained one single claim line or if all the claim lines contained in the TCN are to be voided)

Adjustment to Change Information

If an adjustment is submitted to correct information on one or more claim lines sharing the same TCN, follow the instructions below:

- The **Provider ID number**, the **Group ID number**, and the **Patient's Medicaid ID number** must not be adjusted.
- The adjustment must be submitted in a new claim form (copy of the original form is unacceptable).
- The adjustment must contain all claim lines originally submitted in the same document/record (all claim lines with the same TCN) and all applicable fields must be completed with the necessary changes.

The adjustment will cause the correction of the adjusted information in the TCN history records as well as the cancellation of the original TCN payment and the re-pricing of the TCN based on the adjusted information.

Example:

TCN 0709819876543200 is shared by three individual claim lines. This TCN was paid on April 18, 2007. After receiving payment, the provider determines that the service date of one of the claim line records is incorrect. An adjustment must be submitted to correct the records. Refer to Figures 1A and 1B for an illustration of this example.

Figure 1A: Original Claim Form

MEDICAL ASSIST	ANCE HEALTH INSURANCE TITLE XIX PROGRAM	ONLY TO BE USED TO	CODE	ORIGINAL CLAIM REFERENCE NUMBER
	(SUBSCRIBER) INFORMATION	ADJUST/VOID PAID CLAIM	AV	
	1. PATIENT'S NAME (First, middle, last)	2. DATE OF BIRTH	2A. TOTAL ANNUAL FAMILY INCOME	3. INSURED'S NAME (First name, middle initial, last name)
	JANE SMITH	0 5 2 0 1 9 9 0		
	4. PATIENT'S ADDRESS (Street, City, State, Zip Code)	5. INSURED'S SEX 5. MALE FEMALE	A. PATIENT'S SEX MALE FEMALE	6. MEDICARE NUMBER 6. MEDICAID N
NOT ST	-	5B. PATIENT'S TELEPHONE NU		A B I Z J G 6B. PRIVATE INSURANCE NUMBER GROUP NO. RECIPROCITY NO.
STAPLE	6 C. PATIENT'S EMPLOYER, OCCUPATION OR SCHOOL	() 7. PATIENT'S RELATIONSHIP TO		8. INSURED'S EMPLOYER OR OCCUPATION
			CHILD OTHER	
BARCODE	9. OTHER HEALTH INSURANCE COVERAGE – Enter name of Policyholder, Plan Name and Address, and Policy or Private	10. WAS CONDITION RELATED	<u> </u>	11. INSURED'S ADDRESS (Street, City, State, Zip Code)
	Insurance Number	PATIENT'S X EMPLOYMENT	X CRIME VICTIM	
A		AUTO ACCIDENT X	X OTHER LIABILITY	
	12.	[DATE	13.
				INSURED'S SIGNATURE BEFORE COMPLETING AND SIGNING)
			17. DATE PATIENT MAY RETURN TO WORK	18. DATES OF DISABILITY FROM TO TOTAL PARTIAL TO
MM DD YY MM 19. NAME OF REFERRING PHYSICIAN OF		ES X X NO	MM DD YY	MM DD YY MM DD
			SHF UNLY)	
20. FOR SERVICES RELATED TO HOSPITALIZATION, GIVE HOSPITALIZATION DATES		20A. NAME OF HOSPITAL		20B. SURGERY DATE 20C. TYPE OF SURGERY
21. NAME OF FACILITY WHERE SERVICE		21A. ADDRESS OF FACILITY		MM DD YY 22. WAS LABORATORY WORK PERFORMED LAB CHARGES OUTSIDE YOUR OFFICE
				YES NO
22A. SERVICE PROVIDER NAME		22B. PROF CD 22C. IDEN	TIFICATION NUMBER	22D. STERILIZATION ABORTION CODE 22E. STATUS CODE
23. DIAGNOSIS OR NATURE OF ILLNESS	RELATE DIAGNOSIS TO PROCEDURE IN COLUMN 24H BY RE	EFERENCE TO NUMBERS 1, 2, 3,	_	
1.				SSBILE Y X EPSDT Y N FAMILY Y X
2. 3.			23A	IA. PRIOR APPROVAL NUMBER 23B. PAYM'T SOURCE COL
24A. 24B.	24C. 24D. 24E. 24F.	24G. 24H.	24I. 24J.	
DATE OF PLA SERVICE M M D D Y Y	CE PROCEDURE MOD MOD MOD CD	MOD DIAGNOSIS C	DDE DAYS OR UNITS	CHARGES
	1 9 9 2 0 2 1	6 8 6.9		
		6 8 6.9		
0 4 0 4 0 7 1	<u> 1 9 9 2 1 2 </u>	6 8 6.9		<u> 5.0 0 . </u>
24M. FROM INPATIENT HOSPITAL VISITS MM DD	THROUGH 24N. PROC CD YY MM DD YY	240.MOD		
25. CERTIFICATION (I CERTIFY THAT THE STATEMENTS O AND ARE MADE A PART HEREOF)	N THE REVERSE SIDE APPLY TO THIS BILL	26. ACCEPT ASSIG	NMENT	27. TOTAL CHARGE 28. AMOUNT PAID 29. BALANCE DUE
James Str	ong	30. EMPLOYER IDE SOCIAL SECUR	NTIFICATION NUMBER/ ITY NUMBER	31. PHYSICIAN S OR SUPPLIER'S NAME, ADDRESS, ZIP CODE
SIGNATURE OF PHYSICIAN OR SUPPLIE 25A. PROVIDER IDENTIFICATION NUMBE	~			James Strong, D.P.M.
				312 Main Street Anytown, New York 11111-1111
25B. MEDICAID GROUP IDENTIFICATION	3 4 5 6 7 NUMBER 25C. LOCAT	TOR 25D. SA 324	A. MY FEE HAS BEEN PAID	
		EXCP CODE YI		NO TELEPHONE NUMBER () EXT.
COUNTY OF SUBMITTAL 25E. DATE			B C 1 2 :	3 4 5 DO NOT WRITE IN THIS SPACE EMEDNY - 150001
33. OTHER REFERRING ORDERING PROVI ID/LICENSE NUMBER		35. CASE MANAGER ID	<u>, -, -, , , </u>	

Figure 1B: Adjustment

MEDICAL ASSISTANCE HEALTH INSURANCE CLAIM FORM TITLE XIX PROGRAM	USED TO	ORIGINAL CLAIM REFERENCE NUMBER
PATIENT AND INSURED (SUBSCRIBER) INFORMATION	ADJUST/VOID 7 V PAID CLAIM 0 7 0 9	9 8 1 9 8 7 6 5 4 3 2 0 0
1. PATIENT'S NAME (First, middle, last)	2. DATE OF BIRTH 2A. TOTAL ANNUAL FAMILY INCOME 3. INSURED'S NAU	ME (First name, middle initial, last name)
JANE SMITH	0 5 2 0 1 9 9 0	
4. PATIENT'S ADDRESS (Street, City, State, Zip Code)	5. INSURED'S SEX 5A. PATIENT'S SEX 6. MEDICARE NUT MALE FEMALE X X 5B. PATIENT'S TELEPHONE NUMBER 6B. PRIVATE INSU () ()	MBER 6A. MEDICAID NUMBER A B 1 2 3 4 5 C JRANCE NUMBER GROUP NO. RECIPROCITY NO.
Z	7. PATIENT'S RELATIONSHIP TO INSURED 8. INSURED'S EM SELF SPOUSE CHILD OTHER	PLOYER OR OCCUPATION
9. OTHER HEALTH INSURANCE COVERAGE – Enter name of Policyholder, Plan Name and Address, and Policy or Private Insurance Number	10. WAS CONDITION RELATED TO PATIENTS X CRIME EMPLOYMENT X CRIME AUTO X OTHER LIABILITY	DDRESS (Street, City, State, Zip Code)
12.	DATE 13.	
PATIENT'S OR AUTHORIZED SIGNATURE		
PHYSICIAN OR SUPPLIER 14. DATE OF ONSET 15. FIRST CONSULTED 16. HAS PATIENT EVER HAD SAME OF CONDITION FOR CONDITION OR SIMULAR SYMPTOMS	INFORMATION (REFER TO REVERSE BEFORE CO 16A. EMERGENCY RELATED 17. DATE PATIENT MAY RELATED 18. DATES OF DIS RETURN TO WORK 10. TOTAL	SABILITY FROM TO
MM DD YY MM DD YY YES NO	YES X X NO MM DD YY	PARTIAL MM DD YY MM DD YY
19. NAME OF REFERRING PHYSICIAN OR OTHER SOURCE	19A. ADDRESS (OR SIGNATURE SHF ONLY) 19B. PROF CD	19C. IDENTIFICATION NUMBER 19D. DX CODE
20. FOR SERVICES RELATED TO ADMITTED DISCHARGED HOSPITALIZATION, GWE HOSPITALIZATION DATES	20A. NAME OF HOSPITAL	20B. SURGERY DATE 20C. TYPE OF SURGERY
21. NAME OF FACILITY WHERE SERVICES RENDERED (If other than home or office)	21A. ADDRESS OF FACILITY	MM DD YY 22. WAS LABORATORY WORK PERFORMED LAB CHARGES OUTSIDE YOUR OFFICE
		YES NO
22A. SERVICE PROVIDER NAME	22B. PROF CD 22C. IDENTIFICATION NUMBER	22D. STERILIZATION 22E. STATUS CODE 22D. STATUS CODE
23. DIAGNOSIS OR NATURE OF ILLNESS. RELATE DIAGNOSIS TO PROCEDURE IN COLUMN 24H BY	REFERENCE TO NUMBERS 1, 2, 3, ETC. OR DX CODE 22F.	22G. 22H.
1. 2.	▼ POSSIBLE DISABILITY Y	X EPSDT C/THP Y N FAMILY PLANNING Y X
3.	23A. PRIOR APPROV	
24A. 24B. 24C. 24D. 24E. 24 DATE OF PLACE PROCEDURE MOD MOD MO	F. 24G. 24H. 24J. 24J. 24J. 24J. CHARGE: DD MOD DIAGNOSIS CODE DAYS CHARGE:	s 24K. 24L.
SERVICE CD M M D D Y Y	OR UNITS	
0 3 2 3 0 7 1 1 9 9 2 0 2	6 8 6.9	15.010 . .
	6 8 6 9	18.010 1 1 1 1 1
0 4 1 4 0 7 1 1 9 9 2 1 2	6 8 6.9	5.0 0
24M. THROUGH 24N. PROC CD	240.MOD	
NPARIENT HOSPITAL VISITAL 25. CERTIFICATION DD YY MM DD YY	26. ACCEPT ASSIGNMENT	
(I CERTIFY THAT THE STATEMENTS ON THE REVERSE SIDE APPLY TO THIS BILL AND ARE MADE A PART HEREOF)	YES NO 30. EMPLOYER IDENTIFICATION NUMBER/	31. PHYSICIAN'S OR SUPPLIER'S NAME, ADDRESS, ZIP CODE
James Strong	30. EMPLOYER IDENTIFICATION NUMBER	James Strong, D.P.M.
SIGNATURE OF PHYSICIAN OR SUPPLIER 25A. PROVIDER IDENTIFICATION NUMBER		312 Main Street
		Anytown, New York 11111-1111
25B. MEDICAID GROUP IDENTIFICATION NUMBER 25C. LO		TELEPHONE NUMBER () EXT.
COUNTY OF SUBMITTAL 25E: DATE SIGNED 32: PATIENT'S ACCOUNT NUMBER 05 23 07 20 07/05 0 <t< td=""><td>A B C 1 2 3 4 5</td><td>DO NOT WRITE IN THIS SPACE EMEDNY - 150001 ((104)</td></t<>	A B C 1 2 3 4 5	DO NOT WRITE IN THIS SPACE EMEDNY - 150001 ((104)
33. OTHER REFERRING ORDERING PROVIDER 34. PROF CD IDLICENSE NUMBER 34. PROF CD	35. CASE MANAGER ID	

Adjustment to Cancel One or More Claims Originally Submitted on the Same Document/Record (TCN)

An adjustment should be submitted to cancel or void one or more individual claim lines that were originally submitted on the same document/record and share the same TCN. The following instructions must be followed:

- The adjustment must be submitted in a new claim form (copy of the original form is unacceptable).
- The adjustment must contain all claim lines submitted in the original document (all claim lines with the same TCN) **except for the claim(s) line(s) to be voided**; these claim lines must be omitted in the adjustment. All applicable fields must be completed.

The adjustment will cause the cancellation of the omitted individual claim lines from the TCN history records as well as the cancellation of the original TCN payment and the repricing of the new TCN (Adjustment) based on the adjusted information.

Example:

TCN 0709818765432100 contained three individual claim lines, which were paid on April 18, 2007. Later it was determined that one of the claims was incorrectly billed since the service was never rendered. The claim line for that service must be cancelled to reimburse Medicaid for the overpayment. An adjustment should be submitted. Refer to Figures 2A and 2B for an illustration of this example.

Figure 2A: Original Claim

CLAIM FORM TITLE XIX PROGRAM Volume A V PATIENT AND INSURED (SUBSCRIBER) INFORMATION A B A A B A A B A A B A A B A A B A A B A A B A A B A A B A A B A A B A A B A A B A S A S A S A S A S A S A S A
Image: state of the s
MALE FXMLE MALE FXMLE MALE FXMLE A B 1 2 3 4 5 C 4 MALE FXMLE MALE FXMLE MALE FXMLE A B 1 2 3 4 5 C B B 1 2 3 4 5 C B B B 1 B B 1 B B 1 B B B 1 B
Image: status
Devolution Devolution Other Autro X Other 13. 12 DATE 13. PATENT'S OR AUTHORIZED SCIMATURE MM D0 YV 14 DATE OF ORSET 15.FRST CONSULTED TO Apatient's GRAUTHORIZED SCIMATURE MM D0 YV 14 DATE OF ORSET 15.FRST CONSULTED THASPATIENT EVENTIANS SAME TA ADMERCENCY TI DATE ENTERNISTICAN ON SUPPLIER INFORMATION (REFERE TO REVERSE BEFORE COMPLETING AND SIGNING) 14 DATE OF ORSET 15.FRST CONSULTED TO RESTRUCT SCIENCING TO PHYSICIAN OR OTHER SOURCE TA ADMERCENCY TI DATE PARTIAL 19 DATE 10 O YY MM D0 YY MM D0 YY 19 NAME OF REFERENCE PHYSICIAN OR OTHER SOURCE 10A ADDRESS (OR SIGNATURE SHORN) 11 BATES OTHER SOURCE 10A ADDRESS (OR SIGNATURE SHORN) 120 CONSTRUCT NUMBER 100. DX CODE 19 NAME OF FACULTY WHERE SERVICES REALED TO INSTRUCTION OR OTHER SOURCE 10A ADDRESS OF FACULTY 220 STRUCTION NUMBER 200. TYPE OF SUBGRETY DATE 200. TYPE OF SUBGRETY DATE 21 NAME OF FACULTY WHERE SERVICES RENDERED (If other than home or office) 220A ANAME OF HOSPITAL
Devolution Devolution Other Autro X Other 13. 12 DATE 13. PATENT'S OR AUTHORIZED SCIMATURE MM D0 YV 14 DATE OF ORSET 15.FRST CONSULTED TO Apatient's GRAUTHORIZED SCIMATURE MM D0 YV 14 DATE OF ORSET 15.FRST CONSULTED THASPATIENT EVENTIANS SAME TA ADMERCENCY TI DATE ENTERNISTICAN ON SUPPLIER INFORMATION (REFERE TO REVERSE BEFORE COMPLETING AND SIGNING) 14 DATE OF ORSET 15.FRST CONSULTED TO RESTRUCT SCIENCING TO PHYSICIAN OR OTHER SOURCE TA ADMERCENCY TI DATE PARTIAL 19 DATE 10 O YY MM D0 YY MM D0 YY 19 NAME OF REFERENCE PHYSICIAN OR OTHER SOURCE 10A ADDRESS (OR SIGNATURE SHORN) 11 BATES OTHER SOURCE 10A ADDRESS (OR SIGNATURE SHORN) 120 CONSTRUCT NUMBER 100. DX CODE 19 NAME OF FACULTY WHERE SERVICES REALED TO INSTRUCTION OR OTHER SOURCE 10A ADDRESS OF FACULTY 220 STRUCTION NUMBER 200. TYPE OF SUBGRETY DATE 200. TYPE OF SUBGRETY DATE 21 NAME OF FACULTY WHERE SERVICES RENDERED (If other than home or office) 220A ANAME OF HOSPITAL
ACCORNT ACCORNT <t< td=""></t<>
PATEON'S OR AUTHORIZED SIGNATURE MM DD YY INSURED'S SIGNATURE PHYSICIAN OR SUPPLIER INFORMATION (REFER TO REVERSE BEFORE COMPLETING AND SIGNING) In A Exercise In A DECONDITION In ADRESS (OR SIGNATURE) In OUR SPATIENT EVEN HAD SAME In A Exercise Is Dates of Disability FROM TO 14 DATE OF ONSET 15, FRET CONSULTED 10, HAS PATIENT EVEN HAD SAME In A EMERGENCY 17, Date PATIENT MAY Is Dates of Disability FROM TO 19, PARIA DD YY MM DD YY MM DD YY 19, NAME OF REFERSING PHYSICIAN OR OTHER SOURCE 19A, ADDRESS (OR SIGNATURE SHF ONLY) 19B, PROF CD 19C, IDENTIFICATION NUMBER 190, DX CODE 190, DX CO
Inconcert solution Inconcert solution <th< td=""></th<>
14 DATE OF ONSET OF CONDITION 15 FIRST CONSULTED FOR CONDITION 16 ANS PATIENT EVER NO SWE OR SMILLAR SYMPTONS 16 EVER CONDITION 17 DATE SOF DISABILITY RELATED FROM TO 19 MM DD YY MK DD YY YES X NO YES X NO MM DD YY MM
OF CONDITION OR SIMILAR SYMPTOMS RELATED RETURN TO WORK TOTAL PARTIAL MMM DD YY MM DD YY VES X No MM DD YY MM DD YY <td< td=""></td<>
19. NAME OF REFERRING PHYSICIAN OR OTHER SOURCE 194. ADDRESS (OR SIGNATURE SHF ONLY) 19b. PROF CD 19c. IDENTIFICATION NUMBER 190. DX CODE 20. FOR SERVICES RELATED TO HOSHTALIZATION, GWE HOSHTALIZATION,
HOSPITALIZATION, GAVES HOSPITALIZATION DATES MM DD YY MM DD YY 21. NAME OF FACILITY WHERE SERVICES RENDERED (If other than home or office) 21A. ADDRESS OF FACILITY 22. WAS LABORATORY WORK PERFORMED OUTSIDE YOUR OFFICE YES LAB CHARGES 22A. SERVICE PROVIDER NAME 22B. PROF CD 22C. IDENTIFICATION NUMBER 22D. STERILIZATION ABORTION CODE 22E. STATUS CODE 23. DIAGNOSIS OR NATURE OF ILLNESS. RELATE DIAGNOSIS TO PROCEDURE IN COLUMN 24H BY REFERENCE TO NUMBERS 1, 2, 3, ETC. OR DX CODE 22F. 22G. 22G. 1. 2. 2. 2. .
HOSPITALIZATION, GAVES HOSPITALIZATION DATES MM DD YY MM DD YY 21. NAME OF FACILITY WHERE SERVICES RENDERED (If other than home or office) 21A. ADDRESS OF FACILITY 22. WAS LABORATORY WORK PERFORMED OUTSIDE YOUR OFFICE YES LAB CHARGES 22A. SERVICE PROVIDER NAME 22B. PROF CD 22C. IDENTIFICATION NUMBER 22D. STERILIZATION ABORTION CODE 22E. STATUS CODE 23. DIAGNOSIS OR NATURE OF ILLNESS. RELATE DIAGNOSIS TO PROCEDURE IN COLUMN 24H BY REFERENCE TO NUMBERS 1, 2, 3, ETC. OR DX CODE 22F. 22G. 22G. 1. 2. 2. 2. .
22A. SERVICE PROVIDER NAME 22B. PROF CD 22C. IDENTIFICATION NUMBER 22D. STERILIZATION ABORTION CODE 22E. STATUS CODE 23. DIAGNOSIS OR NATURE OF ILLNESS. RELATE DIAGNOSIS TO PROCEDURE IN COLUMN 24H BY REFERENCE TO NUMBERS 1, 2, 3, ETC. OR DX CODE 22F. 22G. 22G. 1. 2. 23. DIAGNOSIS OR NATURE OF ILLNESS. RELATE DIAGNOSIS TO PROCEDURE IN COLUMN 24H BY REFERENCE TO NUMBERS 1, 2, 3, ETC. OR DX CODE 22F. POSSIBLE DISABILITY Y X PSSOT Y N 2. 3. 23A. PRIOR APPROVAL NUMBER 23B. PAVIMT SOURCE CODE 11 D 1 24A. DATE OF SERVICE 24B. PLACE 24C. PROCEDURE CD 24D. MOD 24F. MOD 24G. MOD 24H. MOD 24G. MOD 24H. MOD 24G. MOD 24H. MOD 24H. MOD 24J. DAYS OR NUTS 24L. 24L.
22A. SERVICE PROVIDER NAME 22B. PROF CD 22C. IDENTIFICATION NUMBER 22D. STERILIZATION ABORTION CODE 22E. STATUS CODE 23. DIAGNOSIS OR NATURE OF ILLNESS. RELATE DIAGNOSIS TO PROCEDURE IN COLUMN 24H BY REFERENCE TO NUMBERS 1, 2, 3, ETC. OR DX CODE 22F. 22G. 22G. 1. 2. 23. PRIOR APPROVAL NUMBER 22A. PRIOR APPROVAL NUMBER 22B. PROF CD 22I. 3. 23A. PRIOR APPROVAL NUMBER 23B. PAVMT SOURCE CODE 23B. PAVMT SOURCE CODE 1 1 24A. DATE OF SERVICE 24B. PLACE 24C. PROCEDURE CD 24B. MOD 24F. MOD 24F. MOD </td
23. DIAGNOSIS OR NATURE OF ILLNESS. RELATE DIAGNOSIS TO PROCEDURE IN COLUMN 24H BY REFERENCE TO NUMBERS 1, 2, 3, ETC. OR DX CODE 22F. POSSIBLE 22G. FAMILY Y X 1. 2. 23A. PRIOR APPROVAL NUMBER 23A. PRIOR APPROVAL NUMBER 23A. PRIOR APPROVAL NUMBER 23B. PAYM'T SOURCE CODE 24A. DATE OF SERVICE 24B. 24C. PROCEDURE CD 24B. MOD 24F. MOD 24G. MOD 24G. MOD 24H. MOD 24G. MOD 24H. MOD 24G. MOD 24H. MOD
23. DIAGNOSIS OR NATURE OF ILLNESS. RELATE DIAGNOSIS TO PROCEDURE IN COLUMN 24H BY REFERENCE TO NUMBERS 1, 2, 3, ETC. OR DX CODE 1. 2. 3. 24A. DATE OF SERVICE 24B. PLACE PAGE 24C. PROCEDURE CD 24D. 24E. 24F. 24G. 24H. DIAGNOSIS CODE 24I. DAYS OR DX CODE 24I. DAYS OR DX CODE 24I. CHARGES 24K. 24I. 24I. 24I. 24I. 24I. 24I. 24I. 24I
1. 2. 3. POSSIBLE Y X EPSDT Y N FAMILY Y X 2. 3. 23A. PRIOR APPROVAL NUMBER 23B. PAYMT SOURCE CODE 11 10 11 10 24A. DATE OF SERVICE 24B. PLACE 24C. PROCEDURE CD 24F. MOD 24F. MOD 24G. MOD 24G. MOD 24H. MOD 24G. MOD 24H. MOD 24G. MOD 24H. DIAGNOSIS CODE 24I. DAYS OR NITS 24K. 24L.
2. 3. 23. PRIOR APPROVAL NUMBER 238. PAYMT SOURCE CODE 24A. DATE OF SERVICE 24B. PLACE 24C. PROCEDURE CD 24B. MOD 24F. MOD 24G. MOD 24G. MOD 24H. DIAGNOSIS CODE 24I. DAYS OR VITS 24J. CHARGES 24K. 24L.
3. 24A. DATE OF SERVICE 24B. PLACE 24C. PROCEDURE CD 24E. MOD 24F. MOD 24G. MOD 24G. MOD 24H. MOD 24G. MOD 24H. DIAGNOSIS CODE 24I. DAYS OR NITS 24L. 24L.
24A. DATE OF SERVICE 24B. 24C. 24D. 24E. 24F. 24G. 24H. DIAGNOSIS CODE DAYS OR 24J. CHARGES 24K. 24L.
JERVICE
M M D D Y Y
1 1
INPATIENT HOSPITAL VISITS MM DD YY MM DD YY
25. CCERTIFICATION 26. ACCEPT ASSIGNMENT 27. TOTAL CHARGE 28. AMOUNT PAID 29. BALANCE DUE (ICERTIFY THAT THE STATEMENTS ON THE REVERSE SIDE APPLY TO THIS BILL YES NO 20. ADV ARE MADE A PART HEREOF) 27. TOTAL CHARGE 28. AMOUNT PAID 29. BALANCE DUE 29. BAL
30. EMPLOYER IDENTIFICATION NUMBER/ SOCIAL SECURITY NUMBER 31. PHYSICIAN'S OR SUPPLIER'S NAME, ADDRESS, ZIP CODE
SIGNATURE OF PHYSICIAN OR SUPPLIER JAMES Strong, D.P.M.
312 Main Street
0 1 2 3 4 5 6 7 Anytown, New York 11111-1111
25B. MEDICAID GROUP IDENTIFICATION NUMBER 25C. LOCATOR 25D. SA 32A. MY FEE HAS BEEN PAID CODE EXCP CODE TELEPHONE NUMBER () EXT.
25B. MEDICAID GROUP IDENTIFICATION NUMBER 25C. LOCATOR CODE EXCP CODE YES NO TELEPHONE NUMBER() EXCP
25B. MEDICAID GROUP IDENTIFICATION NUMBER 25C. LOCATOR CODE EXCP CODE EXCP CODE EXC

Figure 2B: Adjustment

MEDICAL ASSISTANCE HEALT	H INSURANCE	ONLY TO BE	CODE	OR	GINAL CLAIM REFERENCE NUMBER	
CLAIM FORM TITLE	XIX PROGRAM	USED TO ADJUST/VOID	X V			
PATIENT AND INSURED (SUBSCRIBER) 1. PATIENT'S NAME (First		PAID CLAIM 2. DATE OF BIRTH	2A. TOTAL ANNUAL	7 0 9 8 3. INSURED'S NAME (First nai	1 8 7 6 5 4 3	3 2 1 0 0
			FAMILY INCOME	,		
JANE SMITH	Street, City, State, Zip Code)	0 5 2 0 1 9 9 0 5. INSURED'S SEX	5A. PATIENT'S SEX	6. MEDICARE NUMBER	6A. MEDICAID NUMBE	R
Õ		MALE FEMALE	MALE FEMALE		A B 1 2	2 3 4 5 C
OT ST		5B. PATIENT'S TELEPHONE N		6B. PRIVATE INSURANCE NU		RECIPROCITY NO.
	R, OCCUPATION OR SCHOOL	() 7. PATIENT'S RELATIONSHIP		8. INSURED'S EMPLOYER OF	OCCUDATION	
Z	R, OCCUPATION OR SCHOOL	SELF SPOUSE	CHILD OTHER	6. INSURED 3 EMPLOTER OF	OCCOPATION	
9. OTHER HEALTH INSUF of Policyholder, Plan Name Insurance Number	ANCE COVERAGE – Enter name and Address, and Policy or Private	10. WAS CONDITION RELATE	D TO	11. INSURED'S ADDRESS (St	eet, City, State, Zip Code)	
	and Address, and Policy of Private	PATIENT'S X	X CRIME VICTIM			
AREA			X OTHER			
12.		ACCIDENT	LIABILITY	13.		
			MM DD YY			
	AN OR SUPPLIER IN		ER TO REVERSE E		TING AND SIGNING)	
	S PATIENT EVER HAD SAME SIMILAR SYMPTOMS	16A. EMERGENCY RELATED	17. DATE PATIENT MAY RETURN TO WORK	18. DATES OF DISABILITY TOTAL PARTI	FROM	ТО
MM DD YY MM DD YY YES 19. NAME OF REFERRING PHYSICIAN OR OTHER SOURCE		YES X X NO	MM DD YY SHF ONLY)	19B. PROF CD 19C. IDEN	MM DD YY	Y MM DD YY 19D. DX CODE
20. FOR SERVICES RELATED TO ADMITTED HOSPITALIZATION, GIVE HOSPITALIZATION DATES		20A. NAME OF HOSPITAL				OF SURGERY
21. NAME OF FACILITY WHERE SERVICES RENDERED (If other than I	MM DD YY ome or office)	21A. ADDRESS OF FACILITY		22. W	DD YY AS LABORATORY WORK PERFORMED JTSIDE YOUR OFFICE	LAB CHARGES
					res NO	
22A. SERVICE PROVIDER NAME		22B. PROF CD 22C. IDEI	VTIFICATION NUMBER			22E. STATUS CODE
					BORTION CODE	
23. DIAGNOSIS OR NATURE OF ILLNESS. <u>RELATE DIAGNOSIS TO P</u> 1.	ROCEDURE IN COLUMN 24H BY N	REFERENCE TO NUMBERS 1, 2, 3	▼ P0:	DSSIBLE Y X	EPSDT Y N	22H. FAMILY Y X
2.				SABILITY	С/ТНР	
3.			234	A. PRIOR APPROVAL NUMBER		23B. PAYM'T SOURCE CODE
24A. 24B. 24C. 24B. CC. 24B. 24C. 24C. 24C. 24C. 24C. 24C. 24C. 24C	24D. 24E. 24F.	24G. DIAGNOSIS	24I. 24J. DAYS	CHARGES	24К.	24L.
M M D D Y Y	MOD MOD MOD	MOD DIAGNOSIS	CODE DAYS OR UNITS	GIARGES		
	n 2	6 8 6.9		5.0	0	
0 3 2 3 0 7 1 1 1 0 0	<u> </u>	6 8 6.9		8.0		
		•		•		
		•		•	•	
				•		
				<u> </u>		
24M. FROM THROUGH	24N. PROC CD	240.MOD		•		
HOSPITAL VISITS MM DD YY MM DD 25. CERTIFICATION	YY	26. ACCEPT ASS		27. TOTA	CHARGE 28. AMOUNT PAIL	0 29. BALANCE DUE
(I CERTIFY THAT THE STATEMENTS ON THE REVERSE SIDE APPL AND ARE MADE A PART HEREOF)	Y TO THIS BILL	YES		NO		
James Strong			ENTIFICATION NUMBER/ RITY NUMBER		CIAN'S OR SUPPLIER'S NAME, ADDRESS, ZI	PCODE
SIGNATURE OF PHYSICIAN OR SUPPLIER 25A. PROVIDER IDENTIFICATION NUMBER					es Strong, D.P.M.	
					Main Street	111 1111
0 1 2 3 4 5 25B. MEDICAID GROUP IDENTIFICATION NUMBER	6 7 25C. LOC/	ATOR 25D. SA 3	2A. MY FEE HAS BEEN PAID	Any	town, New York 11	
	CODI	E EXCP CODE	YES	TELEPHO	NE NUMBER ()	EXT.
	T'S ACCOUNT NUMBER	3		DO NOT	WRITE IN THIS SPACE	EMEDNY – 150001 ((1/04)
05 23 07 1 33. OTHER REFERRING ORDERING PROVIDER ID/LICENSE NUMBER ID/LICENSE NUMBER ID/LICENSE NUMBER	34. PROF CD	35. CASE MANAGER ID	A B C 1 2 3	3 4 5		
ID/LICENSE NUMBER						

Void

A void is submitted to nullify **all** individual claim lines originally submitted on the same document/record and sharing the same TCN.

When submitting a void, please follow the instructions below:

- The void must be submitted on a new claim form (copy of the original form is unacceptable).
- The void must contain all the claim lines to be cancelled and all applicable fields must be completed.

Voids cause the cancellation of the original TCN history records and payment.

Example:

TCN 0709811234567800 contained two claim lines, which were paid on April 18, 2007. Later, the provider became aware that the patient had another insurance coverage. The other insurance was billed and the provider was paid in full for all the services. Medicaid must be reimbursed by submitting a void for the two claim lines paid in the specific TCN. Refer to Figures 3A and 3B for an illustration of this example.

Figure 3A: Original Claim Form

	DICAL AIM FC		STAN		ALTH IN					NLY TO BE SED TO	COD		F		ORIGI	NAL CLAIM REF	ERENCE NUMB	ER		
_			RED (SU		SER) INFO	_	-			DJUST/VOID AID CLAIM	Α	V								
					ME (First, middle, la				2. DATE	OF BIRTH	2A. TOT FAMIL	AL ANNUAL Y INCOME		3. INSURED'S	NAME (First name,	middle initial, last na	ame)			
			F	OBER	T JOHNSC	ON			0 6 0	0 3 1 9 3 6										
			ŏ	PATIENT'S AD	DRESS (Street, City	, State, Zip	Code)		5. INSUR MALE		5A. PATIEN MALE	FEMALE	:	6. MEDICARE I	NUMBER		6A. MEDICAID NUM	1 1		
			NOT S							ENT'S TELEPHONE N	X	Х	_		NSURANCE NUMB	FP	A B 1 GROUP NO.	2 3 4	5 C	
			NOT STAPLE						ов. РАП ()	IUMBER			OD. FRIVATE II	NOUNCE NOUND	LK	GROOP NO.	REG	ritocht no.	
			Z 6	C. PATIENT'S	EMPLOYER, OCCUP	PATION OF	R SCHOOL	-		NT'S RELATIONSHIP	TO INSURED) OTHER		8. INSURED'S	EMPLOYER OR OC	CCUPATION				
			9. of In	OTHER HEAL	TH INSURANCE CO	VERAGE -	- Enter nan	ne	10. WAS	CONDITION RELATED	D TO			11. INSURED'S	ADDRESS (Street	, City, State, Zip Co	de)			
				Policyholder, P surance Numbe	lan Name and Addre er	ess, and Po	licy or Priv	ate	PA	TIENT'S X		RIME CTIM								
			AREA							AUTO X		THER								
			12	<u>!</u>					AC	CIDENT	DATE	ABILITY		13.						
			P	ATIENT'S OP	AUTHORIZED SIG	SNATUR	-				MM	DD Y	Υ	INSURED'S SIG	SNATURE					
14. DATE	OF ONSET	15.1	FIRST CONSL	PH		r suf	PPLIE		ORN		ER TO				COMPLETI	NG AND SI	GNING)	TO		
		-	FOR CONDIT		OR SIMILAR				RELA	TED	RETUR			TOTAL	PARTIAL	MM	DD	YY MM	DD	~~~
	OF REFERRI				TES		NC			RESS (OR SIGNATURE			T	19B. PROF CI	D 19C. IDENTIFI	ICATION NUMBER	DD	19D. DX		YY
	ERVICES RELA		AD	MITTED	D	ISCHARC	GED	20	da. Name	OF HOSPITAL					20B. SUR	GERY DATE	20C. TY	PE OF SURGERY	<u>I I</u>	1_1
HOSPITAL	IZATION, GIVE	S			Y MM	DD	YY								MM	DD	YY			
21. NAME	OF FACILITY	WHERE SE	RVICES REN	DERED (If oth	er than home or of	ffice)		21	IA. ADDR	RESS OF FACILITY					22. WAS OUTS	LABORATORY WO SIDE YOUR OFFICI	RK PERFORMED	LAB	HARGES	
224.050	VICE PROVID							_		05 CD 200 ID54	NTIFICATION				YES	RILIZATION	NO		STATUS CODE	
22A. SER	VICE PROVID	ER NAME							22B. PRC	JF CD 22C. IDEP		INUMBER	i	1 1 1		RTION CODE		22E. :	STATUS CODE	
23. DIAG	NOSIS OR NA	TURE OF ILL	lness. <u>Rela</u>	TE DIAGNOS	SIS TO PROCEDU	RE IN CO	LUMN 24	H BY REF	ERENCI	E TO NUMBERS 1, 2, 3	3, ETC. OR D	X CODE	22F PO	F. SSIBLE		22G. EPSDT		22H. FAMILY		
1. 2.														SABILITY	Y X	C/THP	Y N	PLANNING	Y	X
3.													23/	A. PRIOR APPR	OVAL NUMBER			23B.	PAYM'T SOUR	CODE
24A.	DATE OF		24B. PLACE	24C. PROCEDU		24D. MOD	24E. MOD	24F.	24G. MOD	24H. DIAGNOSIS (CODE	24I. DAYS OR	24J.	CHAR	CES	24K.	<u> </u>	24L.	10	
MM	SERVICE D D	ΥY	PLACE	PROCEDU	RE CD	MOD	MOD	MOD	MOD	DIAGNOSIS	CODE	OR UNITS		CHAN	020					
0 3	2 3	0 7	1⊤1	9⊥9	2 0 2	1				6 8 6.9		1	I		5.0 0		•			•
0 3	1	0.7	1 1		0 6 0					6 8 6.9					8.0 0					· · ·
0 3	2 3			110						0 0 0.3					0.0 0		_ •			<u> • </u>
										•					•		•			•
				1						·					•		• _			•
			1							 •					•		•			•
I			I				I			•			I		•		•			•
			1							•			I		•		•		1 1	•
24M. INPATIENT HOSPITAL VISITS	FROM			THROUGH	DD YY				240.MOE											
25. CERT (I CERT	IFICATION	E STATEME	NTS ON THE		DD YY	· · ·			<u> </u>	26. ACCEPT ASSI	IGNMENT	I I			27. TOTAL CH	HARGE	28. AMOUNT F	PAID	29. BALANCE	DUE
AND A	RE MADE A P	ART HEREC	DF)							YES 30. EMPLOYER ID SOCIAL SECU			રા	NO	31. PHYSICIA	N'S OR SUPPLIER	'S NAME, ADDRESS	, ZIP CODE		
SIGNATU	RE OF PHYSI	CIAN OR SU	IPPLIER	-9						SUCIAL SECU	INTERNOTION BE	_1			Jame	s Strong	g, D.P.M.			
25A. PRO	VIDER IDENT	IFICATION N	NUMBER	1		I										lain Stre				
	0	1	2 3		56	7									Anyto	own, Ne	w York 1	1111-111	1	
25B. MED	ICAID GROUP	PIDENTIFIC	ATION NUMB	ER				C. LOCAT		EXCP CODE	2A. MY FEE H	HAS BEEN F	PAID]	TELEPHONE	NUMBER ()	EXT.		
COUNTY	OF SUBMITT	AL 25E.	DATE SIGNE	32.	PATIENT'S ACCO	UNT NUM	0 //BER	0	3		YES			NO	DO NOT WR	ITE IN THIS SPACE			EMEDNY -	150001 ((1/04)
	REFERRING	03	8 28			34. PROF			35 0	ASE MANAGER ID	A B (C 1	2	3 4 5	221101 410					
ID/LICE	NSE NUMBER	2																		

Figure 3B: Void

MEDICAL ASSISTANCE HEALTH INSURANCE ONLY TO BE CODE ORIGINAL CLAIM REFERENCE NUMBER	
CLAIM FORM TITLE XIX PROGRAM USED TO ADJUST/VOID A X	
PATIENT AND INSURED (SUBSCRIBER) INFORMATION PAID CLAIM 0 7 0 9 8 1 1 2 3 4 5 6 7 8 1. PATIENT'S NAME (First, middle, last) 2. DATE OF BIRTH 2A. TOTAL ANNUAL 3. INSURED'S NAME (First, name, middle initial, last name) 3. INSURED'S NAME (First, name, middle initial, last name)	0 0
FAMILY INCOME	
ROBERT JOHNSON 0 6 0 3 1 9 3 6 4. PATIENT'S ADDRESS (Street, City, State, Zip Code) 5. INSURED'S SEX 5A. PATIENT'S SEX 6. MEDICARE NUMBER 6A. MEDICAID NUMBER	i
	5 C
SB. PATIENT'S TELEPHONE NUMBER 6B. PRIVATE INSURANCE NUMBER GROUP NO. RE	
A. PATIENT'S ADURE'SS (Street, City, State, 2p Code) S. INSURED'S SEX MALE FEMALE SE, PATIENT'S SEX MALE FEMALE SE, PATIENT'S SEX	
9. OTHER HEALTH INSURANCE COVERAGE – Enter name 10. WAS CONDITION RELATED TO 11. INSURED'S ADDRESS (Street, City, State, Zip Code)	
O of Policyholder, Plan Name and Address, and Policy or Private m Insurance Number C State C Partie C	
Auto Accident X There Liability	
12. DATE 13.	
PATIENT'S OR AUTHORIZED SIGNATURE MM DD YY INSURED'S SIGNATURE	
PHYSICIAN OR SUPPLIER INFORMATION (REFER TO REVERSE BEFORE COMPLETING AND SIGNING) 14. DATE OF ONSET 15. FIRST CONSULTED 16. HAS PATIENT EVER HAD SAME 16A. EMERGENCY 17. DATE PATIENT MAY 18. DATES OF DISABility FROM TO	
OF CONDITION FOR CONDITION OR SIMILAR SYMPTOMS RELATED RETURN TO WORK TOTAL PARTIAL	DD YY
19. NAME OF REFERRING PHYSICIAN OR OTHER SOURCE 19A. ADDRESS (OR SIGNATURE SHF ONLY) 19B. PROF CD 19C. IDENTIFICATION NUMBER 19D. DX	
20. FOR SERVICES RELATED TO ADMITTED DISCHARGED 20A. NAME OF HOSPITAL 20B. SURGERY DATE 20C. TYPE OF SURGERY	
HOSPITALIZATION, GIVE HOSPITALIZATION DATES MM DD YY MM DD YY MM DD YY	
21. NAME OF FACILITY WHERE SERVICES RENDERED (If other than home or office) 21A. ADDRESS OF FACILITY 22. WAS LABORATORY WORK PERFORMED LAB OUTSIDE YOUR OFFICE	CHARGES
YES NO	
22A. SERVICE PROVIDER NAME 22B. PROF CD 22C. IDENTIFICATION NUMBER 22D. STERILIZATION ABORTION CODE 22E	STATUS CODE
23. DIAGNOSIS OR NATURE OF ILLNESS. RELATE DIAGNOSIS TO PROCEDURE IN COLUMN 24H BY REFERENCE TO NUMBERS 1, 2, 3, ETC. OR DX CODE 22F. 22G. 22H.	
1. POSSIBLE DISABILITY Y X EPSDT Y N FAMILY PLANNING	Y X -
2. 23A. PRIOR APPROVAL NUMBER 23B	PAYM'T SOURCE CODE
3.	10 I I
24A. DATE OF 24B. 24C. 24E. 24F. 24G. 24H. DIAGNOSIS CODE 24J. CHARGES 24K. 24L. 24L.	
SERVICE PROCEDURE CD WOD WOD WOD WOD UNITS	
	•
	•
	•
	•
	•
	•
24M. FROM THROUGH 24N. PROC CD 240.MOD 1 <td< td=""><td> • </td></td<>	•
25. CERTIFICATION 26. ACCEPT ASSIGNMENT 27. TOTAL CHARGE 28. AMOUNT PAID (I CERTIFY THAT THE STATEMENTS ON THE REVERSE SIDE APPLY TO THIS BILL YES NO 28. AMOUNT PAID	29. BALANCE DUE
30. EMPLOYER IDENTIFICATION NUMBER/ SOCIAL SECURITY NUMBER 31. PHYSICIAN'S OR SUPPLIER'S NAME, ADDRESS, ZIP CODE	
SIGNATURE OF PHYSICIAN OR SUPPLIER JAMES Strong, D.P.M.	
312 Main Street	
0 1 2 3 4 5 6 7 Anytown, New York 1111-11	11
25B. MEDICAID GROUP IDENTIFICATION NUMBER 25C. LOCATOR 25D. SA 32A. MY FEE HAS BEEN PAID TELEPHONE NUMBER () EXT.	
COUNTY OF SUBMITTAL 25E. DATE SIGNED 32. PATIENT'S ACCOUNT NUMBER	EMEDNY – 150001 ((1/04)
03 28 07	ENCONT = 100001 ((1/04)
33. OTHER REFERRING ORDERING PROVIDER 34. PROF CD 35. CASE MANAGER ID IDLICENSE NUMBER	

Fields 1, 2, 5A, and 6A require information which should be obtained from the Client's (Patient's) Common Benefit Identification Card.

PATIENT'S NAME (Field 1)

Enter the patient's first name, followed by the last name.

DATE OF BIRTH (Field 2)

Enter the patient's birth date. The birth date must be in the format MMDDYYYY.

Example: Mary Brandon was born on January 2nd, 1934.

2.		DAT	EO	F BI	RTH	I	
	1	0	2	1	9	3	4

PATIENT'S SEX (Field 5A)

Place an 'X' in the appropriate box to indicate the patient's sex.

MEDICAID NUMBER (Field 6A)

Enter the patient's ID number (Client ID number). Medicaid Client ID numbers are assigned by NYS Medicaid and are composed of 8 characters in the format AANNNNA, where A = alpha character and N = numeric character.

Example:

```
6A.

MEDICAID NUMBER

A A 1 2 3 4 5 W
```

WAS CONDITION RELATED TO (Field 10)

If applicable, place an 'X' in the appropriate box to indicate that the service rendered to the patient was for a condition resulting from an accident or a crime. Select the boxes in accordance to the following:

• Patient's Employment

Use this box to indicate Worker's Compensation. Leave this box blank if condition is related to patient's employment, but not to Worker's Compensation.

• Crime Victim

Use this box to indicate that the condition treated was the result of an assault or crime.

• Auto Accident

Use this box to indicate Automobile No-Fault. Leave this box blank if condition is related to an auto accident other than no-fault or if no-fault benefits are exhausted.

• Other Liability

Use this box to indicate that the condition was an accident-related injury of different nature from those indicated above.

If the condition being treated is not related to any of these situations, leave these boxes blank.

EMERGENCY RELATED (Field 16A)

Enter an 'X' in the Yes box **only** when the condition being treated is related to an emergency (the patient requires immediate intervention as a result of severe, life threatening or potentially disabling condition); otherwise leave this field blank.

NAME OF REFERRING PHYSICIAN OR OTHER SOURCE (Field 19)

If the patient was referred for treatment or a specialty consultation by another provider, enter the referring provider's name in this field. If no referral was involved, leave this field blank.

ADDRESS [Or Signature - SHF Onlv] (Field 19A)

If services were rendered in a **Shared Health Facility** and the patient was referred for treatment or a specialty consultation by another Medicaid provider in the same Shared Health Facility, obtain the referring provider's signature in this field.

PROF CD [Profession Code - Ordering /Referring Provider] (Field 19B)

If a license number is indicated in Field 19C, the Profession Code that identifies the ordering/referring provider's profession must be entered in this field. Profession Codes are available at www.emedny.org by clicking on the link to the web page below:

eMedNY Crosswalks

IDENTIFICATION NUMBER [Ordering/Referring Provider] (Field 19C)

If the service was ordered or the patient was referred for treatment by another provider, enter the referring provider's Medicaid ID number in this field. If the referring provider is not enrolled in Medicaid, enter his/her license number. If a license number (or State Certification number) is used, it must be preceded by two zeroes (00) if it is a NY State license or by the standard Post Office abbreviation of the state of origin if it is an out-of-state license. Please refer to Appendix A – Code Sets for the Post Office state abbreviations.

If no referral was involved, leave this field blank.

Restricted Recipient

When providing services to a patient who is restricted to another podiatric provider, the podiatrist rendering services must enter the Medicaid ID number of the patient's primary podiatric provider in this field. **Do not enter the license number of the primary provider.**

DX CODE (Field 19D)

Leave this field blank.

NAME OF FACILITY WHERE SERVICES RENDERED (Field 21)

This field should be completed **only** when the Place of Service Code entered in Field 24B is 99 – Other Unlisted Facility.

ADDRESS OF FACILITY (Field 21A)

This field should be completed **only** when the Place of Service Code entered in Field 24B is 99 – Other Unlisted Facility.

Note: The address listed in this field does not have to be the facility address. It should be the address where the service was rendered.

SERVICE PROVIDER NAME (Field 22A)

Leave this field blank.

PROF CD [Profession Code - Service Provider] (Field 22B)

Leave this field blank.

IDENTIFICATION NUMBER [Service Provider] (Field 22C)

Leave this field blank.

STERILIZATION/ABORTION CODE (Field 22D)

Leave this field blank.

STATUS CODE (Field 22E)

Leave this field blank.

POSSIBLE DISABILITY (Field 22F)

Place an 'X' in the Y box for YES or an 'X' in the N box for NO to indicate whether the service was for treatment of a condition which appeared to be of a disabling nature (the inability to engage in any substantial or gainful activity by reason of any medically determinable physical or mental impairment which can be expected to result in death or has lasted or can be expected to last for a continuous period of not less than 12 months).

EPSDT C/THP (Field 22G)

Leave this field blank.

FAMILY PLANNING (Field 22H)

Leave this field blank.

PRIOR APPROVAL NUMBER (Field 23A)

Leave this field blank.

PAYMENT SOURCE CODE [Box M and Box O] (Field 23B)

This field has two components: Box M and Box O. Both boxes need to be filled as follows:

Box M

The values entered in this box define the nature of the amounts entered in fields 24J and 24K. Box M is used to indicate whether the patient is covered by Medicare and whether Medicare approved or denied payment. Enter the appropriate numeric indicator from the following list.

- No Medicare involvement Source Code Indicator = 1 This code indicates that the patient does not have Medicare coverage.
- Patient has Medicare Part B; Medicare paid for the service Source Code Indicator = 2

This code indicates that the service is covered by Medicare and that Medicare approved the service and made a payment. Medicaid is responsible for reimbursing the Medicare deductible and/or (full or partial) coinsurance.

• Patient has Medicare Part B; Medicare denied payment – Source Code Indicator = 3

This code indicates that Medicare denied payment or did not cover the service billed.

Box O

Box O is used to indicate whether the patient has insurance coverage other than Medicare or Medicaid, or whether the patient is responsible for a pre-determined amount of his/her medical expenses. The values entered in this box define the nature of the amount entered in field 24L. Enter the appropriate indicator from the following list.

- No Other Insurance involvement Source Code Indicator = 1 This code indicates that the patient does not have other insurance coverage.
- Patient has Other Insurance coverage Source Code Indicator = 2 This code indicates that the patient has other insurance regardless of the fact that the insurance carrier(s) paid or denied payment or that the service was covered or not by the other insurance. When the value 2 is entered in Box O, the twocharacter code that identifies the other insurance carrier must be entered in the space following Box O. If more than one insurance carrier is involved, enter the code of the insurance carrier who paid the largest amount. For the appropriate Other Insurance codes, refer to Information for All Providers, Third Party Information on the web page for this manual.
- Patient Participation Source Code Indicator = 3 This code indicates that the patient has incurred a pre-determined amount of medical expenses, which qualify him/her to become eligible for Medicaid.

The following chart provides a full illustration of how to complete field 23B and the relationship between this field and fields 24J, 24K and 24L.

23B. PAYM'T SOURCE CO		
M / O / /		
	BOX M	BOX O
23B. PAYM'T SOURCE CO	Code 1 – No Medicare involvement . Field 24J should contain the amount charged and field 24K must be left blank.	Code 1 – No Other Insurance involvement. Field 24L must be left blank.
23B. PAYM'T SOURCE CO	Code 1 – No Medicare involvement . Field 24J should contain the amount charged and field 24K must be left blank.	Code 2 – Other Insurance involved . Field 24L should contain the amount paid by the other insurance or \$0.00 if the other insurance did not cover the service or denied payment. ** You
		must indicate the two-digit insurance code.
23B. PAYM'T SOURCE CO	Code 1 – No Medicare involvement . Field 24J should contain the amount charged and field 24K must be left blank.	Code 3 – Indicates patient's participation. Field 24L should contain the patient's participation amount. If Other Insurance is also involved, enter the total payments in 24L and ** enter the two-digit insurance code.
23B. PAYM'T SOURCE CO 2 / b / /	Code 2 – Medicare Approved Service . Field 24J should contain the Medicare Approved amount and field 24K should contain the Medicare payment amount.	Code 1 – No Other Insurance involvement. Field 24L must be left blank.
23B. PAYM'T SOURCE CO	Code 2 – Medicare Approved Service . Field 24J should contain the Medicare Approved amount and field 24K should contain the Medicare payment amount.	Code 2 – Other Insurance involved . Field 24L should contain the amount paid by the other insurance or \$0.00 if the other insurance did not cover the service or denied payment. ** You must indicate the two-digit insurance code.
23B. PAYM'T SOURCE CO	Code 2 – Medicare Approved Service . Field 24J should contain the Medicare Approved amount and field 24K should contain the Medicare payment amount.	Code 3 – Indicates patient's participation. Field 24L should contain the patient's participation amount. If Other Insurance is also involved, enter the total payments in 24L and ** enter the two-digit insurance code.
23B. PAYM'T SOURCE CO	Code 3 – Medicare denied payment or did not cover the service. Field 24J should contain the amount charged and field 24K should contain \$0.00.	Code 1 – No Other Insurance involvement. Field 24L must be left blank.
23B. PAYM'T SOURCE CO	Code 3 – Medicare denied payment or did not cover the service. Field 24J should contain the amount charged and field 24K should contain \$0.00.	Code 2 – Other Insurance involved . Field 24L should contain the amount paid by the other insurance or \$0.00 if the other insurance did not cover the service or denied payment. ** You must indicate the two-digit insurance code.
23B. PAYM'T SOURCE CO	Code 3 – Medicare denied payment or did not cover the service. Field 24J should contain the amount charged and field 24K should contain \$0.00.	Code 3 – Indicates patient's participation. Field 24L should contain the patient's participation amount. If Other Insurance is also involved, enter the total payments in 24L and ** enter the two-digit insurance code.

Encounter Section: Fields 24A through 24O

The claim form can accommodate up to seven encounters with a single patient, plus a block of encounters in a hospital setting, if all the information in the Header Section of the claim (Fields 1–23B) applies to all the encounters.

DATE OF SERVICE (Field 24A)

Enter the date on which the service was rendered in the format MM/DD/YY.

Example: April 1, 2007 = 04/01/07

Note: A service date must be entered for each procedure code listed.

PLACE [of Service] (Field 24B)

This two-digit code indicates the type of location where the service was rendered. Please note that place of service code is different from locator code. Select the appropriate codes from Appendix A-Code Sets.

Note: If code 99 (Other Unlisted Facility) is entered in this field for any claim line, the exact address where the procedure was performed must be entered in fields 21 and 21A.

PROCEDURE CODE (Field 24C)

This code identifies the type of service that was rendered to the patient. Enter the appropriate five-character procedure code in this field.

Note: Procedure codes, definitions, prior approval requirements (if applicable), fees, etc. are available at www.emedny.org by clicking on the link below under Procedure Codes and Fee Schedule:

Podiatry Manual

MOD [Modifier] (Fields 24D. 24E. 24F and 24G)

Under certain circumstances, the procedure code must be expanded by a twodigit modifier to further explain or define the nature of the procedure. If the Procedure Code requires the addition of modifiers, enter one or more (up to four) modifiers in these fields.

Special Instructions for Claiming Medicare Deductible:

When billing for the Medicare **deductible**, modifier "**U2**" must be used in conjunction with the Procedure Code for which the deductible is applicable. **Do not enter** the "**U2**" modifier if billing for Medicare coinsurance.

Note: Modifier values and their definitions can be found on the web page for this manual under Procedure Codes and Fee Schedule.


DIAGNOSIS CODE (Field 24H)

Using the International Classification of Diseases, Ninth Edition, Clinical Modification (ICD-9-CM) coding system, enter the appropriate code which describes the main condition or symptom of the patient. The ICD-9-CM code must be entered exactly as it is listed in the manual in the correct spaces of this field and in relation to the decimal point.

Note: A three-digit Diagnosis Code (no entry following the decimal point) will only be accepted when the Diagnosis Code has no subcategories. Diagnosis Codes with subcategories MUST be entered with the subcategories indicated after the decimal point.

The following is an example of an ICD-9-CM Diagnosis Code properly entered in Field 24H:

Example:



DAYS OR UNITS (Field 24I)

If a procedure was performed more than one time on the same date of service, enter the number of times in this field. If the procedure was performed only one time, this field may be left blank.

The entries in Fields 24J, 24K, and 24L are determined by the entries in Field 23B, Payment Source Code.

CHARGES (Field 24J)

This field must contain **either** the Amount Charged **or** the Medicare Approved Amount.

Amount Charged

When Box M in field 23B has an entry value of **1** or **3**, enter the amount charged in this field. The Amount Charged may not exceed the provider's customary charge for the procedure.

Medicare Approved Amount

When Box M in field 23B has an entry value of **2**, enter the Medicare Approved Amount in field 24J. The Medicare Approved amount is determined as follows:

- If billing for the Medicare **deductible**, the Medicare Approved amount should equal the Deductible amount claimed, which must not exceed the established amount for the year in which the service was rendered.
- If billing for the Medicare **coinsurance**, the Medicare Approved amount should equal the sum of: the amount paid by Medicare plus the Medicare co-insurance amount plus the Medicare deductible amount, if any.

Notes:

- Field 24J must never be left blank or contain zero. If the Medicare Approved amount from the EOMB equals zero, then Medicaid should not be billed.
- It is the responsibility of the provider to determine whether Medicare covers the service being billed for. If the service is covered or if the provider does not know if the service is covered, the provider must first submit a claim to Medicare, as Medicaid is always the payer of last resort.

UNLABELED (Field 24K)

This field is used to indicate the Medicare Paid Amount and must be completed if Box M in field 23B has an entry value of **2** or **3**.

The value in Box M is 2

- When billing for the Medicare **deductible**, enter 0.00 in this field.
- When billing for the Medicare **coinsurance**, enter the Medicare Paid amount as the sum of the actual Medicare paid amount and the Medicare deductible, if any.

The value in Box M is 3

• When Box M in field 23B contains the value 3, enter 0.00 in this field to indicate that Medicare denied payment or did not cover the service.

If none of the above situations are applicable, leave this field blank.

UNLABELED (Field 24L)

This field must be completed when Box O in field 23B has an entry value of 2 or 3.

- When Box O has an entry value of **2**, enter the Other Insurance payment in this field. If more than one insurance carrier contributes to payment of the claim, add the payment amounts and enter the total amount paid by all other insurance payers in this field.
- When Box O has an entry value of **3**, enter the Patient Participation amount. If the patient is covered by other insurance and the insurance carrier(s) paid for the service, add the Other Insurance payment to the Patient Participation amount and enter the sum in this field.

If none of the above situations are applicable, leave this field blank.

Note: It is the responsibility of the provider to determine whether the patient's Other Insurance carrier covers the service being billed for, as Medicaid is always the payer of last resort.

If the other insurance carrier denied payment enter 0.00 in field 24L. Proof of denial of payment must be maintained in the patient's billing record. Zeroes must also be entered in this field if any of the following situations apply:

- Prior to billing the insurance company, the provider knows that the service will not be covered because:
 - ► The provider has had a previous denial for payment for the service from the particular insurance policy. However, the provider should be aware that the service should be billed if the insurance policy changes. Proof of denials must be maintained in the patient's billing record. Prior claims denied due to deductibles not being met are not to be counted as denials for subsequent billings.
 - In very limited situations the Local Department of Social Services (LDSS) has advised the provider to zero-fill other insurance payment for same type of service. This communication should be documented in the patient's billing record.
- The provider bills the insurance company and receives a rejection because:
 - ► The service is not covered; or
 - ► The deductible has not been met.

- The provider cannot directly bill the insurance carrier and the policyholder is either unavailable to, or uncooperative in submitting claims to the insurance company. In these cases the LDSS must be notified prior to zero-filling. LDSS has subrogation rights enabling them to complete claim forms on behalf of uncooperative policyholders who do not pay the provider for the services. The LDSS office can direct the insurance company to pay the provider directly for the service whether or not the provider participates with the insurance plan. The provider should contact the third party worker in the local social services office whenever he/she encounters policyholders who are uncooperative in paying for covered services received by their dependents who are on Medicaid. In other cases the provider will be instructed to zero-fill the Other Insurance Payment in the Medicaid claim and the LDSS will retroactively pursue the third party resource.
- The patient or an absent parent collects the insurance benefits and fails to submit payment to the provider. The LDSS must be notified so that sanctions and/or legal action can be brought against the patient or absent parent.
- The provider is instructed to zero-fill by the LDSS for circumstances not listed above.

Fields 24M through 24O (INPATIENT HOSPITAL VISITS) may be used for blockbilling CONSECUTIVE visits within the SAME MONTH/YEAR made to a patient in a hospital inpatient status.

INPATIENT HOSPITAL VISITS [From/Through Dates] (Field 24M)

In the FROM box, enter the date of the first hospital visit in the format MM/DD/YY. In the THROUGH box, enter the date of the last hospital visit in the format MM/DD/YY.

PROC CD [Procedure Code] (Field 24N)

If dates were entered in 24M, enter the appropriate five-character procedure code for the visit. Block billing may be used with the following procedure codes:

- 99221 99223
- 99231 99233

MOD [Modifier] (Field 240)

Leave this field blank.

Note: The last row of Fields 24H, 24J, 24K, and 24L must be used to enter the appropriate information to complete the block billing of Inpatient Hospital Visits. For fields 24J, 24K and 24L the entries must reflect the dollar amounts for the total number of visits entered in field 24M.

Trailer Section: Fields 25 Through 34

The information entered in the Trailer Section of the claim form (fields 25 through 34) must apply to all claim lines entered in the Encounter Section of the form.

CERTIFICATION [Signature of Physician or Supplier] (Field 25)

The billing provider must sign the claim form. Rubber stamp signatures are not acceptable. Please note that the certification statement is on the back of the form.

PROVIDER IDENTIFICATION NUMBER (Field 25A)

Enter the Medicaid Provider ID number which is the eight-digit identification number assigned to providers at the time of enrollment in the Medicaid Program.

Note: The planned National Provider Identifier (NPI) implementation date is September 1, 2008. Until NYS Medicaid accepts and processes claims using the National Provider ID/NPI, providers must continue to report their assigned NYS Medicaid Provider ID number. Providers can check www.emedny.org for up-todate information as the implementation date approaches.

MEDICAID GROUP IDENTIFICATION NUMBER (Field 25B)

The Medicaid Group ID number is the eight-digit identification number assigned to the Group at the time of enrollment in the Medicaid Program.

For a **Group Practice**, enter the Group ID number in this field. A claim should be submitted under the Group ID **only** if payment for the service(s) being claimed is to be made to the group. In such case, the Medicaid Provider ID number of the group member that rendered the service must be entered in field 25A.

For a **Shared Health Facility**, enter in this field the 8-digit identification number which was assigned to the facility by the New York State Department of Health at the time of enrollment in the Medicaid Program.

If the provider or the service(s) rendered is not associated with a Group Practice or a Shared Health Facility, leave this field blank.

Note: The planned National Provider Identifier (NPI) implementation date is September 1, 2008. Until NYS Medicaid accepts and processes claims using the National Provider ID/NPI, providers must continue to report their assigned NYS Medicaid Provider ID number. Providers can check www.emedny.org for up-todate information as the implementation date approaches.

LOCATOR CODE (Field 25C)

Locator codes are assigned to the provider for each service address registered at the time of enrollment in the Medicaid Program or at anytime, afterwards, that a new location is added.

Locator codes 001 and 002 are for administrative use only and are not to be entered in this field. If the provider renders services at one location only, enter locator code 003. If the provider renders service to Medicaid patients at more than one location, the entry may be 003 or a higher locator code. Enter the locator code that corresponds to the address where the service was performed.

Notes:

- Until NPI implementation by NYS Medicaid, the Locator Code field must be completed on both 837P electronic transactions and on paper claim submissions. After NPI implementation, the Locator Code field is only required for paper claim submissions.
- The provider is reminded of the obligation to notify Medicaid of all service locations as well as changes to any of them. For information on where to direct locator code updates, please refer to Information for All Providers, Inquiry section on the web page for this manual.

SA EXCP CODE [Service Authorization Exception Code] (Field 25D)

Leave this field blank.

COUNTY OF SUBMITTAL (Unnumbered Field)

Enter the name of the county wherein the claim form is signed. The County may be left blank **only** when the provider's address, is within the county wherein the claim form is signed.

DATE SIGNED (Field 25E)

Enter the date on which the Podiatrist signed the claim form. The date should be in the format MM/DD/YY.

Note: In accordance with New York State regulations, claims must be submitted within 90 days of the Date of Service unless acceptable circumstances for the delay can be documented. For more information about billing claims over 90 days or two years from the Date of Service, refer to Information for All Providers, General Billing section, which can be found on the web page for this manual.

PHYSICIAN'S OR SUPPLIER'S NAME, ADDRESS, ZIP CODE (Field 31)

Enter the provider's name and address, using the following rules for submitting the ZIP code.

- **Paper claim submissions:** Enter the 5 digit ZIP code or the ZIP plus four.
- Electronic claim submissions: Enter the 9 digit ZIP code.

Note: It is the responsibility of the provider to notify Medicaid of any change of address or other pertinent information within 15 days of the change. For information on where to direct address change requests, please refer to Information for All Providers, Inquiry section, which can be found on the web page for this manual.

PATIENT'S ACCOUNT NUMBER (Field 32)

For record-keeping purposes, the provider may choose to identify a patient by using an office account number. This field can accommodate up to 20 alphanumeric characters. If an office account number is indicated on the claim form, it will be returned on the Remittance Advice. Using an Office Account Number can be helpful for locating accounts when there is a question on patient identification.

OTHER REFERRING/ORDERING PROVIDER ID/LICENSE NUMBER (Field 33)

Leave this field blank.

PROF CD [Profession Code - Other Referring/Ordering Provider] (Field 34)

Leave this field blank.

Section III – Remittance Advice

The purpose of this section is to familiarize the provider with the design and contents of the Remittance Advice.

eMedNY produces remittance advices on a weekly (processing cycle) basis. Weekly remittance advices contain the following information:

- A listing of all **claims** (identified by several pieces of information as submitted on the claim) that have entered the computerized processing system during the corresponding cycle
- The status of each claim (deny/paid/pend) after processing
- The eMedNY edits (errors) failed by pending or denied claims
- **Subtotals** (by category, status, and member ID) and **grand totals** of claims and dollar amounts
- Other financial information such as recoupments, negative balances, etc.

The remittance advice, in addition to showing a record of claim transactions, can assist providers in identifying and correcting billing errors and plays an important role in the communication between the provider and the eMedNY Contractor for resolving billing or processing issues.

Remittance advices are available in electronic and paper formats.

Electronic Remittance Advice

The electronic HIPAA 835 transaction (Remittance Advice) is available via the eMedNY eXchange or FTP. To request the electronic remittance advice (835) providers **must** complete the Electronic Remittance Request Form, which is available at www.emedny.org by clicking on the link to the web page below:

Provider Enrollment Forms

For additional information, providers may also call the eMedNY Call Center at 800-343-9000.

The NYS Medicaid Companion Guides for the 835 transaction are available at www.emedny.org by clicking on the link to the web page below:

eMedNY Companion Guides and Sample Files

Providers who submit claims under multiple ETINs receive a separate 835 for each ETIN and a separate check for each 835. Also, any 835 transaction can contain a maximum of ten thousand (10,000) claim lines; any overflow will generate a separate 835 and a separate check.

Providers with multiple ETINs who choose to receive the 835 electronic remittance advice may elect to receive the status of paper claim submissions and state-submitted adjustments/voids in the 835 format. The request must be submitted using the Electronic Remittance Request Form located at <u>www.emedny.org</u>. If this option is chosen, no paper remittance will be produced and the status of claims will appear on the electronic 835 remittance advice for the ETIN indicated on the request form. Retro-adjustment information is also sent in the 835 transaction format. Pending claims do not appear in the 835 transaction; they are listed in the Supplemental file, which will be sent along with the 835 transactions for any processing cycle that produce pends.

Note: Providers with only one ETIN, who elect to receive an electronic remittance, will have the status of any claims submitted via paper forms and state-submitted adjustments/voids reported on that electronic remittance.

Paper Remittance Advice

Remittance advices are also available on paper. Providers who bill electronically but do not specifically request to receive the 835 transaction are sent paper remittance advices.

Remittance Sorts

The default sort for the paper remittance advice is: Claim Status (denied, paid, pending) – Patient ID – TCN

Providers can request other sort patterns that may better suit their accounting systems. The additional sorts available are as follows:

- TCN Claim Status Patient ID Date of Service
- Patient ID Claim Status TCN
- Date of Service Claim Status Patient ID

To request a sort pattern other than the default, providers **must** complete the Paper Remittance Sort Request form which is available at www.emedny.org by clicking on the link to the web page below:

Provider Enrollment Forms

For additional information, providers may also call the eMedNY Call Center at 800-343-9000.

Remittance Advice Format

The remittance advice is composed of five sections as described below.

- Section One may be one of the following:
 - Medicaid Check
 - ► Notice of Electronic Funds Transfer (EFT)
 - Summout (no claims paid)
- Section Two: Provider Notification (special messages)
- Section Three: Claim Detail
- Section Four:
 - ► Financial Transactions (recoupments)
 - ► Accounts Receivable (cumulative financial information)
- Section Five: Edit (Error) Description

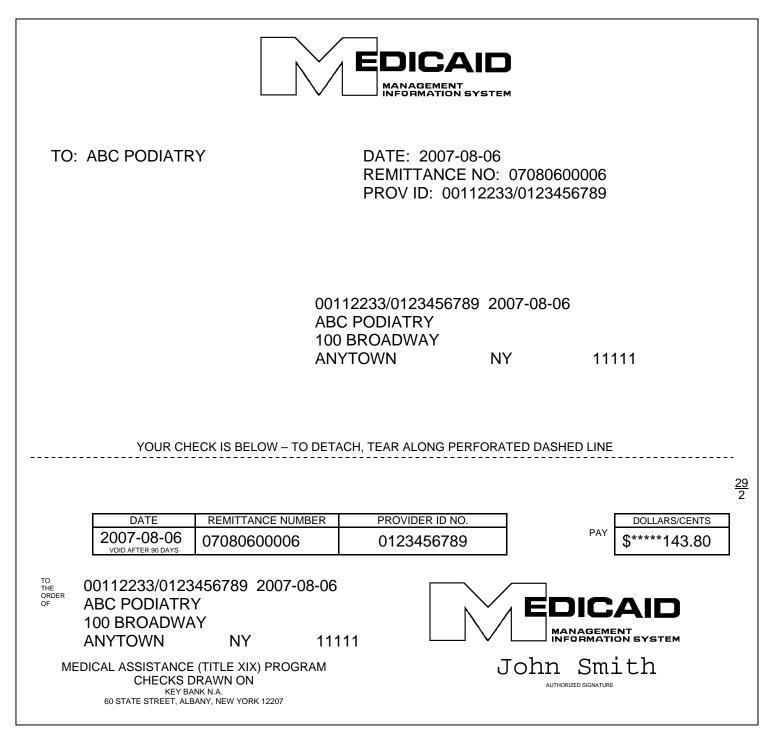
Explanation of Remittance Advice Sections

The next pages present a sample of each section of the remittance advice for Podiatrists followed by an explanation of the elements contained in the section.

The information displayed in the remittance advice samples is for illustration purposes only. The following information applies to a remittance advice with the default sort pattern.

Section One – Medicaid Check

For providers who have selected to be paid by check, a Medicaid check is issued when the provider has claims approved for the cycle and the approved amount is greater than the recoupments, if any, scheduled for the cycle. This section contains the check stub and the actual Medicaid check (payment).



Check Stub Information

UPPER LEFT CORNER

Provider's name (as recorded in the Medicaid files)

UPPER RIGHT CORNER

Date on which the remittance advice was issued Remittance number *PROV ID: This field will contain the Medicaid Provider ID and the NPI (if applicable)

CENTER

*Medicaid Provider ID/NPI/Date Provider's name/Address

Medicaid Check

LEFT SIDE

Table

Date on which the check was issued Remittance number *Provider ID No.: This field will contain the NPI **or** the Medicaid Provider ID (if applicable) *Medicaid Provider ID/NPI/Date Provider's name/Address

RIGHT SIDE

Dollar amount. This amount must equal the Net Total Paid Amount under the Grand Total subsection plus the total sum of the Financial Transaction section.

* Note: NPI has been included on all examples and is pending NPI implementation by NYS Medicaid.

Section One – EFT Notification

For providers who have selected electronic funds transfer (or direct deposit), an EFT transaction is processed when the provider has claims approved during the cycle and the approved amount is greater than the recoupments, if any, scheduled for the cycle. This section indicates the amount of the EFT.

TO: ABC PODIATRY			DATE: 2007-08-06 REMITTANCE NO: 07080600006 PROV ID: 00112233/0123456789
	00112233/0123456789 2007-08-06 ABC PODIATRY 100 BROADWAY ANYTOWN NY 11	111	
PAYMENT IN	ABC PODIATRY	\$143.80 FED VIA AN ELECTR	ONIC FUNDS TRANSFER.

Information on the EFT Notification Page

UPPER LEFT CORNER

Provider's name (as recorded in the Medicaid files)

UPPER RIGHT CORNER

Date on which the remittance advice was issued Remittance number *PROV ID: This field will contain the Medicaid Provider ID and the NPI (if applicable)

CENTER

*Medicaid Provider ID/NPI/Date Provider's name/Address

Provider's Name – Amount transferred to the provider's account. This amount must equal the Net Total Paid Amount under the Grand Total subsection plus the total sum of the Financial Transaction section.

Section One – Summout (No Payment)

A summout is produced when the provider has no positive total payment for the cycle and, therefore, there is no disbursement of moneys.

TO: ABC PODIATRY	DATE: 08/06/2007 REMITTANCE NO: 07080600006 PROV ID: 00112233/0123456789
	NO PAYMENT WILL BE RECEIVED THIS CYCLE. SEE REMITTANCE FOR DETAILS.
	ABC PODIATRY 100 BROADWAY ANYTOWN NY 11111

Information on the Summout Page

UPPER LEFT CORNER

Provider Name (as recorded in Medicaid files)

UPPER RIGHT CORNER

Date on which the remittance advice was issued Remittance number *PROV ID: This field will contain the Medicaid Provider ID and the NPI (if applicable)

CENTER

Notification that no payment was made for the cycle (no claims were approved) Provider name and address

Section Two – Provider Notification

This section is used to communicate important messages to providers.

	ANCE (TITLE XIX) PROGRAM ANCE STATEMENT ETIN: PROVIDER NOTIFICATION PROV ID: 00112233/0123456789 REMITTANCE NO 07080600006
	REMITTANCE NO 07080600006
REMITTANCE ADVICE MESSAGE TEXT	
*** ELECTRONIC FUNDS TRANSFER (EFT) F	FOR PROVIDER PAYMENTS IS NOW AVAILABLE ***
PROVIDERS WHO ENROLL IN EFT WILL HAINTO THEIR CHECKING OR SAVINGS ACCO	VE THEIR MEDICAID PAYMENTS DIRECTLY DEPOSITED DUNT.
PROCEDURES, THE TRANSFERRED FUNDS	ED ON WEDNESDAYS AND DUE TO NORMAL BANKING S MAY NOT BECOME AVAILABLE IN THE PROVIDER'S AFTER TRANSFER. PLEASE CONTACT YOUR BANKING TY OF FUNDS.
PLEASE NOTE THAT EFT DOES NOT WAIVE	E THE TWO-WEEK LAG FOR MEDICAID DISBURSEMENTS.
FOUND AT WWW.EMEDNY.ORG. CLICK ON	MPLETE AN EFT ENROLLMENT FORM THAT CAN BE I PROVIDER ENROLLMENT FORMS WHICH CAN BE FOUND LED INSTRUCTIONS WILL ALSO BE FOUND THERE.
TO EIGHT WEEKS FOR PROCESSING. DUR YOUR BANK STATEMENTS AND LOOK FOR	ORM TO CSC, PLEASE ALLOW A MINIMUM TIME OF SIX RING THIS PERIOD OF TIME YOU SHOULD REVIEW AN EFT TRANSACTION IN THE AMOUNT OF \$0.01 WHICH CSC AL EFT TRANSACTION WILL TAKE PLACE APPROXIMATELY
IF YOU HAVE ANY QUESTIONS ABOUT THE AT 1-800-343-9000.	EFT PROCESS, PLEASE CALL THE EMEDNY CALL CENTER

Information on the Provider Notification Page

UPPER LEFT CORNER

Provider's name and address

UPPER RIGHT CORNER

Remittance page number Date on which the remittance advice was issued Cycle number

ETIN (not applicable) Name of section: **PROVIDER NOTIFICATION** *PROV ID: This field will contain the Medicaid Provider ID and the NPI (if applicable) Remittance number

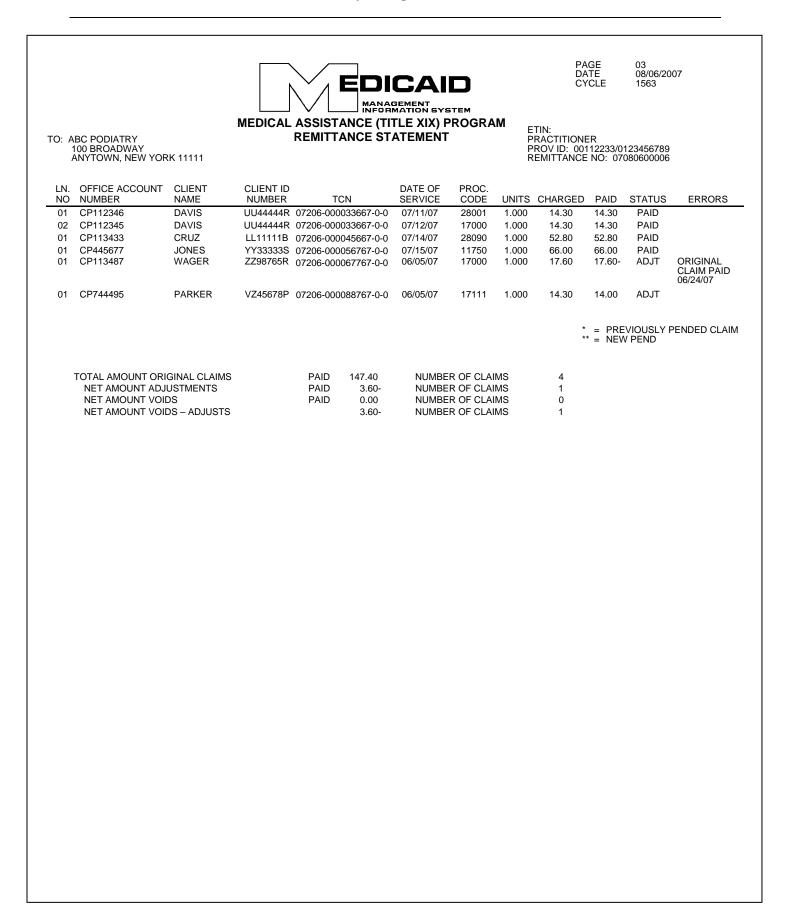
<u>CENTER</u>

Message text

Section Three – Claim Detail

This section provides a listing of all new claims that were processed during the specific cycle plus claims that were previously pended and denied during the specific cycle. This section may also contain pending claims from previous cycles that remain in a pend status.

						TEM		PA DA CY		02 08/06/20 1563	07
	.BC PODIATRY 100 BROADWAY ANYTOWN, NEW YOF			ASSISTANCE (TI REMITTANCE ST			E P P	TIN: RACTITIONE ROV ID: 001 EMITTANCE	12233/0		
	OFFICE ACCOUNT NUMBER CP343444	CLIENT NAME DAVIS	CLIENT ID NUMBER UU44444R	TCN 07206-00000227-0-0	DATE OF SERVICE 07/11/07	PROC. CODE 11750	UNITS 1.000	CHARGED 52.80	PAID 0.00	STATUS DENY	ERRORS 00162 00244
01 01 01	CP443544 CP766578 CP999890	BROWN MALONE SMITH	PP88888M SS99999L	07206-000011334-0-0 07206-000013556-0-0 07206-000032456-0-0	07/11/07 07/19/07 07/20/07	11721 20612 28100	1.000 1.000 1.000	17.60 14.30 77.50	0.00 0.00 0.00	DENY DENY DENY	00244 00162 00131
								*	= PRE = NEV	EVIOUSLY F V PEND	PENDED CLAIN
	TOTAL AMOUNT ORI NET AMOUNT ADJ NET AMOUNT VOII NET AMOUNT VOII	USTMENTS DS		DENIED 162.20 DENIED 0.00 DENIED 0.00 0.00	NUMBE NUMBE	R OF CLAI R OF CLAI R OF CLAI R OF CLAI	MS MS	4 0 0 0			



						TEM		PA DA CY		04 08/06/20 1563	07
1	BC PODIATRY 00 BROADWAY NYTOWN, NEW YOR			ASSISTANCE (TI REMITTANCE ST		ROGRA	P	TIN: RACTITIONE ROV ID: 001 EMITTANCE	12233/0		
N. IO	OFFICE ACCOUNT NUMBER	CLIENT NAME	CLIENT ID NUMBER	TCN	DATE OF SERVICE	PROC. CODE	UNITS	CHARGED	PAID	STATUS	ERRORS
)1	CP8765432	CRUZ		07206-000033467-0-0	07/13/07	28100	1.000	69.30	0.00	**PEND	00162
)2	CP4555557	CRUZ		07206-000033468-0-0	07/14/07	11750	1.000	71.04	0.00	**PEND	00162
D1 D1	CP8876543 CP0009765	TAYLOR ESPOSITO		07206-000035665-0-0 07206-000033660-0-0	07/14/07 07/12/07	12001 20612	1.000 1.000	14.30 14.30	0.00 0.00	**PEND **PEND	00142 00131
	TOTAL AMOUNT ORIG NET AMOUNT ADJU NET AMOUNT VOIE NET AMOUNT VOIE REMITTANCE TOTALS VOIDS – ADJUSTS TOTAL PENDS TOTAL PAID TOTAL DENIED	JSTMENTS DS DS – ADJUSTS	IER	PEND 168.94 PEND 0.00 PEND 0.00 0.00 3.60- 168.94 147.40 162.20	NUMBE NUMBE NUMBE NUMBE NUMBE NUMBE	R OF CLAII R OF CLAII	MS MS MS MS MS MS	4 0 0 0 1 4 4 4			
	NET TOTAL PAID			143.80		R OF CLAI		5			
Ν	/EMBER ID: 001122 VOIDS – ADJUSTS TOTAL PENDS TOTAL PAID TOTAL DENIED NET TOTAL PAID	33		3.60- 168.94 147.40 162.20 143.80	NUMBE NUMBE NUMBE	R OF CLAII R OF CLAII R OF CLAII R OF CLAII R OF CLAII	WS WS WS	1 4 4 5			

		AGEMENT ITLE XIX) PROGRAM	PAGE: 05 DATE: 08/06/07 CYCLE: 1563	
O: ABC PODIATRY 100 BROADWAY ANYTOWN, NEW YORK 11111	REMITTANCE (I	TATEMENT	ETIN: PRACTITIONER GRAND TOTALS PROV ID: 00112233/0123456789 REMITTANCE NO: 07080600006	
REMITTANCE TOTALS – GRAND TOTALS VOIDS – ADJUSTS TOTAL PENDS TOTAL PAID TOTAL DENY NET TOTAL PAID	3.60- 168.94 147.40 162.20 143.80	NUMBER OF CLAIMS NUMBER OF CLAIMS NUMBER OF CLAIMS NUMBER OF CLAIMS NUMBER OF CLAIMS	1 4 4 5	

General Information on the Claim Detail Pages

UPPER LEFT CORNER

Provider's name and address

UPPER RIGHT CORNER

Remittance page number Date on which the remittance advice was issued Cycle number. The cycle number should be used when calling the eMedNY Call Center with questions about specific processed claims or payments.

ETIN (not applicable) Provider Service Classification: **PRACTITIONER** *PROV ID: This field will contain the Medicaid Provider ID and the NPI (if applicable) Remittance number

Explanation of the Claim Detail Columns

LN. NO. (LINE NUMBER)

This column indicates the line number of each claim as it appears on the claim form.

OFFICE ACCOUNT NUMBER

If a Patient/Office Account Number was entered in the claim form, that number (up to 20 characters) will appear under this column.

CLIENT NAME

This column indicates the last name of the patient. If an invalid Medicaid Client ID was entered in the claim form, the ID will be listed as it was submitted but no name will appear under this column.

CLIENT ID NUMBER

The patient's Medicaid ID number appears under this column.

<u>TCN</u>

The TCN is a unique identifier assigned to each document (claim form) that is processed. If multiple claim lines are submitted on the same claim form, all the lines are assigned the same TCN.

DATE OF SERVICE

This column lists the service date as entered in the claim form.

PROCEDURE CODE

The five-digit procedure code that was entered in the claim form appears under this column.

<u>UNITS</u>

The total number of units of service for the specific claim appears under this column. The units are indicated with three (3) decimal positions. Since Podiatrists must only report whole units of service, the decimal positions will always be 000. For example: 3 units will be indicated as 3.000.

CHARGED

This column lists either the amount the provider charged for the claim or the Medicare Approved amount if applicable.

PAID

If the claim is approved, the amount paid appears under this column. If the claim has a pend or deny status, the amount paid will be zero (0.00).

STATUS

This column indicates the status (DENY, PAID/ADJT/VOID, PEND) of the claim line.

Denied Claims

Claims for which payment is denied will be identified by the **DENY** status. A claim may be denied for the following general reasons:

- The service rendered is not covered by the New York State Medicaid Program.
- The claim is a duplicate of a prior paid claim.
- The required Prior Approval has not been obtained.
- Information entered in the claim form is invalid or logically inconsistent.

Approved Claims

Approved claims will be identified by the statuses PAID, ADJT (adjustment), or VOID.

Paid Claims

The status PAID refers to **original** claims that have been approved.

Adjustments

The status ADJT refers to a claim submitted in replacement of a paid claim with the purpose of changing one or more fields. An adjustment has two components: the credit transaction (previously paid claim) and the debit transaction (adjusted claim).

Voids

The status VOID refers to a claim submitted with the purpose of canceling a previously paid claim. A void lists the credit transaction (previously paid claim) only.

Pending Claims

Claims that require further review or recycling will be identified by the **PEND** status. The following are examples of circumstances that commonly cause claims to be pended:

- New York State Medical Review required
- Procedure requires manual pricing
- No match found in the Medicaid files for certain information submitted on the claim, for example: Client ID, Prior Approval, Service Authorization. These claims are recycled for a period of time during which the Medicaid files may be updated to match the information on the claim

After manual review is completed, a match is found in the Medicaid files or the recycling time expires, pended claims may be approved for payment or denied.

A new pend is signified by two asterisks (**). A previously pended claim is signified by one asterisk (*).

ERRORS

For claims with a DENY or PEND status, this column indicates the NYS Medicaid edit (error) numeric code(s) that caused the claim to deny or pend. Some edit codes may also be indicated for a PAID claim. These are "approved" edits, which identify certain "errors" found in the claim, which do not prevent the claim from being approved. Up to twenty-five (25) edit codes, including approved edits, may be listed for each claim. Edit code definitions will be listed on the last page(s) of the remittance advice.

Subtotals/Totals

Subtotals of dollar amounts and number of claims are provided as follows:

Subtotals by claim **status** appear at the end of the claim listing for each status. The subtotals are broken down by:

- Original claims
- Adjustments
- Voids
- Adjustments/voids combined

Subtotals by **provider type** are provided at the end of the claim detail listing. These subtotals are broken down by:

- Adjustments/voids (combined)
- Pends
- Paid
- Denied
- Net total paid (sum of approved adjustments/voids and paid original claims)

Totals by **member ID** are provided next to the subtotals for provider type. For individual practitioners these totals are exactly the same as the subtotals by provider type. For practitioner groups, this subtotal category refers to the specific member of the group who provided the services. These subtotals are broken down by:

- Adjustments/voids (combined)
- Pends
- Paid
- Deny
- Net total paid (sum of approved adjustments/voids and paid original claims)

Grand Totals for the entire provider remittance advice appear on a separate page following the page containing the **totals** by **provider type and member ID**. The grand total is broken down by:

- Adjustments/voids (combined)
- Pends
- Paid
- Deny
- Net total paid (entire remittance)

Section Four

This section has two subsections:

- Financial Transactions
- Accounts Receivable

Financial Transactions

The Financial Transactions subsection lists all the recoupments that were applied to the provider during the specific cycle. If there is no recoupment activity, this subsection is not produced.

TO: ABC PODIATRY 100 BROADWAY ANYTOWN, NEW			NICAID NAGEMENT ORMATION SYSTEM (TITLE XIX) PROGRAM STATEMENT	PAGE 07 DATE 08/06/07 CYCLE 1563 M ETIN: FINANCIAL TRANSACTIONS PROV ID: 00112233/0123456789 REMITTANCE NO: 07080600006
:	FCN 200705060236547	FINANCIAL REASON CODE XXX REC	FISCAL TRANS TYPE OUPMENT REASON DESCF	DATE AMOUNT RIPTION 05 09 07 \$\$.\$\$
NET FINANCIAL	TRANSACTION AMOUNT	\$\$\$.\$\$	NUMBER OF F	INANCIAL TRANSACTIONS XXX

Explanation of the Financial Transactions Columns

FCN (Financial Control Number)

This is a unique identifier assigned to each financial transaction.

FINANCIAL REASON CODE

This code is for DOH/CSC use only; it has no relevance to providers. It identifies the reason for the recoupment.

FISCAL TRANSACTION TYPE

This is the description of the Financial Reason Code. For example: Third Party Recovery.

DATE

The date on which the recoupment was applied. Since all the recoupments listed on this page pertain to the current cycle, all the recoupments will have the same date.

AMOUNT

The dollar amount corresponding to the particular fiscal transaction. This amount is deducted from the provider's total payment for the cycle.

Totals

The total dollar amount of the financial transactions (**Net Financial Transaction Amount**) and the total number of transactions (**Number of Financial Transactions**) appear below the last line of the transaction detail list.

The Net Financial Transaction Amount added to the Claim Detail-Grand Total must equal the Medicaid Check or EFT amounts.

Accounts Receivable

This subsection displays the original amount of each of the outstanding Financial Transactions and their current balance after the cycle recoupments were applied. If there are no outstanding negative balances, this section is not produced.

TO: ABC PODIATRY 100 BROADWAY ANYTOWN, NEW YORK 11111 M	EDICAL ASSISTA	MANAGEMEN	IX) PROGRAM	PAGE 08 DATE 08/06/07 CYCLE 1563 ETIN: ACCOUNTS RECEIVABLE PROV ID: 00112233/0123456789 REMITTANCE NO: 07080600006	
REASON CODE DESCRIPTION	ORIG BAL \$XXX.XX- \$XXX.XX-	CURR BAL \$XXX.XX- \$XXX.XX-	RECOUP %/AM 999 999	т	
TOTAL AMOUNT DUE THE STATE \$XXX.XX	(

Explanation of the Accounts Receivable Columns

If a provider has negative balances of different types or negative balances created at different times, each negative balance will be listed in a different line.

REASON CODE DESCRIPTION

This is the description of the Financial Reason Code. For example: Third Party Recovery.

ORIGINAL BALANCE

The original amount (or starting balance) for any particular financial reason.

CURRENT BALANCE

The current amount owed to Medicaid (after the cycle recoupments, if any, were applied). This balance may be equal to or less than the original balance.

RECOUPMENT % AMOUNT

The deduction (recoupment) scheduled for each cycle.

Total Amount Due the State

This amount is the sum of all the **Current Balances** listed above.

Section Five – Edit Descriptions

The last section of the Remittance Advice features the description of each of the edit codes (including approved codes) failed by the claims listed in Section Three.

<image/> <text><text><text><text></text></text></text></text>	Г				
CYCLE 1563 MEDICAL ASSISTANCE (TITLE XIX) PROGRAM REMITTANCE STATEMENT ETIN: 100 BROADWAY ANYTOWN, NEW YORK 11111 PROVIDE NOT APPROVED FOR SERVICE 0131 PROVIDER NOT APPROVED FOR SERVICE 00162 RECIPIENT INELIGIBLE ON DATE OF SERVICE		EDI	CAID	PAGE 06	
THE FOLLOWING IS A DESCRIPTION OF THE EDIT REASON CODES THAT APPEAR ON THE CLAIMS FOR THIS REMITTANCE: 00112233/0123456789 PROVID: 00112233/0123456789 REMITTANCE NO: 07080600006 THE FOLLOWING IS A DESCRIPTION OF THE EDIT REASON CODES THAT APPEAR ON THE CLAIMS FOR THIS REMITTANCE: 00131 00131 PROVIDER NOT APPROVED FOR SERVICE 00142 00162 RECIPIENT INELIGIBLE ON DATE OF SERVICE				DATE 08/06/07 CYCLE 1563	
O: ABC PODIATRY 100 BROADWAY ANYTOWN, NEW YORK 11111 PROVIDE: 00112233/0123456789 REMITTANCE NO: 07080600006 PROVID: 00112233/0123456789 REMITTANCE NO: 07080600006 PROVIDE: 00112233/0123456789 REMITTANCE NO: 07080600006	MED				
THE FOLLOWING IS A DESCRIPTION OF THE EDIT REASON CODES THAT APPEAR ON THE CLAIMS FOR THIS REMITTANCE: 00131 PROVIDER NOT APPROVED FOR SERVICE 00142 SERVICE CODE NOT EQUAL TO PA 00162 RECIPIENT INELIGIBLE ON DATE OF SERVICE	TO: ABC PODIATRY 100 BROADWAY		PRAC EDIT	TITIONER DESCRIPTIONS	
00131 PROVIDER NOT APPROVED FOR SERVICE 00142 SERVICE CODE NOT EQUAL TO PA 00162 RECIPIENT INELIGIBLE ON DATE OF SERVICE	ANYTOWN, NEW YORK 11111				
00131 PROVIDER NOT APPROVED FOR SERVICE 00142 SERVICE CODE NOT EQUAL TO PA 00162 RECIPIENT INELIGIBLE ON DATE OF SERVICE					
00142 SERVICE CODE NOT EQUAL TO PA 00162 RECIPIENT INELIGIBLE ON DATE OF SERVICE			PEAR ON THE CLAIMS FOR TH	IIS REMITTANCE:	
	00142 SERVICE CODE NOT EQUAL TO PA				

Appendix A – Code Sets

Place of Service

Code	Description
03	School
04	Homeless shelter
05	Indian health service free-standing facility
06	Indian health service provider-based facility
07	Tribal 638 free-standing facility
08	Tribal 638 provider-based facility
11	Doctor's office
12	Home
13	Assisted living facility
14	Group home
15	Mobile unit
20	Urgent care facility
21	Inpatient hospital
22	Outpatient hospital
23	Emergency room-hospital
24	Ambulatory surgical center
24	Birthing center
25	Military treatment facility
31	Skilled nursing facility
32	Nursing facility
33	Custodial care facility
34	Hospice
41	Ambulance-land
42	Ambulance-air or water
49	Independent clinic
50	Federally qualified health center
51	Inpatient psychiatric facility
52	Psychiatric facility partial hospitalization
53	Community mental health center
54	Intermediate care facility/mentally retarded
55	Residential substance abuse treatment facility
56	Psychiatric residential treatment center
57	Non-residential substance abuse treatment facility
58	Mass immunization center
59	Comprehensive inpatient rehabilitation facility
60	Comprehensive outpatient rehabilitation facility
65	End stage renal disease treatment facility
71	State or local public health clinic
72	Rural health clinic
81	Independent laboratory
99	Other unlisted facility

United States Standard Postal Abbreviations

State	Abbrev.	State	Abbrev.
Alabama	AL	Missouri	MO
Alaska	AK	Montana	MT
Arizona	AZ	Nebraska	NE
Arkansas	AR	Nevada	NV
California	CA	New Hampshire	NH
Colorado	CO	New Jersey	NJ
Connecticut	СТ	New Mexico	NM
Delaware	DE	North Carolina	NC
District of Columbia	DC	North Dakota	ND
Florida	FL	Ohio	OH
Georgia	GA	Oklahoma	OK
Hawaii	HI	Oregon	OR
Idaho	ID	Pennsylvania	PA
Illinois	IL	Rhode Island	RI
Iowa	IA	South Carolina	SC
Indiana	IN	South Dakota	SD
Kansas	KS	Tennessee	TN
Kentucky	KY	Texas	ТΧ
Louisiana	LA	Utah	UT
Maine	ME	Vermont	VT
Maryland	MD	Virginia	VA
Massachusetts	MA	Washington	WA
Michigan	MI	West Virginia	WV
Minnesota	MN	Wisconsin	WI

American Territories	<u>Abbrev.</u>
American Samoa	AS
Canal Zone	CZ
Guam	GU
Puerto Rico	PR
Trust Territories	TT
Virgin Islands	VI

Note: Required only when reporting out-of-state license numbers.