NEW YORK STATE MEDICAID PROGRAM

INPATIENT HOSPITAL

BILLING GUIDELINES

TABLE OF CONTENTS

| Section I – Purpose Statement | 3 |
|--|--|
| Section II – Claims Submission Electronic Claims Inpatient Billing Procedures Medicaid as Payer of Last Resort Special Instructions for Other Inpatient Claims Medicaid Policy when Medicare Coverage Begins During an Inpatient Admission Supplemental Inpatient Billing Information Patient Status Codes | 4 9 . 14 . 17 . 24 . 25 |
| Section III – Remittance Advice Electronic Remittance Advice Paper Remittance Advice | . 28 |
| Appendix A – Edit Information and Explanations | 54 |
| Appendix B – Sterilization Consent Form – DSS-3134 | 57 |
| Appendix C – Acknowledgment of Receipt of Hysterectomy Information Form – DSS-3113 | 64 |
| Appendix D – INPATIENT GLOSSARY OF TERMS | 69 |

Section I – Purpose Statement

The purpose of this document is to assist the provider community in understanding and complying with the New York State Medicaid (NYS Medicaid) requirements and expectations for:

- Billing and submitting claims
- Interpreting and using the information returned in the Medicaid Remittance Advice

This document is customized for Inpatient Hospital providers and should be used by the provider's billing staff as an instructional as well as a reference tool.

Inpatient Hospital providers can submit their claims to NYS Medicaid in only an electronic format. Because there are a variety of different types of inpatient claiming situations and a variety of electronic billing systems used by providers, the billing instructions included in this manual are intended to give providers an understanding of New York Medicaid's billing procedures in as much detail as practical.

Questions about how this information relates to individual providers' billing software and systems should be directed to the appropriate programming or software development personnel for the hospital or vendor that developed the providers' billing program.

Section II – Claims Submission

Electronic Claims

Pursuant to the Health Insurance Portability and Accountability Act (HIPAA), Public Law 104-191, which was signed into law August 12, 1996, the NYS Medicaid Program adopted the HIPAA-compliant transactions as the sole acceptable format for electronic claim submission, effective November 2003.

Inpatient Hospital providers are required to use the HIPAA 837 Institutional (837I) transaction. In addition to this document, direct billers may also refer to the sources listed below to comply with the NYS Medicaid requirements.

- HIPAA 837I Implementation Guide (IG) A document that explains the proper use of the 837I standards and program specifications. This document is available at <u>www.wpc-edi.com/hipaa</u>.
- NYS Medicaid 837I Companion Guide (CG) A subset of the IG, which provides instructions for the specific requirements of NYS Medicaid for the 837I. This document is available at <u>www.emedny.org</u>, following the path below.
- The 837 Institutional Supplemental Companion Guide provides instruction specific to providers who utilize the 837I Transaction. It includes information about various codes sets relevant to NYS Medicaid Institutional providers.
 - ✓ Select NYHIPAADESK from the menu
 - ✓ Click on eMedNY Companion Guides and Sample Files
 - Look for the box labeled "837 Institutional Health Care Claim" and click on the link to the 837 Institutional Companion Guide and the 837 Institutional Supplemental CG

- NYS Medicaid Technical Supplementary Companion Guide This document provides technical information needed to successfully transmit and receive electronic data. Some of the topics put forth in this CG are enrollment process, header information, response documents and communication specifications. The Technical Supplementary CG is available at <u>www.emedny.org</u>.
 - ✓ Select NYHIPAADESK from the menu
 - ✓ Click on eMedNY Companion Guides and Sample Files
 - Look for the box labeled "Technical Guides" and click on the link Technical Supplementary CG

Pre-requirements for the Submission of Electronic Claims

Before being able to start submitting electronic claims to NYS Medicaid, providers need the following:

- An Electronic Transmitter Identification Number (ETIN)
- A Certification Statement
- A User ID and password
- A Trading Partner Agreement
- Testing

ETIN

This is a submitter identifier, issued by the eMedNY Contractor, and it must be used in every electronic transaction submitted to NYS Medicaid. ETINs may be issued to an individual provider or provider group (if they are direct billers) and to service bureaus or clearinghouses.

ETIN applications are available at <u>www.emedny.org</u>.

- ✓ Select Information from the menu
- ✓ Click on **Provider Enrollment Forms**
- ✓ Click on Electronic/Paper Transmitter Identification Number (TSN/Provider) or Electronic Transmitter Identification Number (TSN/Service Bureau)

Certification Statement

All providers, either direct billers or those who billed through a service bureau or clearinghouse, must file a notarized Certification Statement with NYS Medicaid for each ETIN used for the electronic billing.

The Certification Statement is good for one year, after which it needs to be renewed for electronic billing continuity under a specific ETIN. Failure to renew the Certification Statement for a specific ETIN will result in claim rejection.

The Certification Statement is available at <u>www.emedny.org</u> together with the ETIN application referenced above.

User ID and Password

Electronic submitters need a user ID and password to access the NYS Medicaid eMedNY system through one of the communication methods available. The user ID and password are issued to the submitter at the time of enrollment in one of the communication methods.

Trading Partner Agreement

This document addresses certain requirements applicable to the electronic exchange of information and data associated with health care transactions. The NYS Medicaid Trading Partner Agreement is available at <u>www.emedny.org</u>.

- ✓ Select NYHIPAADESK from the menu
- ✓ Click on **Registration Information Trading Partner Resources**
- Click on Trading Partner Agreement

Testing

Direct billers (either individual providers or service bureaus/clearinghouses that bill for multiple providers) are encouraged to submit test transactions to CSC before they start submitting Medicaid claims for the first time after enrollment, and any time they update their systems or start using a new system. This testing will assist providers in identifying errors in their system and allow for corrections before they submit actual claims.

Information and instructions regarding testing are available at <u>www.emedny.org</u>.

- ✓ Click on NYHIPAADESK from the menu
- ✓ Click on eMedNY Companion Guides and Sample Files
- Look under the box labeled "Technical Guides" and click on eMedNY Provider Testing User Guide

Communication Methods

The following communication methods are available for submission of electronic claims to NYS Medicaid:

- ePACES
- eMedNY eXchange
- FTP
- CPU to CPU
- eMedNY Gateway

ePACES

NYS Medicaid provides a HIPAA-compliant web-based application that is customized for specific transactions, including the 837I. ePACES, which is provided free of charge, is ideal for providers with small-to-medium claim volume.

The requirements for using ePACES include:

An ETIN and Certification Statement should be obtained prior to enrollment

- Internet Explorer 4.01 and above or Netscape 4.7 and above
- Internet browser that supports 128-bit encryption and cookies
- Minimum connection speed of 56K
- An accessible email address

The following transactions can be submitted via ePACES:

- 270/271 Eligibility Benefit Inquiry and Response
- 276/277 Claim Status Request and Response
- 278 Prior Approval/Prior Authorization/Service Authorization Request and Response
- 837 Dental, Professional, and Institutional Claims

To take advantage of ePACES, providers need to follow an enrollment process. Additional enrollment information is available at <u>www.emedny.org</u>.

- ✓ Select NYHIPAADESK from the menu
- ✓ Click on ePACES General Information and Enrollment

eMedNY eXchange

The eMedNY eXchange works like email; users are assigned an inbox and they are able to send and receive transaction files in an email-like fashion. Transaction files are attached and sent to eMedNY for processing and the responses are delivered to the user's inbox so they can be detached and saved on the user's computer. For security reasons, the eMedNY eXchange is accessible only through the eMedNY website at www.emedny.org.

The eMedNY eXchange only accepts HIPAA-compliant transactions.

Access to the eMedNY eXchange is obtained through an enrollment process. To enroll in eXchange, you must first complete enrollment in ePACES and at least one login attempt must be successful.

FTP

File Transfer Protocol (FTP) is the standard process for batch authorization transmissions. FTP allows users to transfer files from their computer to another computer. FTP is strictly a dial-up connection.

FTP access is obtained through an enrollment process. To obtain a user name and password, you must complete and return a Security Packet B. The Security Packet B can be found at <u>www.emedny.org.</u>

- ✓ Select **Information** from the menu
- ✓ Click on **Provider Enrollment Forms**
- ✓ Click on Security Packet B

CPU to CPU

This method consists of a direct connection established between the submitter and the processor and it is most suitable for high volume submitters. For additional information regarding this access method, please contact the eMedNY Call Center at 800-343-9000.

eMedNY Gateway

This is a dial-up access method. It requires the use of the User ID assigned at the time of enrollment and a password. eMedNY Gateway access is obtained through an enrollment process. To obtain a user name and password, you must complete and return a Security Packet B. The Security Packet B can be found at <u>www.emedny.org.</u>

- ✓ Select Information from the menu
- ✓ Click on **Provider Enrollment Forms**
- ✓ Click on Security Packet B

Note: For questions regarding ePACES, eXchange, FTP, CPU to CPU or eMedNY Gateway connections, call the eMedNY Call Center at 800-343-9000.

Inpatient Billing Procedures

The following information details billing instructions and related information for hospital inpatient claims in the following main categories:

- General Inpatient Billing Procedures
- Diagnosis Related Groups (DRG) Claims
- Non-DRG (DRG-Exempt) Claims
- Medicaid Payer of Last Resort
- Special Instructions for Other Inpatient Claims
- Supplemental Inpatient Billing Information

General Inpatient Billing Procedures

When calculating the number of days to be reported on a claim, Medicaid counts the date of admission, but not the date of discharge, transfer or death.

The calculation of the number of days in the billing period is impacted by the status of the patient on the statement through date. When the patient status is "30" – Still A Patient, the through date is included in the calculation of days. When the status is a "Discharged" on the through date of service, the through date is not included in the calculation of the number of days. See status codes at the end of this section of the manual.

The sum of the days reported in the following fields **must** equal the days in the statement from-through period of the claim or one less day if the status is discharged as described above:

- Medicare Full Days
- Medicaid Full Days
- Medicaid Non Covered Days and
- Other Insurance Covered Days

Days billed as covered and non-covered, by the various payers, are reported in the 837 Institutional Segments with appropriate qualifiers. The segment and qualifier information below may be useful to providers' programming or software development personnel.

| Type of Days | 837I Segment Name | Qualifier |
|---------------------------------|-------------------|----------------|
| Medicare Full Days | MIA Segment | Not Applicable |
| Medicare Coinsurance Days | QTY Segment | CD |
| Medicare Life Time Reserve Days | QTY Segment | LA |
| Medicaid Full Days | QTY segment | CA |
| Medicaid Non Covered Days | QTY segment | NA |
| Other Insurance Covered Days | MIA Segment | Not Applicable |

Notes:

- Medicare Life Time Reserve (LTR) Days may also be reported in the MIA Segment. If LTR days are reported in the MIA Segment, they would override any LTR days that may also have been reported in the QTY Segment.
- The maximum number of days cannot exceed 9999 on any inpatient claim.

The two basic types of inpatient hospital claims are Diagnosis-Related Group (DRG) and Non-DRG (DRG-exempt) claims.

DRG Claims

Diagnosis-Related Group (**DRG**) billing classifies inpatient hospital stays into one of approximately 800 groups, also referred to as DRGs. A "grouper" program assigns a DRG by utilizing data submitted on the claim such as ICD-9-CM diagnoses, procedures, patient age, sex, and other information.

Associated with each DRG is an average length of stay, high trim point (threshold), service intensity weight and low trim point. See definitions that follow:

| TERM | DEFINITION |
|--------------------------|--|
| High Trim | Maximum number of days the patient is expected to be |
| | hospitalized based on the assigned DRG |
| Low Trim | Minimum number of day the patient is expected to be |
| | hospitalized for the assigned DRG |
| Inlier | Portion of the inpatient stay from the date of admission |
| | through and including the high trim point |
| Outlier | Portion of the inpatient stay from the day after the high trim |
| | point to date of discharge (also referred to as long stay |
| | outlier) |
| Short Stay Outlier | Portion of the stay from admission to before the low trim |
| | point |
| Cost Per Discharge | Dollar amount on file for a hospitals DRG rate code |
| (CPD) | |
| Service Intensity Weight | A weighting factor assigned to each DRG |
| (SIW) | |
| Average Length of Stay | Average length of a hospital stay for the DRG assigned |
| (ALOS) | |

DRG Rate Codes

A claim is classified as a DRG claim based on the submitted rate code. The rate code is sent in the 837 Institutional Claim in loop 2300, in the Value Information Segment. DRG claims are identified by the following Rate Codes:

| Type of Claim | Rate Code |
|------------------------|-----------|
| New York State Inlier | 2946 |
| New York State Outlier | 2956 |
| Out-of-state Inlier | 2953 |
| Out-of-state Outlier | 2958 |

DRG Payment Calculations

The following describes the calculations used to price Inpatient DRG claims for New York State hospitals by Medicaid.

The **Inlier** claim calculation is as follows:

CPD (x) SIW (+) Capital add on = payment amount

The Long Stay Outlier claim calculation is as follows:

There are two types of Short Stay claims: Transfers and Non-transfers.

The Short Stay Non-transfer claim calculation is as follows:

<u>CPD (x) SIW</u> (+) short cap add-on (x) # of days = payment amount ALOS

The Short Stay Transfer claim calculation is as follows:

<u>CPD (x) SIW</u> (x) 1.200% (+) cap add (x) number of days = payment amount ALOS

Split-Billing DRG Claims

Rule 1 – Split-Billing

DRG claims can be billed from Admission to Discharge and do not have to be split-billed according to the high trim point, which is the date that separates Inlier and Outlier segments. The rate code billed would be 2946 or 2953. The eMedNY system will calculate one payment combining the appropriate payment for the inlier and outlier period.

Note: There are exceptions to this rule in the "Special Instructions for Other Inpatient Claims" section of this manual under ALC instructions.

DRG claims can also be split-billed at the high trim point for the DRG, i.e., one claim for the inlier period and a separate claim for the outlier period. In this case, each claim must be billed (and will be processed) using the appropriate Inlier and Outlier rate codes.

The inlier claim cannot be split at a date that is before the high trim day for the DRG unless the patient is transferred to ALC and continues on ALC on or after the day of high trim. See information on billing procedures for ALC in the section of this manual entitled "Special Instructions for Other Inpatient Claims".

If the DRG claim is split-billed at the high trim then status code 30 must be used, and the discharge date must be on the inlier claim.

If the discharge occurs after the high trim point, DRG claims have to be billed, at a minimum, up to the high trim point for the DRG assigned. When billing on separate claims for the inlier and outlier periods, the high trim day itself is included in the Inlier claim.

Rule 2 – Timely Submission of claims

For DRG claims, the NYS Medicaid 90-day timely submission requirement is based on the Through Date of Service reported on the claim.

Rule 3 – Discharge Date

A DRG claim cannot be billed until the patient is discharged. All DRG claims **must** have the actual discharge date regardless of the status code of the patient. The discharge date will not match the end date of service if the patient status is 30 – Still A Patient.

Rule 4 - Newborns

DRG claims for newborns, 28 days or younger, must contain the birth weight in grams.

Rule 5 – Transfers in the Outlier Period

Transfers in the Outlier period (days after the high trim) are not payable. If the claim is billed as an Admission to Discharge claim, no payment will be made for outlier days. If the outlier claim is billed separately with patient status code 02 - Discharged/transferred to a short-term general hospital for inpatient care, the claim will be denied for Edit 00794, "Outlier Payment Not Allowed for Transfer".

Outlier claims billed with a patient status code 05 - Discharged/transferred to a non-Medicare PPS children's hospital or non-Medicare PPS cancer hospital for inpatient care, will be paid at \$0.00 if the DRG Code assigned is one of the following: 0602 through 0630, 0635 or 0641.

DRG Admission Day Claims

Providers have the option of submitting a claim as an Admission Day claim. Admission Day claims are submitted to receive some form of payment in lieu of the DRG payment, which cannot be made until the patient is discharged.

Admission Day claims **must** be replaced (adjusted) as a DRG claim within 90 days of the payment. If the patient has not been discharged after the 90-day period, the claim should be submitted as an adjusted Admission day claim. All the data will remain the same but the adjudication date of the adjustment will cause the 90-day limitation to be extended for another 90 days. If no adjustment is received, the Admission Day payment will be automatically voided by the system and the admission payment recovered.

Follow these procedures for submission of Admission Day claims:

- The rate code billed on the claim is 2960
- The Admission date is also submitted as the from and through date of service
- The patient status code is billed is 30
- No discharge date is reported and
- One day is entered as the Medicaid Covered Days
- The payment amount for an Admission Day claim is the rate associated with the 2960 rate code.

Non-DRG Claim Procedures

For non-DRG claims the 90-day regulation applies to the statement through date entered on the claim.

Non-DRG claims can be billed from admission to discharge or they can be billed as interim claims. If a Non-DRG claim is billed as an interim bill the patient status code submitted is 30 – Still A Patient, and no discharge date is entered on the claim.

Medicaid as Payer of Last Resort

All other sources of payments must be exhausted before billing Medicaid. The following section of the manual explains billing procedures for patients with other sources of coverage. The main topics are as follows:

- Medicaid Only (No involvement from any other payer)
- Medicare as Primary Medicaid as Secondary
- Other Third party Insurance as Primary Medicaid as Secondary

Medicaid Only (No involvement from any other payer)

The claim can be billed from Admission to Discharge under rate code 2946 regardless of the high trim. eMedNY will calculate the appropriate payment for both the inlier and outlier portions of the hospital stay and pay the claim with one payment amount with rate code 2946.

The claim can also be submitted on two separate claims for the Inlier and Outlier periods using the appropriate rate codes.

The days are reported as Medicaid Full Covered Days.

Medicare as Primary – Medicaid as Secondary

If Medicare covered the entire stay (and there is no ALC), the only payment due is the Deductible/Coinsurance or Life Term Reserve (LTR) amounts – the claim can be billed from Admission to Discharge regardless of the high trim point.

All the days are reported as Full-Covered Medicare days.

If some or all the days are covered as Coinsurance Days or Life Time Reserved (LTR) Days, then those Coinsurance and/or LTR days are included in the Total Covered Medicare Days and are repeated in the Coinsurance or LTR day's fields.

The system will pay the reported Part A deductible, which is entered in the CAS Segment and the Coinsurance and/or LTR amounts.

Note: While the Coinsurance amount is reported in the CAS Segment, there is no LTR amount entered in the CAS Segment. eMedNY will calculate the LTR amount from the number of LTR day's reported on the claim.

- If Medicare Part A <u>has covered</u> the claim, the Part B patient responsibility can be claimed. In this instance the Part B payment should not be reported on the claim and, if reported, will be ignored.
- If Medicare Part A has not covered the claim, Medicare Part B patient responsibility will not be paid and the Medicare Part B payment must be reported and deducted from the Medicaid payment.

| Medicare Part A | Part B Patient Responsibility | Medicare Part B Payment |
|------------------------|-------------------------------|---------------------------|
| Covered the stay | Claim to Medicaid | Do not report on claim |
| Did not cover the stay | Do not report on claim | Must be reported on claim |

Medicare Exhausts in the Outlier Period

If Medicare exhausts in the outlier period, then the inlier claim is billed from the day of admission to the last Medicare covered day with patient status code 30 and the actual discharge date. See the rules for reporting Medicare deductible, Coinsurance and/or LTR above.

The period that Medicare did not cover is billed to Medicaid as a separate outlier claim. The outlier claim must contain the appropriate admission date and outlier rate code. The outlier claim must indicate Medicare Full Covered days as zero and zero amounts paid. Additionally, the 0FILL option must be indicated.

Medicare Exhausts Before the High Trim Point

If Medicare exhausts before the high trim, then the inlier claim is billed from the day of admission to the high trim point. The inlier claim must contain the days Medicare covered and the remaining days (Medicare non-covered) are reported as Medicaid Non Covered days.

A separate claim must be submitted for any days after the high trim point with the outlier rate code.

Medicare Coverage Begins After the Admission Date

For billing instruction in this scenario, please see the Policy Guidelines section of the Inpatient Manual.

Other Third party Insurance as Primary – Medicaid as Secondary

The claim is submitted as a Medicaid Primary claim. The days covered by the other insurance are reported as covered by the insurance and the payment received from the other insurance must be reported on the claim.

If another insurance deductible is being claimed it is entered in the CAS Segment of the electronic claim record. eMedNY will calculate the Medicaid payment and, subtract the reported other Insurance payment, then compare that balance to the deductible claimed. eMedNY will pay the lower of the reported deductible or the balance after subtracting the other insurance payment from the amount Medicaid would pay.

Only bill if there is a patient responsibility, i.e., deductible, coinsurance, copay.

Special Instructions for Other Inpatient Claims

This section of the manual explains billing requirements for the following types of claims:

- Alternate Level of Care (ALC) Claims
- Alternate Level of Care Medicare Non-covered
- Graduate Medical Expense (GME) Claims
- Pass Days Claims
- Cost Outlier Claims

Alternate Level of Care (ALC)

ALC Rule 1 – Patient Admitted on ALC

All patients MUST be admitted as acute care patients. A claim submitted indicating the patient was admitted on ALC will be denied. However, if the patient is admitted as ALC and subsequently goes to acute care, the provider can contact the Island Peer Review Organization (IPRO). If IPRO approves the stay, then the admission date can be changed to be the date acute care started. The provider cannot submit the ALC portion, but can submit the acute care claim with the new admission date.

ALC Rule 2 – Split-Billing

ALC claims are Non-DRG (per diem) claims. The ALC claims can be split-billed. Splitbilling means submitting separate multiple claims that can be submitted prior to the discharge (except for the discharge claim).

ALC Rule 3 – Discharge Date

The discharge date and time of discharge is only reported on an ALC claim if the patient status is a discharge or transfer status code.

ALC Rule 4 – Occurrence Span Code

The claims for ALC must contain Occurrence Span Code 75 with the date range the patient was on ALC.

ALC Rule 5 – Admission Date

The admission date on the ALC claim will be the actual acute care admission date.

ALC Rule 6 – Transferred and Discharged on ALC

If the patient is transferred to ALC and is discharged while on ALC, then the DRG claim is billed from the date of admission to the last day the patient was acute care, with status code 30 – Still A Patient. The DRG claim must include the discharge date and occurrence span code 75 with the date span the patient was on ALC. (See billing examples that follow).

ALC Rule 7 – Transferred To and From ALC Multiple Times

If the patient is transferred to and from ALC multiple times during the stay, each ALC time period is a separate claim, with no discharge date and a patient status code 30 - Still A Patient; except for the discharge claim.

The occurrence span code 75 with the date span the patient was on ALC must be reported.

The date range used as the statement-covered period in the header on the DRG claim will include the dates of service the patient was on ALC.

The DRG claim will have an occurrence span code 75 with the date range of each of the ALC time periods.

Please review the examples that follow that describe the submission of ALC and DRG claims for various scenarios.

DRG AND ALC BILLING EXAMPLES

SCENARIO 1 - ALC period occurs prior to high trim (HT)

DRG Timelines

| Admit | | | HT | Discharge |
|-------|------|------|------|-----------|
| | AL | C | | |
| 5/1 | 5/10 | 5/15 | 5/20 | 5/31 |

CLAIM 1

The DRG Inlier claim can be billed in one of two ways:

- a) Submit with from through dates (5/01 to 5/20) and a patient status code of 30 Still A Patient, or
- b) Submit with from through dates (5/1 to 5/31) with an appropriate discharge status code.

Either way, the claim must include an occurrence span code 75 and the date span the patient was on ALC.

CLAIM 2

If the Inlier claim was submitted using method a above, the DRG Outlier claim (the days after HT) must be submitted with from – through dates (5/21 to 5/31), with a patient status of discharged.

CLAIM 3

The ALC claim must be submitted with from – through dates (5/10 to 5/15). The claim **MUST** have a patient status code of 30 and occurrence span code 75 and the date span the patient was on ALC.

Note: No discharge date should be reported on this claim.

SCENARIO 2 - ALC period ends on or after the HT

DRG Timelines

| Admit | | HT Discharge | | |
|-------|------|--------------|-----------|--|
| | | ALC | | |
| 5/1 | 5/10 | 5/20 | 5/21 5/31 | |

CLAIM 1

The DRG Inlier claim can be billed in one of two ways:

- a) Submit with from through dates (5/01 to 5/9) 5/9 is the last day of acute care prior to the HT. The claim must contain patient status code of 30 Still A Patient, or
- b) Submit with from through dates (5/1 to 5/31) with an appropriate discharge status code.

Either way, the claim must include an occurrence span code 75 and the date span the patient was on ALC.

CLAIM 2

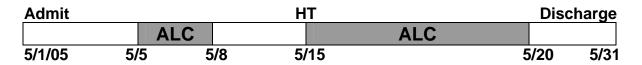
The ALC claim must be submitted with from – through dates (5/10 to 5/21). The ALC claim must also contain the occurrence span code 75 with the date span the patient was on ALC.

CLAIM 3

If the Inlier claim was submitted using method a above, the DRG Outlier claim (the days after the HT) must be submitted with from – through dates (5/22 to 5/31) with a patient status of discharged.

SCENARIO 3 - Multiple ALC periods ends on or after the HT

DRG Timelines



CLAIM 1

The DRG Inlier claim can be billed in one of two ways:

- a) Submit with from through dates (5/01 to 5/14) 5/14 is the last day of acute care prior to the HT. The claim must contain patient status code of 30 Still A Patient, or
- b) Submit with from through dates (5/1 to 5/31) with an appropriate discharge status code.

Either way, the claim must include an occurrence span code 75 and the date span the patient was on ALC.

CLAIMS 2 and 3

The 2nd claim for ALC must be submitted with from – through dates (5/5 to 5/8), and must contain a patient status code of 30.

The 3rd claim for ALC must be submitted with from – through dates (5/15 to 5/20), and must contain a patient status code of 30.

Both ALC claims must contain occurrence span code 75 and the date span the patient was on ALC for each claim.

CLAIM 4

If the Inlier claim was submitted using method a above, the DRG Outlier claim (the days after the HT) must be submitted with from - through dates (5/21 to 5/31) and must contain a patient status of discharged.

Alternate Level of Care After Medicare

The scenarios below explain billing requirements when ALC occurs during the inpatient hospital stay and **Medicare does not cover the ALC period(s)**.

Scenario 1 - Patient Discharged On ALC

The **DRG Inlier claim** is submitted with the following information:

- Dates of service would be submitted from the admission day to the last day the patient was on an acute care status.
- Patient Status Code would be 30 Still A Patient.
- Occurrence Code 75 and the date range the patient was on ALC must be reported.
- Days covered by Medicare are submitted with the applicable Medicare Deductible, Coinsurance or LTR amounts.

The **ALC claim** is submitted with the following information:

- Admission date would be the actual acute care admission date.
- Dates of service would be submitted for the dates the patient was on ALC.
- Occurrence Code 75 must be entered
- Occurrence Span dates should be the dates the patient was on ALC.
- The "0FILL" indicator must be submitted.

Note for programmers and software developers: 0FILL is an indicator submitted in the electronic claim in Loop 2000B, SBR04.

Scenario 2 - ALC Begins After the High Trim Point

The **DRG Inlier claim** is submitted with the following information:

- Dates of service would be submitted from the admission day to the last day the patient was acute care.
- Patient status code must be 30 Still A Patient.
- Occurrence Code 75 with the occurrence span dates the patient was on ALC.
- Days covered by Medicare are submitted with the applicable Medicare Deductible, Coinsurance and/or LTR amounts.

The **ALC claim** is submitted with the following information:

- Admission date would be the actual acute care admission date.
- Dates of service would be the time period the patient was on ALC.
- Occurrence Code 75 must be submitted.
- Occurrence span dates should be the dates the patient was on ALC.
- The "0FILL" indicator must be submitted.

Note for programmers and software developers: 0FILL is an indicator submitted in the electronic claim in Loop 2000B, SBR04.

Scenario 3 - Patient level of Care Changes from Acute to ALC and Back to Acute

The **DRG Inlier claim** is submitted with the following information:

- Dates of service would be submitted from admission to discharge.
- Medicare covered days are submitted with the applicable Medicare Deductible, Coinsurance and/or LTR amounts.
- ALC days occurring in this period are submitted as Medicaid non-covered days.
- Occurrence Span Code 75 must be submitted.
- Occurrence span dates should be the dates the patient was on ALC.

Note: If there are numerous ALC periods, the Inlier claim will have the Occurrence Span Code 75 and the dates the patient was on ALC for each of the ALC periods include in the date range billed. So there will be multiple Occurrence Codes 75 reported.

The **ALC claim** is submitted with the following information:

- Admission date would be the actual acute care admission date.
- Dates of service would be the time period the patient was on ALC.
- Occurrence Code 75 must be submitted.
- Occurrence Span dates would be the dates the patient was on ALC.
- The "0FILL" indicator must be submitted.

Note for programmers and software developers: 0FILL is an indicator submitted in the electronic claim in Loop 2000B, SBR04.

Graduate Medical Education (GME) Claims

GME payments are made to cover the GME expenses related to an Inpatient stay on behalf of a Medicaid client enrolled in a Medicaid Managed Care plan on the Date of Admission.

GME claims are billed with all the information required on an Inpatient claim with a few modifications such as:

- Discharge date is required.
- Discharge date is repeated as the dates of service from through.
- Patient status code is the final discharge status code.
- Medicaid full-covered day is one.

The GME payment is determined by the GME rate code entered on the claim. (GME rate codes range from 3130 thru 3137.)

Pass Days Claims

Pass day claims are submitted when the patient was readmitted within 31 days of the original discharge for the same or a related condition in accordance with 10NYCRR, Section 86-1.54(m). Claims should be submitted as follows:

- Admission date submitted is from the first stay.
- Discharge date submitted is from the second stay.
- Date of service "From" is the first Admission date.
- Dates between the first discharge and 2nd admission are included in the dates of service.
- Days between the first discharge and 2nd admission are submitted as Medicaid Noncovered days.

Cost Outlier Claims

Hospitals can request additional reimbursement for an inpatient, DRG hospitalization by requesting Cost Outlier consideration. Each cost outlier case must undergo Peer Review. The 837I must include rate code 2946 or 2953 (whichever code appears on the provider's file) and condition code 61 in the 2300 loop.

PLEASE NOTE: (1) Medicaid must be the primary inpatient coverage to qualify for a cost outlier consideration, and (2) transfer cases, as defined in 10NYCRR, Section 86-1.50, do not qualify for cost outlier consideration.

Notes:

- The Cost Outlier payment is for the entire acute care stay. No long stay outlier portion can be billed separately.
- ALC periods are not paid as part of the Cost Outlier, therefore ALC claims can be billed in addition to the Cost Outlier claim.
- If a case receives two technical denials it will be closed to cost outlier consideration.
- Other rules may apply. Questions should be referred to the hospital's IPRO Liaison.

Medicaid Policy when Medicare Coverage Begins During an Inpatient Admission

Refer to the Inpatient Policy Guidelines Manual for details.

Supplemental Inpatient Billing Information

This section of the manual puts forth information on the following topics:

- Inpatient Services Paid "Offline"
- Replacement/Void of Previously Paid Claims
- Medicaid Managed Care Clients
- Hospital Responsibility For Outside Care

Inpatient Services Paid "Off-Line"

Information about Inpatient Services Paid "Off-Line" can be found in the Policy Guidelines section of the Inpatient Manual.

Replacement/Void of Previously Paid Claims

If submitting an **Adjustment (Replacement)** or a **Void** to a previously paid claim, enter the 16 digit **TCN** assigned to the claim to be adjusted or voided. The TCN is the claim identifier and is listed in the Remittance Advice. If a TCN is entered in the Original Reference Number Segment (Loop 2300), the Claim Frequency Type Code entered in the Claim Information Segment (Loop 2300 – CLM05-3) must be 7 for a replacement or 8 for a void. When submitting an original claim or the resubmission of a previously denied claim, this information is not to be entered on the claim as resubmissions are considered original claims by eMedNY. Adjustments and voids are <u>not</u> subject to Medicaid's 90 day timeliness policy.

Note: Once a claim is voided, any rebilled claim is subject to the 90 day timeliness policy. Claims with a discharge date (DRG claims) or a though date (Non-DRG claims) over 6 years old can not be adjusted or voided.

Adjustments

An adjustment is submitted to correct one or more data items of a previously paid claim. Any field, except the **Provider ID number**, the **Patient's Medicaid ID number**, or **Bill Type** can be adjusted. Adjustments cause the correction of the adjusted information in the claim history records as well as the cancellation of the original claim payment and the re-pricing of the claim based on the adjusted information.

Voids

A void is submitted to nullify a paid claim. Voids cause the cancellation of the original claim history records and payment.

Medicaid Managed Care Clients

If a patient is enrolled in a Medicaid Managed Care Plan on the day of admission, the managed care plan should be billed and is responsible to pay the claim. Even in cases where the patient is disenrolled from the managed care plan during the stay, the managed care plan is responsible for payment.

Hospital Responsibility For Outside Care: Reimbursement Policy

Please see the Policy Guidelines section of the Inpatient manual for information.

Patient Status Codes

- 01 Discharged to home or self-care (routine discharge)
- 02 Discharged/transferred to another short-term general hospital for inpatient care
- 03 Discharged/transferred to skilled nursing facility (SNF)
- 04 Discharged/transferred to an intermediate care facility (ICF)
- 05 Discharged/transferred to a non-Medicare PPS children's hospital or non-Medicare cancer hospital for inpatient care
- 06 Discharged/transferred to home under care of organized home health service organization
- 09 Admitted as an inpatient to this hospital
- 20 Expired
- 30 Still Patient
- 40 Expired at home
- 41 Expired in a medical facility (e.g. hospital, SNF, ICF or free standing hospice)
- 42 Expired place unknown
- 50 Hospice Home
- 51 Hospice Medical Facility

- 61 Discharged/Transferred within this institution to hospital-based Medicare approved swing bed
- 62 Discharged/transferred to an inpatient rehabilitation facility (IRF) including rehabilitation distinct part units of a hospital
- 63 Discharged/transferred to a Medicare certified long term care hospital (LTCH)
- 64 Discharged/transferred to a nursing facility certified under Medicaid but not certified under Medicare
- 65 Discharged/transferred to a psychiatric hospital or psychiatric distinct part unit of a hospital
- 66 Discharged/transferred to critical access hospital

Section III – Remittance Advice

The purpose of this section is to familiarize the provider with the design and contents of the paper Remittance Advice.

eMedNY produces remittance advices on a weekly (processing cycle) basis. Weekly remittance advices contain the following information:

- A listing of all **claims** (identified by several pieces of information as submitted on the claim) that have entered the computerized processing system during the corresponding cycle
- The status of each claim (deny/paid/pend) after processing
- The eMedNY edits (errors) failed by pending or denied claims
- **Subtotals** (by category, status, locator code and member ID) and **grand totals** of claims and dollar amounts
- Other financial information such as recoupments, negative balances, etc.

The remittance advice, in addition to showing a record of claim transactions, can assist providers in identifying and correcting billing errors and plays an important role in the communication between the provider and the eMedNY Contractor for resolving billing or processing issues.

Remittance advices are available in electronic and paper formats.

Electronic Remittance Advice

The electronic HIPAA 835 transaction (Remittance Advice) is available via the eMedNY eXchange or FTP. To request the electronic remittance advice (835) providers must complete the Electronic Remittance Request form, which is available at www.emedny.org.

- ✓ Select Information from the menu
- ✓ Click on **Provider Enrollment Forms**
- Under "Provider Maintenance Forms", click on Electronic Remittance Request Form

For additional information, providers may also call the eMedNY Call Center at 800-343-9000.

The NYS Medicaid Companion Guides for the 835 transaction are available at <u>www.emedny.org</u>.

- ✓ Select NYHIPAADESK from the menu
- Click on eMedNY Companion Guides and Sample Files
- Look for the box labeled "835 Health Care Claim Payment Advice" and click on 835
 Companion Guide

Providers who submit claims under multiple ETINs receive a separate 835 for each ETIN and a separate check for each 835. Also, any 835 transaction can contain a maximum of ten thousand (10,000) claim lines; any overflow will generate a separate 835 and a separate check.

Providers who choose to receive the 835 electronic remittance advice will receive adjudicated claims (paid/denied) detail for their electronic submissions and may request paper claim submissions in this format. See the Electronic Remittance Request form referenced above.

Retro-adjustment information is also sent in the 835 transaction format when the original claim is submitted electronically. Pending claims do not appear in the 835 transaction; they are listed in the Supplemental file, which will be sent along with the 835 transactions for any processing cycle that produces pends.

Paper Remittance Advice

Remittance advices are also available on paper. Providers who bill electronically but do not specifically request to receive the 835 transaction, are sent paper remittance advices.

Remittance Sorts

The default sort for the paper remittance advice is: Claim Status (denied, paid, pending) – Patient ID – TCN Providers can request other sort patterns that may better suit their accounting systems. The additional sorts available are as follows:

- TCN Claim Status Patient ID Date of Service
- Patient ID Claim Status TCN
- Date of Service Claim Status Patient ID

To request a sort pattern other than the default, providers must complete the Remittance Sort Request form, available at <u>www.emedny.org</u>

- ✓ Select Information from the menu
- ✓ Click on **Provider Enrollment Forms**
- Under "Provider Maintenance Forms", click on Paper Remittance Sort Request Form

For additional information, providers may also call the eMedNY Call Center at 800-343-9000.

Remittance Advice Format

The remittance advice is composed of five sections as described below.

- Section One may be one of the following:
 - Medicaid Check
 - ► Notice of Electronic Funds Transfer (EFT)
 - Summout (no claims paid)
- Section Two: Provider Notification (special messages)
- Section Three: Claim Detail
- Section Four
 - ► Financial Transactions (recoupments)
 - ► Accounts Receivable (cumulative financial information)
- Section Five: Edit (Error) Description

Explanation of Remittance Advice Sections

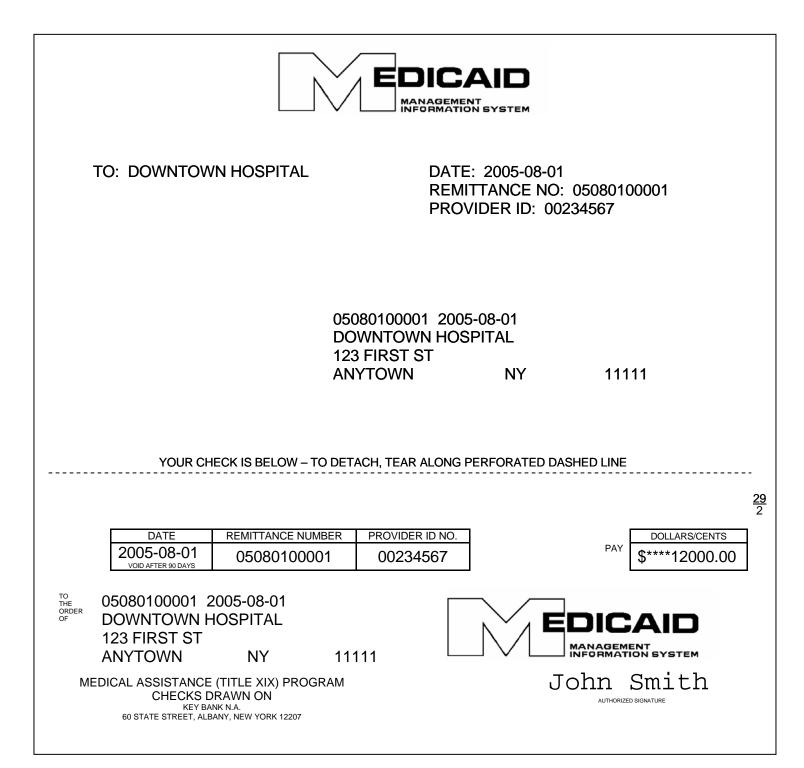
The next pages present a sample of each section of the remittance advice for Inpatient Hospital services followed by an explanation of the elements contained in the section.

The information displayed in the remittance advice samples is for illustration purposes only.

The following information applies to a remittance advice with the default sort pattern.

Section One – Medicaid Check

For providers who have selected to be paid by check, a Medicaid check is issued when the provider has claims approved for the cycle and the approved amount is greater than the recoupments, if any, scheduled for the cycle. This section contains the check stub and the actual Medicaid check (payment).



Check Stub Information

UPPER LEFT CORNER

Provider's name (as recorded in the Medicaid files)

UPPER RIGHT CORNER

Date on which the remittance advice was issued Remittance number Provider ID number

CENTER

Remittance number/date Provider's name/address

Medicaid Check

LEFT SIDE

Table Date on which the check was issued Remittance number Provider ID number Remittance number/date Provider's name/address

RIGHT SIDE

Dollar amount. This amount must equal the Net Total Paid Amount under the Grand Total subsection plus the total sum of the Financial Transaction section.

Section One – EFT Notification

For providers who have selected electronic funds transfer (or direct deposit), an EFT transaction is processed when the provider has claims approved during the cycle and the approved amount is greater than the recoupments, if any, scheduled for the cycle. This section indicates the amount of the EFT.

| TO: DOWNTOWN HOSPITAL | EDICAID MANAGEMENT INFORMATION SYSTEM | DATE: 08-01-2005 REMITTANCE NO: 05080100001 PROVIDER ID: 00234567 |
|--|--|---|
| 05080100001 08 DOWNTOWN HO 123 FIRST ST ANYTOWN | | |
| DOWNTOWN HOSPITAL PAYMENT IN THE ABOVE AMC | \$12000.00 DUNT WILL BE DEPOSITED VIA AN ELECTRONIC FUNDS | S TRANSFER. |
| | | |
| | | |
| | | |
| | | |

Information on the EFT Notification Page

UPPER LEFT CORNER

Provider's name (as recorded in the Medicaid files)

UPPER RIGHT CORNER

Date on which the remittance advice was issued Remittance number Provider ID number

CENTER

Remittance number/date Provider's name/address

Provider's Name – Amount transferred to the provider's account. This amount must equal the Net Total Paid Amount under the Grand Total subsection plus the total sum of the Financial Transaction section.

Section One – Summout (No Payment)

A summout is produced when the provider has no positive total payment for the cycle and, therefore, there is no disbursement of moneys.

| TO: DOWNTOWN HOSPITAL | | | |
|---------------------------------------|----------------|--------------------------|---------------------|
| NO PAYMENT | WILL BE RECEIV | /ED THIS CYCLE. SEE REMI | TTANCE FOR DETAILS. |
| DOWNTOWN H 123 FIRST ST ANYTOWN | iospital Ny | 11111 | |
| | | | |
| | | | |
| | | | |
| | | | |
| | | | |

Information on the Summout Page

UPPER LEFT CORNER

Provider Name (as recorded in Medicaid files)

UPPER RIGHT CORNER

Date on which the remittance advice was issued Remittance number Provider ID number

CENTER

Notification that no payment was made for the cycle (no claims were approved) Provider name and address

Section Two – Provider Notification

This section is used to communicate important messages to providers.

| REMITTANCE ADVICE MESSAGE TEXT *** ELECTRONIC FUNDS TRANSFER (EFT) FOR PROVIDER PAYMENTS IS NOW AVAILABLE *** PROVIDERS WHO ENROLL IN EFT WILL HAVE THEIR MEDICAID PAYMENTS DIRECTLY DEPOSITED INTO THEIR CHECKING OR SAVINGS ACCOUNT. THE EFT TRANSACTIONS WILL BE INITIATED ON WEDNESDAYS AND DUE TO NORMAL BANKING PROCEDURES, THE TRANSFERRED FUNDS MAY NOT BECOME AVAILABLE IN THE PROVIDER'S CHOSEN ACCOUNT FOR UP TO 48 HOURS AFTER TRANSFER. PLEASE CONTACT YOUR BANKING INSTITUTION REGARDING THE AVAILABILITY OF FUNDS. PLEASE NOTE THAT EFT DOES NOT WAIVE THE TWO-WEEK LAG FOR MEDICAID DISBURSEMENTS. TO ENROLL IN EFT, PROVIDERS MUST COMPLETE AN EFT ENROLLMENT FORM THAT CAN BE FOUND AT WWW.EMEDDY.ORG. CLICK ON PROVIDER ENROLLMENT FORMS WHICH CAN BE FOUND IN THE FEATURED LINKS SECTION. DETAILED INSTRUCTIONS WILL ALSO BE FOUND THERE. AFTER SENDING THE EFT ENROLLMENT FORM TO CSC, PLEASE ALLOW A MINIMUM TIME OF SIX TO EIGHT WEEKS FOR PROCESSING. DURING THIS PERIOD OF TIME YOU SHOULD REVIEW YOUR BANK STATEMENTS AND LOOK FOR AN EFT TRANSACTION IN THE AMOUNT OF \$0.01 WHICH CSC WILL SUBMIT AS A TEST. YOUR FIRST REAL EFT TRANSACTION WILL TAKE PLACE APPROXIMATELY CUR TO FIVE WEEKS LATER. IF YOU HAVE ANY QUESTIONS ABOUT THE EFT PROCESS, PLEASE CALL THE EMEDNY CALL CENTER AT 1-800-343-9000. | | 123 FIRST STREET ANYTOWN, NEW YORK | 11111 | TANCE STATEME | ETIN: PROVIE PROVIE | | ON 34567 80100001 |
|--|----------------------|---|---|-----------------------------------|---------------------------|-----------------------------|-------------------------|
| PROVIDERS WHO ENROLL IN EFT WILL HAVE THEIR MEDICAID PAYMENTS DIRECTLY DEPOSITED INTO THEIR CHECKING OR SAVINGS ACCOUNT. THE EFT TRANSACTIONS WILL BE INITIATED ON WEDNESDAYS AND DUE TO NORMAL BANKING PROCEDURES, THE TRANSFERRED FUNDS MAY NOT BECOME AVAILABLE IN THE PROVIDER'S CHOSEN ACCOUNT FOR UP TO 48 HOURS AFTER TRANSFER. PLEASE CONTACT YOUR BANKING INSTITUTION REGARDING THE AVAILABILITY OF FUNDS. PLEASE NOTE THAT EFT DOES NOT WAIVE THE TWO-WEEK LAG FOR MEDICAID DISBURSEMENTS. TO ENROLL IN EFT, PROVIDERS MUST COMPLETE AN EFT ENROLLMENT FORM THAT CAN BE FOUND AT <u>WWW.EMEDNY.ORG</u> . CLICK ON PROVIDER ENROLLMENT FORMS WHICH CAN BE FOUND IN THE FEATURED LINKS SECTION. DETAILED INSTRUCTIONS WILL ALSO BE FOUND THERE. AFTER SENDING THE EFT ENROLLMENT FORM TO CSC, PLEASE ALLOW A MINIMUM TIME OF SIX TO EIGHT WEEKS FOR PROCESSING. DURING THIS PERIOD OF TIME YOU SHOULD REVIEW YOUR BANK STATEMENTS AND LOOK FOR AN EFT TRANSACTION IN THE AMOUNT OF \$0.01 WHICH CSC WILL SUBMIT AS A TEST. YOUR FIRST REAL EFT TRANSACTION WILL TAKE PLACE APPROXIMATELY FOUR TO FIVE WEEKS LATER. | REM | /ITTANCE ADVICE MESSA | GE TEXT | | | | |
| INTO THEIR CHECKING OR SAVINGS ACCOUNT. THE EFT TRANSACTIONS WILL BE INITIATED ON WEDNESDAYS AND DUE TO NORMAL BANKING PROCEDURES, THE TRANSFERRED FUNDS MAY NOT BECOME AVAILABLE IN THE PROVIDER'S CHOSEN ACCOUNT FOR UP TO 48 HOURS AFTER TRANSFER. PLEASE CONTACT YOUR BANKING INSTITUTION REGARDING THE AVAILABILITY OF FUNDS. PLEASE NOTE THAT EFT DOES NOT WAIVE THE TWO-WEEK LAG FOR MEDICAID DISBURSEMENTS. TO ENROLL IN EFT, PROVIDERS MUST COMPLETE AN EFT ENROLLMENT FORM THAT CAN BE FOUND AT <u>WWW.EMEDNY.ORG</u> . CLICK ON PROVIDER ENROLLMENT FORMS WHICH CAN BE FOUND IN THE FEATURED LINKS SECTION. DETAILED INSTRUCTIONS WILL ALSO BE FOUND THERE. AFTER SENDING THE EFT ENROLLMENT FORM TO CSC, PLEASE ALLOW A MINIMUM TIME OF SIX TO EIGHT WEEKS FOR PROCESSING. DURING THIS PERIOD OF TIME YOU SHOULD REVIEW YOUR BANK STATEMENTS AND LOOK FOR AN EFT TRANSACTION IN THE AMOUNT OF \$0.01 WHICH CSC WILL SUBMIT AS A TEST. YOUR FIRST REAL EFT TRANSACTION WILL TAKE PLACE APPROXIMATELY FOUR TO FIVE WEEKS LATER. IF YOU HAVE ANY QUESTIONS ABOUT THE EFT PROCESS, PLEASE CALL THE EMEDNY CALL CENTER | *** El | ELECTRONIC FUNDS TRAN | NSFER (EFT) FOR | PROVIDER PAYN | IENTS IS NOW AVA | ILABLE *** | |
| PROCEDURES, THE TRANSFERRED FUNDS MAY NOT BECOME AVAILABLE IN THE PROVIDER'S CHOSEN ACCOUNT FOR UP TO 48 HOURS AFTER TRANSFER. PLEASE CONTACT YOUR BANKING INSTITUTION REGARDING THE AVAILABILITY OF FUNDS. PLEASE NOTE THAT EFT DOES NOT WAIVE THE TWO-WEEK LAG FOR MEDICAID DISBURSEMENTS. TO ENROLL IN EFT, PROVIDERS MUST COMPLETE AN EFT ENROLLMENT FORM THAT CAN BE FOUND AT WWW.EMEDNY.ORG. CLICK ON PROVIDER ENROLLMENT FORMS WHICH CAN BE FOUND IN THE FEATURED LINKS SECTION. DETAILED INSTRUCTIONS WILL ALSO BE FOUND THERE. AFTER SENDING THE EFT ENROLLMENT FORM TO CSC, PLEASE ALLOW A MINIMUM TIME OF SIX TO EIGHT WEEKS FOR PROCESSING. DURING THIS PERIOD OF TIME YOU SHOULD REVIEW YOUR BANK STATEMENTS AND LOOK FOR AN EFT TRANSACTION IN THE AMOUNT OF \$0.01 WHICH CSC WILL SUBMIT AS A TEST. YOUR FIRST REAL EFT TRANSACTION WILL TAKE PLACE APPROXIMATELY FOUR TO FIVE WEEKS LATER. | - | | | - | PAYMENTS DIRECT | LY DEPOSITED | |
| TO ENROLL IN EFT, PROVIDERS MUST COMPLETE AN EFT ENROLLMENT FORM THAT CAN BE FOUND AT <u>WWW.EMEDNY.ORG</u> . CLICK ON PROVIDER ENROLLMENT FORMS WHICH CAN BE FOUND IN THE FEATURED LINKS SECTION. DETAILED INSTRUCTIONS WILL ALSO BE FOUND THERE. AFTER SENDING THE EFT ENROLLMENT FORM TO CSC, PLEASE ALLOW A MINIMUM TIME OF SIX TO EIGHT WEEKS FOR PROCESSING. DURING THIS PERIOD OF TIME YOU SHOULD REVIEW YOUR BANK STATEMENTS AND LOOK FOR AN EFT TRANSACTION IN THE AMOUNT OF \$0.01 WHICH CSC WILL SUBMIT AS A TEST. YOUR FIRST REAL EFT TRANSACTION WILL TAKE PLACE APPROXIMATELY FOUR TO FIVE WEEKS LATER. | PROC CHOS | DCEDURES, THE TRANSFE DSEN ACCOUNT FOR UP 1 | ERRED FUNDS MA | AY NOT BECOME . ER TRANSFER. F | AVAILABLE IN THE | PROVIDER'S | |
| FOUND AT WWW.EMEDNY.ORG. CLICK ON PROVIDER ENROLLMENT FORMS WHICH CAN BE FOUND IN THE FEATURED LINKS SECTION. DETAILED INSTRUCTIONS WILL ALSO BE FOUND THERE. AFTER SENDING THE EFT ENROLLMENT FORM TO CSC, PLEASE ALLOW A MINIMUM TIME OF SIX TO EIGHT WEEKS FOR PROCESSING. DURING THIS PERIOD OF TIME YOU SHOULD REVIEW YOUR BANK STATEMENTS AND LOOK FOR AN EFT TRANSACTION IN THE AMOUNT OF \$0.01 WHICH CSC WILL SUBMIT AS A TEST. YOUR FIRST REAL EFT TRANSACTION WILL TAKE PLACE APPROXIMATELY FOUR TO FIVE WEEKS LATER. | PLEA | ASE NOTE THAT EFT DOE | S NOT WAIVE TH | E TWO-WEEK LAG | G FOR MEDICAID D | ISBURSEMENTS | S. |
| TO EIGHT WEEKS FOR PROCESSING. DURING THIS PERIOD OF TIME YOU SHOULD REVIEW YOUR BANK STATEMENTS AND LOOK FOR AN EFT TRANSACTION IN THE AMOUNT OF \$0.01 WHICH CSC WILL SUBMIT AS A TEST. YOUR FIRST REAL EFT TRANSACTION WILL TAKE PLACE APPROXIMATELY FOUR TO FIVE WEEKS LATER. IF YOU HAVE ANY QUESTIONS ABOUT THE EFT PROCESS, PLEASE CALL THE EMEDNY CALL CENTER | FOUN | JND AT WWW.EMEDNY.OF | RG. CLICK ON PR | | MENT FORMS WHIC | CH CAN BE FOUR | ND |
| | to e Youf Will | EIGHT WEEKS FOR PROC JR BANK STATEMENTS AN L SUBMIT AS A TEST. YO | ESSING. DURING ND LOOK FOR AN UR FIRST REAL E | THIS PERIOD OF | TIME YOU SHOULI | D REVIEW OF \$0.01 WHICI | |
| | | | S ABOUT THE EF | T PROCESS, PLEA | ASE CALL THE EME | DNY CALL CENT | ΓER |

Information on the Provider Notification Page

UPPER LEFT CORNER

Provider's name and address

UPPER RIGHT CORNER

Remittance page number Date on which the remittance advice was issued Cycle number

ETIN (not applicable) Name of section: **PROVIDER NOTIFICATION** Provider ID number Remittance number


<u>CENTER</u>

Message text

Section Three – Claim Detail

This section provides a listing of all new claims that were processed during the specific cycle plus claims that were previously pended and denied during the specific cycle. This section may also contain claims that pended previously.

| | | Γ | | | | ΑΙ | D | | PAGE DATE CYCLE | 02 08/01// 1458 | 05 | |
|--|--|--|--|---|------------------|--------------------------------------|--------------------|---------------|--|------------------------------|--------------|-------------------------|
| BUSI 123 F | NTOWN HOSPIT NESS OFFICE IRST STREET 'OWN, NEW YOF | | CAL ASSIST REMITT | | TITLE | ON SYS XIX) F | PROGRAM | l | etin: Inpatient Provider Remittan(Locator (| CE NO: (| | 01 |
| PATIENT <u>CONTROL NO</u> DATE | CLIENT NAMI ID NUMBER | | SERVICE DAT <u>FROM</u> THRU | ES COV'D <u>DAYS</u> RATE CODE | DAYS PAY | | COVERAGE BASE | CO-PAY | <u>OTHER INSU</u> PAID | | STATUS | ERRORS |
| CPIC1008432 05/25/05 | SMITH ZZ2222T | 04230-00000315-2-0 000000585555IH03 | 05/25/05 05/29/05 | 0 2946 | 0 C | 0 0122 | 4000.00 | 25.00 | | 0.00 0.00 | DENY | 00805 00806 |
| CPIC1088777 05/25/05 CPIC1005432 05/27/05 | TAYLOR AB12345C BOWN FF33333T | 04231-000000441-2-0 0000005865551H03 04245-000000049-2-0 000000587672IH03 | 05/25/05 05/30/05 05/27/05 05/30/05 | 0 2946 0 2946 | 0 C 0 C | 0 0195 0 0127 | 4000.00 4000.00 | 25.00 0.00 | | 0.00 0.00 0.00 0.00 | DENY DENY | 00848 00162 00848 |
| | | | | | | | | | | EVIOUS | LY PENDE | D CLAIM |
| NET AMOU NET AMOU | NT ORIGINAL CI NT ADJUSTMEN NT VOIDS NT VOIDS – AD. | ITS DENIED DENIED | 12000.00 0.00 0.00 | NUM NUM | BER OF BER OF | CLAIMS CLAIMS CLAIMS CLAIMS | S 0 S 0 | | | | | |



| 25/05 XX99999V 0000005876721H03 05/25/05 2959 C 0122 0.00 IC196969685 WELBY 04231-00000441-2-0 05/25/05 0 0 0 4000.00 25.00 0.00 IC183211677 SHEEHAN 04245-00000049-2-0 05/25/05 0 0 0 4000.00 0.00 0.00 25/05 WW66666G 0000005876721H03 05/30/05 2959 C 0296 0.00 0.00 0.00 25/05 WW66666G 0000005876721H03 05/30/05 2959 C 0296 0.00 0. | NO: 05080100001 :: 003 :ANCE STATUS :ANCE STATUS :00 PEND 00162 :00 PEND 00142 :00 PEND 00142 :00 PEND 00144 :00 VIOUSLY PENDED CLAIM | INPATIENT PROVIDER ID: 002345 REMITTANCE NO: 056 LOCATOR CD: 003 OTHER INSURANCE PAID 0.00 0.00 0.00 | CO-PAY | ROGRAM | ON SYS XIX) P MENT | | | | | | | |
|---|---|--|--------|-------------|----------------------------|----------------------------|------------------------|--|--|--------------------------------|---|--|
| CONTROL NO DATE ID NUMBER MEDICAL RECORD NUMBER FROM THRU DAYS RATE DAYS RATE DAYS PAY DAYS DRG BASE PAID C156565633 PROUST 04230-000000315-2-0 05/25/05 0 0 0 4000.00 25.00 0.00 PEND 0 C196969685 WELBY 04231-00000441-2-0 05/25/05 0 0 0 4000.00 25.00 0.00 PEND 0 C183211677 SHEEHAN 04245-000000441-2-0 05/25/05 0 0 0 4000.00 0.00 0.00 PEND 0 C183211677 SHEEHAN 04245-00000049-2-0 05/25/05 0 0 0 0.00 0.00 PEND 0 0.00 | 0.00 PEND 00162 1.00 PEND 00142 1.00 PEND 00144 1.00 PENDED CLAIM | PAID 0.00 0.00 0.00 | CO-PAY | | тот | | | | | E T | NESS OFFICE | BU 123 |
| C156565633 PROUST 04230-000000315-2-0 05/25/05 0 0 0 4000.00 25.00 0.00 PEND 0 25/05 XX99999V 0000005876721H03 05/25/05 0 0 0 4000.00 25.00 0.00 PEND 0 25/05 KK99999N 0000006876721H03 05/30/05 2959 C 0088 0.00 0.00 PEND 0 25/05 KK99999N 0000005876721H03 05/30/05 2959 C 0088 0.00 0.00 PEND 0 25/05 WW666666G 0000005876721H03 05/30/05 2959 C 0296 0.00 0.00 0.00 PEND 0 0.00 0 | 1.00 PEND 00142 1.00 PEND 00144 1.00 PEND 00144 1.00 VIOUSLY PENDED CLAIM | 0.00 0.00 | | | DAYS DRG | DAYS PAY | <u>DAYS</u> RATE | FROM | ICAL RECORD | | | CONTROL NO |
| ** = NEW PEND TOTAL AMOUNT ORIGINAL CLAIMS PEND 12000.00 NUMBER OF CLAIMS 3 NET AMOUNT ADJUSTMENTS PEND 0.00 NUMBER OF CLAIMS 0 NET AMOUNT VOIDS ADJUSTS PEND 0.00 NUMBER OF CLAIMS 0 LOCATOR 003 TOTALS – INPATIENT 0.00 NUMBER OF CLAIMS 0 0 VOIDS – ADJUSTS 0.00 NUMBER OF CLAIMS 3 0 TOTAL PENDS 12000.00 NUMBER OF CLAIMS 3 TOTAL PAID 12000.00 NUMBER OF CLAIMS 3 TOTAL DENY 12000.00 NUMBER OF CLAIMS 3 NET TOTAL PAID 12000.00 NUMBER OF CLAIMS 3 REMITTANCE TOTALS – INPATIENT 0.00 NUMBER OF CLAIMS 3 | | 0.00 | 25.00 | 4000.00 | 0122 0 0088 0 | C 0 C 0 | 2959 0 2959 0 | 05/26/05 05/25/05 05/30/05 05/25/05 | 0587672IH03 -000000441-2-0 0587672IH03 -000000049-2-0 | 00000 0423 00000 0424 | XX999999V WELBY KK99999N SHEEHAN | 25/05 C196969685 25/05 C183211677 |
| NET AMOUNT ADJUSTMENTS NET AMOUNT VOIDS NET AMOUNT VOIDS - ADJUSTSPEND PEND 0.00NUMBER OF CLAIMS NUMBER OF CLAIMS 0.000LOCATOR 003 TOTALS - INPATIENT VOIDS - ADJUSTS0.00NUMBER OF CLAIMS 00LOCATOR 003 TOTALS - INPATIENT VOIDS - ADJUSTS0.00NUMBER OF CLAIMS 00TOTAL PENDS12000.00NUMBER OF CLAIMS 33TOTAL PAID12000.00NUMBER OF CLAIMS 33TOTAL PAID12000.00NUMBER OF CLAIMS 33REMITTANCE TOTALS - INPATIENT VOIDS - ADJUSTS0.00NUMBER OF CLAIMS 33 | | | | | | | | | | | | |
| VOIDS – ADJUSTS 0.00 NUMBER OF CLAIMS 0 TOTAL PENDS 12000.00 NUMBER OF CLAIMS 3 TOTAL PAID 12000.00 NUMBER OF CLAIMS 3 TOTAL DENY 12000.00 NUMBER OF CLAIMS 3 NET TOTAL PAID 12000.00 NUMBER OF CLAIMS 3 REMITTANCE TOTALS – INPATIENT 12000.00 NUMBER OF CLAIMS 3 | | | | 0 0 | CLAIMS | BER OF BER OF | NUM NUM | 0.00 0.00 | PEND | IENTS | NT ADJUSTME NT VOIDS | NET AMO |
| VOIDS – ADJUSTS 0.00 NUMBER OF CLAIMS 0 | | | | 3 3 3 | CLAIMS CLAIMS CLAIMS | BER ÖF BER OF BER OF | NUM NUM NUM | 12000.00 12000.00 12000.00 | | INPATIEN | IDJUSTS INDS ID INY | VOIDS - TOTAL TOTAL TOTAL |
| TOTAL PENDS 12000.00 NUMBER OF CLAIMS 3 TOTAL PAID 12000.00 NUMBER OF CLAIMS 3 TOTAL DENY 12000.00 NUMBER OF CLAIMS 3 NET TOTAL PAID 12000.00 NUMBER OF CLAIMS 3 | | | | 3 3 3 | CLAIMS CLAIMS CLAIMS | BER OF BER OF BER OF | NUM NUM NUM | 12000.00 12000.00 12000.00 | | NPATIEN | IDJUSTS INDS ID INY | VOIDS - TOTAL TOTAL TOTAL |
| MEMBER ID: 00234567 0.00 NUMBER OF CLAIMS 0 YOIDS – ADJUSTS 0.00 NUMBER OF CLAIMS 0 TOTAL PENDS 12000.00 NUMBER OF CLAIMS 3 TOTAL PAID 12000.00 NUMBER OF CLAIMS 3 TOTAL DENY 12000.00 NUMBER OF CLAIMS 3 NET TOTAL PAID 12000.00 NUMBER OF CLAIMS 3 | | | | 3 3 3 | CLAIMS CLAIMS CLAIMS | BER OF BER OF BER OF | NUM NUM NUM | 12000.00 12000.00 12000.00 | | | IDJUŠTŠ INDS ID INY | VOIDS - TOTAL TOTAL TOTAL |

| | | DICAID | PAGE: DATE: CYCLE: | 05 08/01/05 1458 |
|--|--|--|--|--|
| TO: DOWNTOWN HOSPITAL BUSINESS OFFICE 123 FIRST STREET ANYTOWN, NEW YORK 11111 | | (TITLE XIX) PROGRAM | ETIN: INPATIENT GRAND TC PROVIDER REMITTAN | TALS ID: 00234567 CE NO: 05080100001 |
| REMITTANCE TOTALS – GRAND TOTALS VOIDS – ADJUSTS TOTAL PENDS TOTAL PAID TOTAL DENY NET TOTAL PAID | 0.00 12000.00 12000.00 12000.00 12000.00 | NUMBER OF CLAIMS NUMBER OF CLAIMS NUMBER OF CLAIMS NUMBER OF CLAIMS NUMBER OF CLAIMS | 0 3 3 3 3 3 | |
| | | | | |
| | | | | |
| | | | | |
| | | | | |
| | | | | |
| | | | | |
| | | | | |

General Information on the Claim Detail Pages

UPPER LEFT CORNER

Provider's name and address

UPPER RIGHT CORNER

Remittance page number Date on which the remittance advice was issued Cycle number. The cycle number should be used when calling CSC with questions about specific processed claims or payments.

ETIN (not applicable) Provider Service Classification: **INPATIENT** Provider ID number Remittance number Locator Code (providers who have more than one locator code will receive separate Claim Detail sections for each locator code)

Explanation of the Claim Detail Columns

PATIENT CONTROL NUMBER/DATE

This column indicates the Patient Control Number assigned to the patient by the hospital at the time of admission (first line) and the admission date (second line).

CLIENT NAME/ID NUMBER

This column indicates the last name of the patient (first line) and the Medicaid Client ID (second line). If an invalid Medicaid Client ID was entered in the claim form, the ID will be listed as it was submitted but no name will appear in this column.

TCN/MEDICAL RECORD NUMBER

The TCN (first line) is a unique identifier assigned to each claim.

The Medical Record Number will be indicated below the TCN in this column.

SERVICE DATES – FROM/THROUGH

The first date of service covered by the claim (From date) appears on the first line; the last date of service (Through date) appears on the second line.

COV'D (COVERED) DAYS/RATE CODE

The number of full covered days (first line) and the four-digit rate code (second line) that were entered in the claim appear under this column.

OUT DAYS/PAY TYPE

This column will show the number of outlier days, if any, and the type of payment (code) generated by the claim.

Inpatient Payment Type Codes – One of the following type codes appears in the Pay Type field on the Medicaid remittance advice and indicates the type of payment (code) generated by the claim.

| 0 | Non DRG |
|---|-------------------------------------|
| Α | Medicare Deductible/Coinsurance/LTR |
| В | Full DRG |
| С | Admission Day Claim |
| D | Short Stay |
| Ε | Outlier Only |
| F | ALC Claim |
| G | Transfer – Paid as Per Diem |
| Η | Transfer – Paid as DRG |
| Ι | Transfer – Full DRG Plus Outlier |
| J | Cost Outlier |
| Κ | DRG Paid as Inlier/Outlier Combined |
| L | Transfer – Inlier/Outlier |

TOT (TOTAL) DAYS/DRG CODE

The first line under this column indicates the number of days for which the DRG payment was made.

The DRG code assigned to the claim based on pertinent data submitted on the claim will appear below the Total Days.

COVERAGE BASE

For non-DRG hospitals, the coverage base is obtained by multiplying the hospital's rate by the number of covered days.

For DRG hospitals, this column indicates the gross DRG calculation prior to other coverage and other payments.

<u>CO-PAY</u>

The co-pay amount for which the patient is responsible and that is deducted from the claim payment appears in this column.

OTHER INSURANCE/PAID

If applicable, the amount paid by any third party insurance other than Medicare appears on the first line of this column. The second line indicates the amount paid by Medicaid for the specific claim.

<u>STATUS</u>

This column indicates the status (DENY, PAID/ADJT/VOID, PEND) of each claim line.

Denied Claims

Claims for which payment is denied will be identified by the **DENY** status. A claim may be denied for the following general reasons:

- The service rendered is not covered by the New York State Medicaid Program.
- The claim is a duplicate of a prior paid claim.
- The required Prior Approval has not been obtained.
- Information entered in the claim form is invalid or logically inconsistent.

Approved Claims

Approved claims will be identified by the statuses **PAID**, **ADJT** (adjustment), or **VOID**.

Paid Claims

The status PAID refers to **original** claims that have been approved.

Adjustments

The status ADJT refers to a claim submitted in replacement of a paid claim with the purpose of changing one or more fields. An adjustment has two components: the credit transaction (previously paid claim) and the debit transaction (adjusted claim).

Voids

The status VOID refers to a claim submitted with the purpose of canceling a previously paid claim. A void lists the credit transaction (previously paid claim) only.

Pending Claims

Claims that require further review or recycling will be identified by the **PEND** status. The following are examples of circumstances that commonly cause claims to be pended:

- New York State Medical Review required
- Procedure requires manual pricing
- No match found in the Medicaid files for certain information submitted on the claim. For example: Recipient ID, Prior Approval, or Service Authorization. These claims are recycled for a period of time during which the Medicaid files may be updated to match the information on the claim.

After manual review is completed, a match is found in the Medicaid files, or the recycling time expires, pended claims may be approved for payment or denied.

A new pend is signified by two asterisks (**). A previously pended claim is signified by one asterisk (*).

ERRORS

For claims with a DENY or PEND status, this column indicates the NYS-Medicaid edit (error) numeric code(s) that caused the claim to deny or pend. Some edit codes may also be indicated for a PAID claim. These are approved edits, which identify certain errors found in the claim and that do not prevent the claim from being approved. Up to twenty-five (25) edit codes, including approved edits, may be listed for each claim. Edit code definitions will be listed on a separate page of the remittance advice, at the end of the claim detail section.

Subtotals/Totals

Subtotals of dollar amounts and number of claims are provided as follows:

Subtotals by claim **status** appear at the end of the claim listing for each status. The subtotals are broken down by:

- Original claims
- Adjustments
- Voids
- Adjustments/voids combined

Subtotals by **service classification/locator code** combination are provided at the end of the claim detail listing for each service classification/locator code combination. These subtotals are broken down by:

- Adjustments/voids (combined)
- Pends
- Paid
- Denied
- Net total paid (for the specific combination)

Totals by **service classification** and by **member ID** are provided next to the subtotals for service classification/locator code. These totals are broken down by:

- Adjustments/voids (combined)
- Pends
- Paid
- Deny
- Net total paid (for the specific service classification)

Grand Totals for the entire provider remittance advice, which include all the provider's service classifications, appear on a separate page following the page containing the **totals** by **service classification.** The grand total is broken down by:

- Adjustments/voids (combined)
- Pends
- Paid
- Deny
- Net total paid (entire remittance)

Section Four

This section has two subsections:

- Financial Transactions
- Accounts Receivable

Financial Transactions

The Financial Transactions subsection lists all the recoupments that were applied to the provider during the specific cycle. If there is no recoupment activity, this subsection is not produced.

| TO: DOWNTOWN HOSPITAL BUSINESS OFFICE 123 FIRST STREET ANYTOWN, NEW YORK 11111 | MEDICAL ASSISTANCE (TITLE XIX) PROGRAM REMITTANCE STATEMENT | PAGE 07 DATE 08/01/05 CYCLE 1458 ETIN: FINANCIAL TRANSACTIONS PROVIDER ID: 00234567 REMITTANCE NO: 05080100001 |
|---|--|--|
| FCN 200505060236547 | FINANCIAL FISCAL REASON CODE TRANS TYPE XXX RECOUPMENT REASON DESCRIPTION 08 | DATE AMOUNT 3 01 05 \$\$.\$\$ |
| NET FINANCIAL AMOUNT | \$\$\$.\$\$ NUMBER OF FINANCIAL TRANS | SACTIONS XXX |
| | | |
| | | |
| | | |
| | | |
| | | |

Explanation of the Financial Transactions Columns

FCN (Financial Control Number)

This is a unique identifier assigned to each financial transaction.

FINANCIAL REASON CODE

This code is for DOH/CSC use only; it has no relevance to providers. It identifies the reason for the recoupment.

FISCAL TRANSACTION TYPE

This is the description of the Financial Reason Code. For example: Third Party Recovery.

DATE

The date on which the recoupment was applied. Since all the recoupments listed on this page pertain to the current cycle, all the recoupments will have the same date.

AMOUNT

The dollar amount corresponding to the particular fiscal transaction. This amount is deducted from the provider's total payment for the cycle.

Totals

The total dollar amount of the financial transactions (**Net Financial Transaction Amount**) and the total number of transactions (**Number of Financial Transactions**) appear below the last line of the transaction detail list.

The Net Financial Transaction Amount added to the Claim Detail-Grand Total must equal the Medicaid Check or EFT amounts.

Accounts Receivable

This subsection displays the original amount of each of the outstanding Financial Transactions and their current balance after the cycle recoupments were applied. If there are no outstanding negative balances, this section is not produced.

| TO: DOWNTOWN HOSPITAL BUSINESS OFFICE 123 FIRST STREET ANYTOWN, NEW YORK 11111 | MEDICAL AS RE | | ICAID | ETIN: ACCOL M PROVI | 08 08/01/05 1458 JNTS RECEIVABLE DER ID: 00234567 TANCE NO: 05080100001 |
|---|------------------------------------|------------------------------------|----------------------------|---------------------------|--|
| REASON CODE DESCRIPTION | ORIG BAL \$XXX.XX- \$XXX.XX- | CURR BAL \$XXX.XX- \$XXX.XX- | RECOUP %/AMT 999 999 | | |
| | | | | | |
| TOTAL AMOUNT DUE THE STATE \$XXX. | xx | | | | |
| | | | | | |
| | | | | | |
| | | | | | |
| | | | | | |
| | | | | | |
| | | | | | |
| | | | | | |
| | | | | | |
| | | | | | |
| | | | | | |
| | | | | | |
| | | | | | |

Explanation of the Accounts Receivable Columns

If a provider has negative balances of different natures (for example, the result of adjustments/voids; the result of retro-adjustments, etc.) or negative balances created at different times, each negative balance will be listed on a different line.

REASON CODE DESCRIPTION

This is the description of the Financial Reason Code. For example: Third Party Recovery.

ORIGINAL BALANCE

The original amount (or starting balance) for any particular financial reason.

CURRENT BALANCE

The current amount owed to Medicaid (after the cycle recoupments, if any, were applied). This balance may be equal to or less than the original balance.

RECOUPMENT % AMOUNT

The deduction (recoupment) scheduled for each cycle.

Total Amount Due the State

This amount is the sum of all the **Current Balances** listed above.

Section Five – Edit Descriptions

The last section of the Remittance Advice features the description of each of the edit codes (including approved codes) failed by the claims listed in Section Three. The codes are listed in ascending numeric order.

| | | PAGE 06 DATE 08/01/05 CYCLE 1458 |
|--|--|--|
| TO: DOWNTOWN HOSPITAL BUSINESS OFFICE 123 FIRST STREET ANYTOWN, NEW YORK 11111 | MEDICAL ASSISTANCE (TITLE XIX) PROGRAM REMITTANCE STATEMENT | ETIN: INPATIENT EDIT DESCRIPTIONS PROVIDER ID: 00234567 REMITTANCE NO: 05080100001 |
| THE FOLLOWING IS A DESCRIPTION OF THE 00142 RECIPIENT YOB NOT EQUAL TO FI 00144 RECIPIENT SEX NOT EQUAL TO FI 00162 RECIPIENT INELIGIBLE ON DATE C 00805 MEDICARE CO-INS / LTR DAYS PR 00806 CO-INSURANCE AND LTR DAYS GI 00848 THIRD PARTY DAYS NOT EQUAL T | LE DF SERVICE ESENT-TOTAL MDCR DAYS BLANK REATER THAN PART-A DAYS | IS REMITTANCE: |
| | | |
| | | |
| | | |
| | | |
| | | |
| | | |
| | | |

Appendix A – Edit Information and Explanations

Providers who perform reconciliation of pended or denied claims should visit the Edit/ Error Knowledge Base located on <u>www.emedny.org</u> to find explanations for denied or pended claims. This document provides valuable detailed information about what corrective action may be needed to resolve unpaid claims.

If you wish to research denied/pended claims by eMedNY Edit number, please follow the procedures below.

If you are receiving a paper remittance, the eMedNY Edit Number is reported in the last column of the remittance statement (titled ERRORS) where the denied and pended claims are detailed. At the end of each paper remittance, the edits that claims have failed for any given remittance are listed in numeric order along with a description of the reason.

If a provider needs more detailed information about the reason for denial or pending of a claim, visit the Edit/Error Knowledge Base for potential causes and detailed solutions for each eMedNY edit. Visit <u>www.emedny.org</u> and follow this path:

- ✓ Select NYHIPAADESK from the menu
- ✓ Click on Edit/Error Knowledgebase
- ✓ Under Edit Search Tool, click on Edit Drilldown Presented In Numeric Ranges
- ✓ Select the numeric edit range for the edit in question
- ✓ Select the specific edit number you are seeking information about

If you wish to research denied/pended claims by HIPAA Claim Adjustment Reason Code and Remittance Advice Remark Code, please follow the procedures below.

If you are receiving an electronic remittance, the HIPAA remittance advice provides Claim Adjustment Reason Codes and the Remittance Advice Remark Codes to explain claim denials. (Please see the eMedNY Companion Guides for the 835 or 820 remittance located at <u>www.emedny.org</u> for the placement of these codes within the remittance file.)

If a provider is seeking further explanation about the reason for denial or pending of a claim, visit the Edit Mapping Crosswalk located at <u>www.emedny.org</u>. This crosswalk will assist a provider to determine the eMedNY edit for any given HIPAA adjustment reason code and remittance advice remark code combination.

To get to the crosswalk, go to <u>www.emedny.org</u> and follow this path:

- ✓ Select NYHIPAADESK from the menu
- ✓ Click on **Crosswalks**
- ✓ Click on Edit Mapping for 835 in the Order of Reason Code

Once you have determined the eMedNY edit number, more detailed information about the reason for denial or pending of a claim can be found in the Edit/Error Knowledge Base. Visit <u>www.emedny.org</u> and follow this path:

- ✓ Select NYHIPAADESK from the menu
- ✓ Click on Edit/Error Knowledgebase
- ✓ Under "Edit Search Tool", click on Edit Drilldown Presented In Numeric Ranges
- ✓ Select the numeric edit range for the edit in question
- ✓ Select the specific edit number you are seeking information about

Below are direct links to the explanations on the Edit/Error Knowledge Base for some of the most common inpatient edits:

Edit 00782 For acute DRG claims the discharge date must be after the end date of service

- Edit 00784 Subsequent DRG Bills Must Be After The Threshold Date
- Edit 00785 Alternate Level care (ALC) Claims Require an ALC Date
- Edit 00789 Statement From date Not Equal to Admission date for DRG Claim
- Edit 00790 Days Less Than Threshold in Inlier period and patient Discharged In Outlier Period
- Edit 00791 DRG Equals 470- Grouper Was Unable To Determine A Valid DRG
- Edit 00793 Part A Days With Medicaid Days Not Allowed One DRG Claims
- Edit 00795 Claim Does Not Qualify As A Cost Outlier
- Edit 00808 Patient Has Already Met Medicare Deductible- Review Medicare Data

Edit 00843 Calculated Payment Amount less than Zero

- Edit 00847 Billing For Deductible But No Medicare Days Present
- Edit 00848 Total Third Party Covered and Noncovered Days must equal Total Days in the Billing Period
- Edit 00850 Medicare-A Co-Insurance Amount Present/Co-Insurance Days Missing

Appendix B – Sterilization Consent Form – DSS-3134

A Sterilization Consent Form, DSS-3134, must be completed for each sterilization procedure. **No other form can be used in place of the DSS-3134.** A supply of these forms, available in English and in Spanish [DSS-3134(S)], can be obtained from:

New York State Department of Health Corning Tower - Room 2029 Empire State Plaza Albany, New York 12237

For electronic claim submissions, the completed and signed DSS-3134 [or DSS-31234(S)] must be kept in the patient's file. If upon audit and examination, it is found that the consent form is not present or is defective, the Department will recoup any and all payments associated with the sterilization procedure.

When completing the DSS-3134, please follow the guidelines below:

- Be certain that the form is completed so it can be read easily. An illegible or altered form is unacceptable. Also, the persons completing the form should check to see that all five copies are legible.
- Each required field or blank must be completed in order to ensure payment.
- If a woman is not currently Medicaid eligible at the time she signs the DSS-3134 [or 3134(S)] form but becomes eligible prior to the procedure and if she is 21 years of age when the form was signed, the 30 day waiting period starts from the date the DSS form was signed regardless of the date the woman becomes Medicaid eligible.

A sample Sterilization Consent Form and step-by-step instructions follow on the next pages.

Inpatient Hospital Billing Guidelines: Appendix B

| STERILIZATION CONSENT FORM HOSPITAL/CLI | 1. NIC | | |
|--|------------------------|---|-----------------------------------|
| | | | |
| NOTICE: YOUR DECISION AT ANY TIME NO WITHHOLDING OF ANY BENEFITS | | S OR PROJECTS RECEIVING FEDERAL FUNDS. | |
| | | | |
| | | | |
| ■ CONSENT TO STERILIZATION | | STATEMENT OF PERSON OBT | |
| I have asked for and received information from 2. When I first | | Before 13. name of individ | signed the |
| (doctor or clinic) | | consent form, I explained to him/her th | ne nature of the sterilization |
| the information, I was told that the decision completely up to me. I was told that I could | | operation <u>14</u> , th a final and irreversible procedure and | e fact that it is intended to be |
| sterilized. If I decide not to be sterilized, my | | benefits associated with it. | the discomonis, risks and |
| fect my right to future care or treatment. I will | | I counseled the individual to be | |
| benefits from programs receiving Federal funds Medicaid that I am now getting or for which I may | | methods of birth control are available we plained that sterilization is different because | |
| I UNDERSTAND THAT THE STERILIZATION | N MUST BE CON- | I informed the individual to be sterilized | that his/her consent can be |
| SIDERED PERMANENT AND NOT REVERSIBL THAT I DO NOT WANT TO BECOME PREGNAN | | withdrawn at any time and that he/she will any benefits provided by Federal funds. | not lose any health services or |
| OR FATHER CHILDREN. | NI, BEAR CHILDREN | To the best of my knowledge and belief the | individual to be sterilized is at |
| I was told about those temporary methods | | least 21 years old and appears mentally of | |
| are available and could be provided to me whe bear or father a child in the future. I have | | and voluntarily requested to appears to understand the nature and | |
| natives and chosen to be sterilized. | | cedure. | |
| I understand that I will be sterilized by an | operation known as | 15. Signature of person obtaining consent | |
| a <u>3.</u> . The discomfor associated with the operation have been expla | ained to me. All my | | |
| questions have been answered to my satisfaction. | | Facili | ty |
| I understand that the operation will not be thirty days after I sign this form. I understand | | <u>16.</u> | s |
| mind at any time and that my decision at | any time not to be | ■ PHYSICIAN'S STATE | EMENT |
| sterilized will not result in the withholding or medical services provided by federally funded prog | | Shortly before I performed a sterilization op | |
| I am at least 21 years of age and was born on | 4 | on18 | |
| Month Day Year | | Name of individual to be sterilized 18. (Con't), I explained to him/he | Date of sterilization |
| I,5. of my own free will to be sterilized by | , hereby consent | sterilization operation 19. | , The fact that |
| of my own free will to be sterilized by | 6. | specify type of operation | |
| | (doctor) | it is intended to be a final and irre discomforts, risks and benefits associated w | |
| by a method called 7. | . My consent expires | I counseled the individual to be | sterilized that alternative |
| 180 days from the date of my signature below. | | methods of birth control are available we plained that sterilization is different because | |
| I also consent to the release of this form and o | other medical records | I informed the individual to be sterilized | |
| about the operation to: Representatives of the Department of Health, Edu | cation, and Welfare or | withdrawn at any time and that he/she will i | not lose any health services or |
| Employees of programs or projects funded but only for determining if Federal laws were obser | by the Department | benefits provided by Federal funds. To the best of my knowledge and belief the | individual to be sterilized is at |
| I have received a copy of this form. | iveu. | least 21 years old and appears mentally of | competent. He/She knowingly |
| 8 Date: | 0 | and voluntarily requested to be sterilized an nature and consequences of the pro- cedure | |
| <u> </u> | h Day Year | (Instructions for use of alternative final para | |
| 10. You are requested to supply the following | information but it is | below except in the case of premature del | |
| You are requested to supply the following not required: | mornation, but it is | surgery where the sterilization is performe date of the individual's | |
| Race and ethnicity designation (please check) | | date of the individual's consent form. In those cases, the se | 3 |
| □₁American Indian or □₃Blank (not c | of Hispanic origin) | be used. Cross out the paragraph which is | not used.) |
| Alaska Native D ₄ Hispanic | of Hispanic origin) | At least thirty days have passed dividual's signature on this consent | |
| 2 | | sterilization was performed. | |
| ■ INTERPRETER'S STATEMENT | | (2) This sterilization was performed less hours after the date of the indiv | |
| If an interpreter is provided to assist the individ I have translated the information and advice | | consent form because of the following | g circumstances (check ap- |
| the individual to be sterilized by the person obtaining | ng this consent. | plicable box and fill in information requested |): |
| I have also read him/her the consent form in explained its contents to him/her. To the best of | | 1 Premature delivery 20. 22. Individual's expected date of delivery: | 21. |
| belief he/she understood this explanation. | or my knowledge and | 2 Emergency abdominal surgery: | 23. |
| 12. | | (describe circumstances):24. | 23.(Con't) |
| Interpreter Da | ate | Physician | 25 |
| | | Date | 25. |
| | | 1 | |
| | | | |

THE FOLLOWING MUST BE COMPLETED FOR STERILIZATIONS PERFORMED IN NEW YORK CITY WITNESS CERTIFICATION

| I, <u>26.</u> do certify that on <u>27.</u> , 19 | I was present while the counselor read and | | | | | | |
|---|--|------------------|--|--|--|--|--|
| explained the consent form to 28. and saw the patient sign the consent form in his/her own handwriting. | | | | | | | |
| (patient's name) | | | | | | | |
| SIGNATURE OF WITNESS | TITLE | DATE | | | | | |
| SIGNATURE OF WITNESS | | DATE | | | | | |
| X 29. | 30. | 31. | | | | | |
| REAFFIRMATION (to be signed by the patient on admission for S | Sterilization) | | | | | | |
| I certify that I have carefully considered all the information, advic | | | | | | | |
| I have decided that I still want to be sterilized by the procedure n | oted in the original consent form, and I hereby affirn | n that decision. | | | | | |
| SIGNATURE OF PATIENT | DATE SIGNATURE OF WITNESS | DATE | | | | | |
| X 32. | 33. X 34. | 35. | | | | | |

DISTRIBUTION: 1 - Medical Record File 2 - Hospital Claim 3 - Surgeon Claim 4 - Anesthesiologist Claim 5 - Patient

Field-by-Field Instructions for Completing the Sterilization Consent Form – DSS-3134 and 3134(S)

Patient Identification

Field 1

Enter the patient's name, Medicaid ID number, and chart number; name of hospital or clinic is optional.

Consent To Sterilization

Field 2

Enter the name of the individual or clinic obtaining consent. If the sterilization is to be performed in New York City, the physician who performs the sterilization (24) cannot obtain the consent.

Field 3

Enter the name of sterilization procedure to be performed.

Field 4

Enter the patient's date of birth. Check to see that the patient is at least 21 years old. If the patient is not 21 on the date consent is given (9), Medicaid will not pay for the sterilization.

Field 5

Enter the patient's name.

Field 6

Enter the name of doctor who will probably perform the sterilization. It is understood that this might not be the doctor who eventually performs the sterilization (24).

Field 7

Enter the name of sterilization procedure.

Field 8

The patient must sign the form.

Field 9

Enter the date of patient's signature. This is the date on which the consent was obtained. The sterilization procedure must be performed no less than 30 days nor more than 180 days from this date, except in instances of premature delivery (20, 21), or emergency abdominal surgery (22, 23) when at least 72 hours (three days) must have elapsed.

Field 10

Completion of the race and ethnicity designation is optional.

Interpreter's Statement

Field 11

If the person to be sterilized does not understand the language of the consent form, the services of an interpreter will be required. Enter the language employed.

Field 12

The interpreter must sign and date the form.

Statement of Person Obtaining Consent.

Field 13

Enter the patient's name.

Field 14

Enter the name of the sterilization operation.

Field 15

The person who obtained consent from the patient must sign and date the form. If the sterilization is to be performed in New York City, this person cannot be the operating physician (24).

Field 16

Enter the name and address of the facility with which the person who obtained the consent is associated. This may be a clinic, hospital, Midwife's, or physician's office.

Physician's Statement

The physician should complete and date this form after the sterilization procedure is performed.

Field 17

Enter the patient's name.

Field 18

Enter the date the sterilization procedure was performed.

Field 19

Enter the name of the sterilization procedure.

Instructions for Use of Alternative Final Paragraphs

If the sterilization was performed at least 30 days from the date of consent (9), then cross out the second paragraph and sign (24) and date (25) the consent form.

If less than 30 days but more than 72 hours has elapsed from the date of consent as a consequence of either premature delivery or emergency abdominal surgery, proceed as follows:

Field 20

If the sterilization was scheduled to be performed in conjunction with delivery but the delivery was premature, occurring within the 30-day waiting period, check box one and (21) enter the expected date of delivery.

Field 21

If the patient was scheduled to be sterilized but within the 30-day waiting period required emergency abdominal surgery and the sterilization was performed at that time, then check box two and (23) describe the circumstances.

Field 24

The physician who performed the sterilization must sign and date the form.

Field 25

The date of the physician's signature should indicate that the physician's statement was signed after the procedure was performed, that is, on the day of or a day subsequent to the sterilization.

For Sterilizations Performed In New York City

New York City local law requires the presence of a witness chosen by the patient when the patient consents to sterilization. In addition, upon admission for sterilization, in New York City, the patient is required to review his/her decision to be sterilized and to reaffirm that decision in writing.

Witness Certification

Field 26

Enter the name of the witness to the consent to sterilization.

Field 27

Enter the date the witness observed the consent to sterilization. This date will be the same date of consent to sterilization (9).

Field 28

Enter the patient's name.

Field 29

The witness must sign the form.

Field 30

Enter the title, if any, of the witness.

Field 31

Enter the date of witness's signature.

Reaffirmation

Field 32

The patient must sign the form.

Field 33

Enter the date of the patient's signature. This date should be shortly prior to or same as date of sterilization in field 18.

Field 34

The witness must sign the form for reaffirmation. This witness need not be the same person whose signature appears in field 29.

Field 35

Enter the date of witness's signature.

Appendix C – Acknowledgment of Receipt of Hysterectomy Information Form – DSS-3113

An Acknowledgment of Receipt of Hysterectomy Information Form, DSS-3113, must be completed for each hysterectomy procedure. **No other form can be used in place of the DSS-3113.** A supply of these forms, available in English and in Spanish, can be obtained from:

New York State Department of Health Corning Tower - Room 2029 Empire State Plaza Albany, New York 12237

For electronic claim submissions, the completed and signed DSS-3113 must be kept in the patient's file. If upon audit and examination, it is found that the acknowledgment of hysterectomy form is not present or is defective, the Department will recoup any and all payments associated with the hysterectomy procedure.

When completing the DSS-3113, please follow the guidelines below:

- Be certain that the form is completed so it can be read easily. An illegible or altered form is unacceptable.
- Each required field or blank must be completed in order to ensure payment.

A sample Hysterectomy Consent Form and step-by-step instructions follow on the next pages.

| DSS-3113 (Rev. 4/84) | | | |
|--|---------------------------------|---|--|
| | | EIPT OF HYSTERECTOMY INFO | RMATION |
| (NYS MEDICAID I | PROGRA | | |
| EITHER PART I OR PART II MUST BE COM | PLETED | 1. RECIPIENT ID NO. | 2. SURGEON'S NAME |
| Part I: RECIPIENT'S ACKNOWLEDGE | MENT STA | TEMENT AND SURGEON'S CERTIF | ICATION |
| RECIF | PIENT'S AC | KNOWLEDGEMENT STATEMENT | |
| make it impossible for me to become pro The reason for performing the hystered | egnant or bea comy and the | , that the hysterectomy to be performed. AME) r children. I understand that a hysterecton discomforts, risks and benefits associated n answered to my satisfaction prior to the s | ny is a permanent operation. with the hysterectomy have |
| 4. RECIPIENT OR REPRESENTATIVE SIGNATURE | 5. DATE | 6. INTERPRETER'S SIGNATURE (If required) |) 7. DATE |
| X | | | |
| | SURGE | ON'S CERTIFICATION | |
| | | ntioned recipient is solely for medical indic isons, that is, for rendering the recipien | |
| | | 8. SURGEON'S SIGNATURE | 9. DATE |
| | | x | |
| | | | |
| Part II: WAIVER OF ACKNOWLEDGE | MENT AND | SURGEON'S CERTIFICATION | |
| hysterectomy was not primarily or seco incapable of reproducing. I did not obta | ndarily for far in Acknowled | was solely for n ENT NAME) nily planning reasons, that is, for renderir gement of Receipt of Hysterectomy inform k the appropriate statement and describ | ng the recipient permanently ation from her and have her |
| 11 1. She was sterile prior to the (briefly describe the cause | | | |
| 12 2. The hysterectomy was per not possible. (briefly description) | | ife threatening emergency in which pr e of the emergency) | ior acknowledgement was |
| | | e time the hysterectomy was performe ske her permanently incapable of repro | |
| | | 14. SURGEON'S SIGNATURE | 15. DATE |
| | | x | |

DISTRIBUTION: File patient's medical record; hospital submit with claim for payment; surgeon and anesthesiologist submit with claims for payment; patient

Field-by-Field Instructions for Completing Acknowledgement Receipt of Hysterectomy Information Form – DSS-3113

Either Part I or Part II must be completed, depending on the circumstances of the operation. In all cases, Fields 1 and 2 must be completed.

Field 1

Enter the recipient's Medicaid ID number.

Field 2

Enter the surgeon's name.

Part I: Recipient's Acknowledgement Statement and Surgeon's Certification

This part must be signed and dated by the recipient or her representative unless one of the following situations exists:

- The recipient was sterile prior to performance of the hysterectomy;
- The hysterectomy was performed in a life-threatening emergency in which prior acknowledgment was not possible; or
- The patient was not a Medicaid recipient on the day the hysterectomy was performed.

Field 3

Enter the recipient's name.

Field 4

The recipient or her representative must sign the form.

Field 5

Enter the date of signature.

Field 6

If applicable, the interpreter must sign the form.

Field 7

If applicable, enter the date of interpreter's signature.

Field 8

The surgeon who performed or will perform the hysterectomy must sign the form to certify that the procedure was for medical necessity and not primarily for family planning purposes.

Field 9

Enter the date of the surgeon's signature.

Part II: Waiver of Acknowledgment

The surgeon who performs the hysterectomy must complete this Part of the claim form if Part I, the recipient's Acknowledgment Statement, has not been completed for one of the reasons noted above. This part need not be completed before the hysterectomy is performed.

Field 10

Enter the recipient's name.

Field 11

If the recipient's acknowledgment was **not** obtained because she was sterile prior to performance of the hysterectomy, check this box and briefly describe the cause of sterility, e.g., postmenopausal. This waiver may apply to cases in which the woman was not a Medicaid recipient at the time the hysterectomy was performed.

Field 12

If the recipient's Acknowledgment was **not** obtained because the hysterectomy was performed in a life-threatening emergency in which prior acknowledgment was not possible, check this box and briefly describe the nature of the emergency. This waiver may apply to cases in which the woman was not a Medicaid recipient at the time the hysterectomy was performed.

Field 13

If the patient's Acknowledgment was **not** obtained because she was not a Medicaid recipient at the time a hysterectomy was performed, but the performing surgeon did inform her before the procedure that the hysterectomy would make her permanently incapable of reproducing, check this box.

Field 14

The surgeon who performed the hysterectomy must sign the form to certify that the procedure was for medical necessity and not primarily or secondarily for family planning purposes and that one of the conditions indicated in Fields 11, 12, and 13 existed.

Field 15

Enter the date of the surgeon's signature.

Appendix D – INPATIENT GLOSSARY OF TERMS

| Adjustment/Replacement | An adjustment transaction is submitted to replace a previously paid claim. |
|---------------------------------------|--|
| Admission Day Claim | Admission Day claims are submitted to receive some form of payment in lieu of the DRG payment, which cannot be made until the patient is discharged. Admission Day claims must be adjusted as a DRG claim within 90 days of the payment. |
| Admission Type | Indicates the type of admission, e. g. emergency, urgent, elective, and newborn. |
| ALC | ALC – Alternate Level of Care (not acute care level). |
| Capital Add-on | A set rate amount added to payment of DRG inlier claims for capital expenses. The amount is added after the calculation of the DRG payment. |
| CAS | Claim Adjustment Segment of an electronic HIPAA claim where other payer payment information is reported. |
| Co Payment (Medicaid) | Amount due from the patient that is automatically deducted from the claim. |
| Co Insurance Days | Medicare covered days at a Co-insurance rate. |
| Companion Guide | A document that provides detailed instructions for submitting HIPAA-compliant transactions to NY Medicaid. Companion Guides are located at <u>www.emedny.org</u> , select NYHIPAADESK, then select Companion Guides and Sample Files. |
| Condition Code | Code used to identify conditions relating to a claim. Medicaid uses conditions codes to report day outliers, cost outliers, family planning, abortion/sterilization codes and co-pay exemption. |
| Cost Outlier | Cost outlier claims can occur when the cost of the hospital stay is much higher than the normal DRG payment would reimburse. |
| Cost Per Discharge | The base rate used in the calculation of a DRG claim. |
| Day Outlier | Days that are beyond the high trim point for the assigned DRG. |
| Delay Reason Code/90 Day Indicator | A code that defines one of the valid reasons for submitting a claim after 90 days from the discharge date (DRG claims) or the through date of service (per diem claims). |

| DRG | Diagnosis Related Group – A code assigned to a |
|-------------------------|--|
| | claim based on diagnosis, procedures and other |
| | claim information. |
| Edit (Edit Number) | A NYS Medicaid reason for a claim to be denied |
| | and/or pended. The associated Edit number and |
| | reason are detailed on a provider's paper |
| | remittance statement. |
| ePACES | electronic Provider Assisted Claim Entry System |
| | - A web-based application that allows enrolled |
| | providers to submit and receive electronic claims, |
| | claim status request and responses and eligibility |
| | requests and responses. |
| GME | Graduate Medical Expense - Payments made to |
| | cover the GME expenses related to an Inpatient |
| | stay on behalf of a Medicaid recipient enrolled in |
| | a Medicaid Managed Care plan on the Date of |
| | Admission. |
| Grouper | System used to assign a DRG code based on |
| | diagnosis, procedure and other claim information. |
| High Trim Point | Same as threshold. Maximum number of days a |
| | patient is expected to be hospitalized for the |
| | assigned DRG. |
| HIPAA 835 Transaction | The name given to the format of a HIPAA- |
| | compliant electronic remittance statement. |
| HIPAA 837 Institutional | The name given to the accepted format for |
| | HIPAA-compliant electronic claim submissions for |
| | institutional services. |
| Inlier | Days less that the high trim point for the assigned DRG. |
| IPRO | IPRO - Island Peer Review Organization grants |
| | prior approval for certain types of inpatient stays. |
| Low Trim Point | Minimum number of days a patient is expected to |
| | be hospitalized for the assigned DRG. |
| LTR Days | Medicare covered days at a Life Time Reserved |
| _ | rate. |
| Non-DRG | Claim processed as a per diem claim. |
| NYHIPAADESK | Section of the eMedNY website that contains |
| | information related to electronic transactions for |
| | NYS Medicaid. |
| Occurrence Codes | Code defining a significant event relating to a |
| | claim. Submitted on DRG claims to indicate |
| | alternate level of care portions of the hospital |
| | stay. |
| Occurrence Span | Dates of a significant event relating to a claim. |
| | Submitted on DRG claims to indicate dates (from |

| | through) for alternate level of care portions of the hospital stay. |
|--------------------------|--|
| Off Line Payment | Special claims payment processing that occurs outside of systems claims processing. |
| Outlier | Days after the high trim point for the assigned DRG. |
| Pass Days | Claims where the patient was admitted to the same hospital twice for the same diagnosis and the admission date of the second stay was close to the discharge date of the first stay. |
| Patient Control Number | Number assigned by a provider to track and reconcile adjudicated claims. |
| Patient Status | Status of the patient as of the through date of service on a claim. |
| Per Diem | A claim paid at a single daily rate amount. |
| Rate Code | Assigned by OHIP to facilitate correct payment of claims. |
| Revenue Code | Code that identifies a specific accommodation, ancillary service or billing calculation. Required for inpatient claims. Consult the UB-92 manual or its successor UB-04 for an appropriate code. Consult the 837 Institutional Supplemental Guide at <u>www.emedny.org</u> for Medicaid business rules. |
| Service Intensity Weight | A weighting factor assigned to each DRG. Used in the payment calculation. |
| Short Stay | A hospital stay that is less number of days for the minimum (low trim point) for the assigned DRG. |
| Spend Down | A monthly amount a patient must contribute to his/her medical expenses to be qualified as Medicaid eligible. |
| Stay Denied Date | Date on which hospital peer review deems the hospital stay as not acute. |
| Surplus | An amount a patient must contribute toward the hospital bill. |
| Swing Bed | A hospital bed that can be billed as acute care or at a nursing home level if approved by DOH. |
| Third Party | A Payer other than Medicare and Medicaid. |
| Threshold | Same as high trim point. The threshold is the number of days a patient is expected to be hospitalized based on the DRG code assigned. |
| Type of Bill | A code describing the type of facility where services were rendered. |
| Value Code | A Value Code is a qualifier submitted on a claim to define data that follows in the billing record |

| | such as a rate code. |
|------|---|
| Void | A Void is submitted to negate a previously paid |
| | claim. |