# NEW YORK STATE MEDICAID PROGRAM

# **BRIDGES TO HEALTH WAIVER**

UB-04 BILLING GUIDELINES

# **TABLE OF CONTENTS**

Section I – Purpose Statement	3
Section II – Claims Submission	4
Electronic Claims	5
Paper Claims	9
Billing Instructions for Bridges to Health Waiver	

Section III – Remittance Advice	
Electronic Remittance Advice	
Paper Remittance Advice	

# **Section I – Purpose Statement**

The purpose of this document is to assist the provider community in understanding and complying with the New York State Medicaid (NYS Medicaid) requirements and expectations for:

- Billing and submitting claims.
- Interpreting and using the information returned in the Medicaid Remittance Advice.

This document is customized for Bridges to Health Waiver providers and should be used as an instructional as well as a reference tool.

# **Section II – Claims Submission**

Bridges to Health Waiver providers can submit their claims to NYS Medicaid in electronic or paper formats.

Providers are required to submit an Electronic/Paper Transmitter Identification Number (ETIN) Application and a Certification Statement before submitting claims to NYS Medicaid. Certification Statements remain in effect and apply to all claims until superseded by another properly executed Certification Statement. You will be asked to update your Certification Statement on an annual basis. You will be provided with renewal information when your Certification Statement is near expiration.

# **Pre-requirements for the Submission of Claims**

Before submitting claims to NYS Medicaid, all providers need the following:

- An ETIN
- A Certification Statement

#### ETIN

This is a submitter identifier issued by the eMedNY Contractor. All providers are required to have an active ETIN on file with the eMedNY Contractor prior to the submission of claims. ETINs may be issued to an individual provider or a provider group (if they are direct billers) and to service bureaus or clearinghouses.

The ETIN application is available at www.emedny.org by clicking on the link to the web page below:

Provider Enrollment Forms

#### **Certification Statement**

All providers, either direct billers or those who bill through a service bureau or clearinghouse, must file a notarized Certification Statement with NYS Medicaid for each ETIN used for billing.

The Certification Statement is good for one year, after which it needs to be renewed for billing continuity under a specific ETIN. Failure to renew the Certification Statement for a specific ETIN will result in claim rejection.

The Certification Statement is available on the third page of the ETIN application at www.emedny.org or can be accessed by clicking on the link above.

# **Electronic Claims**

Pursuant to the Health Insurance Portability and Accountability Act (HIPAA), Public Law 104-191, which was signed into law August 12, 1996, the NYS Medicaid Program adopted the HIPAA-compliant transactions as the sole acceptable format for electronic claim submission, effective November 2003.

Bridges to Health Waiver providers who choose to submit their Medicaid claims electronically are required to use the HIPAA 837 Institutional (837I) transaction. In addition to this document, direct billers may also refer to the sources listed below to comply with the NYS Medicaid requirements.

- HIPAA 837I Implementation Guide (IG) explains the proper use of the 837I standards and program specifications. This document is available at <a href="http://www.wpc-edi.com/hipaa">www.wpc-edi.com/hipaa</a>.
- NYS Medicaid 837I Companion Guide (CG) is a subset of the IG which provides specific instructions on the NYS Medicaid requirements for the 837I transaction.
- NYS Medicaid Technical Supplementary Companion Guide provides technical information needed to successfully transmit and receive electronic data. Some of the topics put forth in this CG are testing requirements, error report information, and communication specifications.

These documents are available at www.emedny.org by clicking on the link to the web page below:

# eMedNY Companion Guides and Sample Files

# **Pre-requirements for the Submission of Electronic Claims**

In addition to an ETIN and a Certification Statement, providers need the following before submitting claims to NYS Medicaid:

- A User ID and Password
- A Trading Partner Agreement
- Testing

## **User ID and Password**

Electronic submitters need a user ID and password to access the NYS Medicaid eMedNY system through one of the communication methods available. The user ID and password are issued to the submitter at the time of enrollment in one of the communication methods. The method used to apply for a user ID varies depending on the communication method chosen by the provider. For example: An ePACES user ID is assigned systematically via email while an FTP user ID is assigned after the submission of a Security Packet B.

## **Trading Partner Agreement**

This document addresses certain requirements applicable to the electronic exchange of information and data associated with health care transactions.

The NYS Medicaid Trading Partner Agreement is available at www.emedny.org by clicking on the link to the web page below:

# **Provider Enrollment Forms**

#### Testing

Direct billers (either individual providers or service bureaus/clearinghouses that bill for multiple providers) are encouraged to submit production tests to CSC before they start submitting Medicaid claims for the first time after enrollment or any time they update their systems or start using a new system. This testing will assist providers in identifying errors in their system and allow for corrections before they submit actual claims.

Information and instructions regarding testing are available at www.emedny.org by clicking on the link to the web page below:

eMedNY Companion Guides and Sample Files

# **Communication Methods**

The following communication methods are available for submission of electronic claims to NYS Medicaid:

- ePACES
- eMedNY eXchange
- FTP
- CPU to CPU
- eMedNY Gateway

#### ePACES

NYS Medicaid provides ePACES, a HIPAA-compliant web-based application that is customized for specific transactions, including the 837I. ePACES, which is provided free of charge, is ideal for providers with small-to-medium claim volume.

The requirements for using ePACES include:

- An ETIN and Certification Statement should be obtained prior to enrollment
- Internet Explorer 4.01 and above or Netscape 4.7 and above
- Internet browser that supports 128-bit encryption and cookies
- Minimum connection speed of 56K
- An accessible email address

The following transactions can be submitted via ePACES:

- 270/271 Eligibility Benefit Inquiry and Response
- 276/277 Claim Status Request and Response
- 278 Prior Approval/Prior Authorization/Service Authorization Request and Response
- 837 Dental, Professional, and Institutional Claims

To take advantage of ePACES, providers need to follow an enrollment process. Additional enrollment information is available at www.emedny.org by clicking on the link to the web page below:

# Self Help

#### eMedNY eXchange

The eMedNY eXchange works like email; users are assigned an inbox and they are able to send and receive transaction files in an email-like fashion. Transaction files are attached and sent to eMedNY for processing and the responses are delivered to the user's inbox so they can be detached and saved on the user's computer. For security reasons, the eMedNY eXchange is accessible only through the eMedNY website www.emedny.org.

The eMedNY eXchange only accepts HIPAA-compliant transactions.

Access to the eMedNY eXchange is obtained through an enrollment process. To enroll in eXchange, you first must complete enrollment in ePACES and at least one login attempt must be successful.

#### FTP

File Transfer Protocol (FTP) is the standard process for batch authorization transmissions. FTP allows users to transfer files from their computer to another computer. FTP is strictly a dial-up connection.

FTP access is obtained through an enrollment process. To obtain a user name and a password, you must complete and return a Security Packet B. The Security Packet B is available at www.emedny.org by clicking on the link to the web page below:

Provider Enrollment Forms

#### **CPU to CPU**

This method consists of a direct connection between the submitter and the processor and is most suited for high volume submitters. For additional information regarding this access method, contact the eMedNY Call Center at 800-343-9000.

#### eMedNY Gateway

This is a dial-up access method. It requires the use of the user ID assigned at the time of enrollment and a password. eMedNY Gateway access is obtained through an enrollment process. To acquire a user name and a password, you must complete and return a Security Packet B. The Security Packet B is available at www.emedny.org by clicking on the link to the web page below:

## **Provider Enrollment Forms**

Note: For questions regarding ePACES, eXchange, FTP, CPU to CPU or eMedNY Gateway connections, call the eMedNY Call Center at 800-343-9000.

# **Paper Claims**

Bridges to Health Waiver providers who choose to submit their claims on paper forms must use the Centers for Medicare & Medicaid Services (CMS) standard **UB-04** claim form. To view the UB-04 claim form please click on the link provided below. The displayed claim form is a sample and the information it contains is for illustration purposes only.

#### Bridges to Health Waiver – UB-04 Sample Claim

An ETIN and a Certification Statement are required to submit paper claims. Providers who have a valid ETIN for the submission of electronic claims do not need an additional ETIN for paper submissions. The ETIN and the associated certification qualify the provider to submit in both electronic and paper formats.

# **General Instructions for Completing Paper Claims**

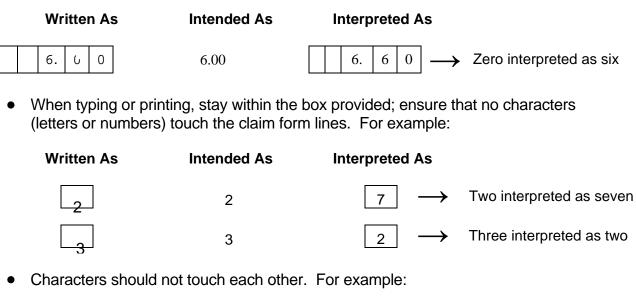
Since the information entered on the claim form is captured via an automated data collection process (imaging), it is imperative that it be legible and placed appropriately in the required fields. The following guidelines will help ensure the accuracy of the imaging output:

- All information should be typed or printed.
- Alpha characters (letters) should be capitalized.
- Numbers should be written as close to the example below as possible:

1 2 3 4 5 6 7 8 9 0

• Circles (the letter O, the number 0) must be closed.

• Avoid unfinished characters. For example:



Written As	Intended As	Interpreted As		
2	23	illegible $\longrightarrow$	Entry cannot be interpreted properly	

- Do not write between lines.
- Do not use arrows or quotation marks to duplicate information.
- Do not use the dollar sign (\$) to indicate dollar amounts; do not use commas to separate thousands. For example, three thousand should be entered as 3000, not as 3,000.
- For writing, it is best to use a felt tip pen with a fine point. Avoid ballpoint pens that skip; do not use pencils, highlighters, or markers. Only blue or black ink is acceptable.
- If entering information through a computer, ensure that all information is aligned properly, and that the printer ink is dark enough to provide clear legibility.
- Do not submit claim forms with corrections, such as information written over correction fluid or crossed out information. If mistakes are made, a new form should be used.
- Separate forms using perforations; do not cut the edges.
- Do not fold the claim forms.

• Do not use adhesive labels (for example for address); do not place stickers on the form.

The address for submitting claim forms is:

# COMPUTER SCIENCES CORPORATION P.O. Box 4601 Rensselaer, NY 12144-4601

# **UB-04 Claim Form**

To view the UB-04 claim form please click on the link provided below. The displayed claim form is a sample and the information it contains is for illustration purposes only.

# Bridges to Health Waiver – UB-04 Sample Claim

#### General Information About the UB-04 Form

The UB-04 CMS-1450 is a CMS standard form; therefore CSC does not supply it. The form can be obtained from any of the national suppliers.

The UB-04 Manual (National Uniform Billing Data Element Specifications as Developed by the National Uniform Billing Committee – Current Revision) should be used in conjunction with this Provider Billing Guideline as a reference for the preparation of claims to be submitted to NYS Medicaid. The UB-04 manual is available at www.nubc.org.

Form Locators in this manual for which no instruction has been provided have no Medicaid application. These Form Locators are ignored when the claim is processed.

# **Billing Instructions for Bridges to Health Waiver**

This subsection of the Billing Guidelines covers the specific NYS Medicaid billing requirements for Bridges to Health Waiver providers. Although the instructions that follow are based on the UB-04 paper claim form, they are also intended as a guideline for electronic billers who should refer to these instructions for finding out what information they need to provide in their claims, what codes they need to use, etc.

It is important that providers adhere to the instructions outlined below. Claims that do not conform to the eMedNY requirements as described throughout this document may be rejected, pended, or denied.

# Field-by-Field (UB-04) Instructions

# PROVIDER NAME, ADDRESS, AND TELEPHONE NUMBER (Form Locator 1)

Enter the billing provider's name and address, using the following rules for submitting the ZIP code:

- Paper claim submissions: Enter the 5 digit ZIP code or the ZIP plus four.
- **Electronic claim submissions:** Enter the 9 digit ZIP code.

Note: It is the responsibility of the provider to notify Medicaid of any change of address or other pertinent information within 15 days of the change. For information on where to direct address change requests, please refer to Information for All Providers, Inquiry section, which can be found on the web page for this manual.

## PATIENT CONTROL NO. (Form Locator 3a)

For record-keeping purposes, the provider may choose to identify a patient by using an account/patient control number. This field can accommodate up to 30 alphanumeric characters. If an account/patient control number is indicated on the claim form, the first 20 characters will be returned on the paper Remittance Advice. Using an account/patient control number can be helpful for locating accounts when there is a question on patient identification.

# TYPE OF BILL (Form Locator 4)

Completion of this field is required for all provider types. All entries in this field must contain three digits. Each digit identifies a different category as follows:

- 1<sup>st</sup> Digit Type of Facility
- 2<sup>nd</sup> Digit Bill Classification
- 3<sup>rd</sup> Digit Frequency

#### Type of Facility

Enter the value **3** (Home Health) as the first digit of this field. The source of this code is the UB-04 Manual, Form Locator 4, Type of Facility category.

#### **Bill Classification**

Enter the value **4** (Other) as the second digit of this field. The source of this code is the UB-04 Manual, Form Locator 4, Bill Classification (Except Clinics and Special Facilities) category.

#### Example:



#### Frequency - Adjustment/Void Code

The third position of this field identifies whether the claim is an original, a replacement (adjustment), or a void.

• If submitting an original claim, enter the value **0** in the third position of this field.

4 TYPE OF BILL
34 <b>0</b>

• If submitting an adjustment (replacement) to a previously paid claim, enter the value **7** in the third position of this field.

Example:

4 TYPE OF BILL
347

• If submitting a void to a previously paid claim, enter the value **8** in the third position of this field.

Example:

4 TYPE OF BILL
34 <b>8</b>

# STATEMENT COVERS PERIOD FROM/THROUGH (Form Locator 6)

Enter the date(s) of service claimed in accordance with the instructions provided below.

- When billing for one date of service, enter the date in the FROM box. The THROUGH box may contain the same date or may be left blank.
- When billing for multiple dates of service for the same rate code, enter the first service date of the billing period in the FROM box and the last service date in the THROUGH box. The FROM/THROUGH dates must be in the same calendar month. Instructions for billing multiple dates of service are provided below in Form Locators 42 47.

• When billing for monthly rates, only one date of service can be billed per claim form. Enter the date in the FROM box. The THROUGH box may contain the same date or may be left blank.

Dates must be entered in the format MMDDYYYY.

#### Notes:

- The provider's remittance statement will only contain the date of service in the "FROM" box with the total number of units for the sum of all dates of service reported below. Providers who receive an electronic 835 remittance will receive only the claim level dates of service (from and through) as reported on the incoming claim transaction.
- Claims must be submitted within 90 days of the earliest date (FROM date) entered in this field unless acceptable circumstances for the delay can be documented. For more information about billing claims over 90 days from the earliest date of service, refer to Information for All Providers, General Billing section, which can be found on the web page for this manual.

#### PATIENT NAME (Form Locator 8 – Line b)

Enter the patient's last name followed by the first name.

#### BIRTHDATE (Form Locator 10)

Enter the patient's birth date. The birth date must be in the format MMDDYYYY.

Example:

Mary Brandon was born on March 5, 1975.

10 BIRTHDATE	
03051975	

#### SEX (Form Locator 11)

Enter **M** for male or **F** for female to indicate the patient's sex.

#### ADMISSION (Form Locators 12-15)

Leave all fields blank.

# STAT [PATIENT STATUS] (Form Locator 17)

This field is used to indicate the specific condition or status of the patient as of the last date of service indicated in Form Locator 6. Select the appropriate code (**except for 43 and 65**) from the UB-04 Manual.

# **CONDITION CODES (Form Locators 18–28)**

Leave all fields blank.

## OCCURRENCE CODE/DATE (Form Locators 31-34)

NYS Medicaid uses Occurrence Codes to report **Accident Code**. This field has two components: **Code** and **Date**; both are required when applicable.

#### Code

If applicable, enter the appropriate Accident Code to indicate whether the service rendered to the patient was for a condition resulting from an accident or crime. Select the code from the UB-04 Manual, Form Locators 31-34, Accident Related Codes.

#### Date

If an entry was made under Code, enter the date when the accident occurred in the format MMDDYY.

#### VALUE CODES (Form Locators 39-41)

NYS Medicaid uses Value Codes to report the following information:

- Locator Code (required: see notes for conditions)
- Rate Code (required)
- Medicare Information (only if applicable)
- Other Insurance Payment (only if applicable)
- Patient Participation/Spend-down (only if applicable)

Value Codes have two components: Code and Amount. The **Code** component is used to indicate the type of information reported. The **Amount** component is used to enter the information itself. Both components are required for each entry.

## Locator Code - Value Code 61

Locator codes are assigned to the provider for each service address registered at the time of enrollment in the Medicaid program or at anytime, afterwards, that a new location is added.

## Value Code

Code **61** should be used to indicate that a Locator Code is entered under Amount.


#### Value Amount

Entry must contain three digits and must be placed to the left of the dollars/cents delimiter.

Locator codes 001 and 002 are for administrative use only and are not to be entered in this field. The entry may be 003 or a higher locator code. Enter the locator code that corresponds to the address where the service was performed.

The example below illustrates a correct Locator Code entry.

## Example:



# Notes:

- Until NPI implementation by NYS Medicaid, the Locator Code field must be completed on both 837I electronic transactions and on UB- 04 paper claim submissions. After NPI implementation, the Locator Code field is only required for UB-04 paper claim submissions.
- The provider is reminded of the obligation to notify Medicaid of all service locations as well as changes to any of them. For information on where to direct Locator Code updates, refer to Information for All Providers, Inquiry section on the web page for this manual.

#### Rate Code - Value Code 24

Rates are established by the Department of Health and other State agencies. At the time of enrollment in Medicaid, providers receive notification of the rate codes and rate amounts assigned to their category of service. Any time that rate codes or amounts change, providers also receive notification from the Department of Health.

#### Value Code


Code 24 should be used to indicate that a rate code is entered under Amount.

#### Value Amount

Enter the rate code that applies to the service rendered. The four-digit rate code must be entered to the left of the dollars/cents delimiter.

The example below illustrates a correct Rate Code entry.

#### Example:



## Medicare Information (See Value Codes Below)

If the patient is also a Medicare beneficiary, it is the responsibility of the provider to determine whether the service being billed for is covered by the patient's Medicare coverage. If the service is covered or if the provider does not know if the service is covered, the provider must first submit a claim to Medicare, as Medicaid is always the payer of last resort.

#### Value Code

- If applicable, enter the appropriate code from the UB-04 manual, Form Locator 39-41 to indicate that one (or more) of the following items is entered under Amount.
  - ► Medicare Deductible A1 or B1
  - ► Medicare Co-insurance A2 or B2
  - ► Medicare Co-payment A7 or B7
- Enter code A3 or B3 to indicate that the Medicare Payment is entered under Amount.

# Note: The line (A or B) assigned to Medicare in Form Locator 50 determines the choice of codes <u>AX</u> or <u>BX</u>.

#### Value Amount

- Enter the corresponding amount for each value code entered.
- Enter the amount that Medicare actually paid for the service. If Medicare denied payment or if the provider knows that the service would not be covered by Medicare, or has received a previous denial of payment for the same service, enter 0.00. Proof of denial of payment must be maintained in the patient's billing record.

## Other Insurance Payment – Value Code A3 or B3

If the patient has insurance other than Medicare, it is the responsibility of the provider to determine whether the service being billed for is covered by the patient's Other Insurance carrier. If the service is covered or if the provider does not know if the service is covered, the provider must first submit a claim to the Other Insurance carrier, as Medicaid is always the payer of last resort.

#### Value Code

If applicable, code **A3 or B3** should be used to indicate that the amount paid by an insurance carrier other than Medicare is entered under Amount. The line (A or B) assigned to the Insurance Carrier in Form Locator 50 determines the choice of codes <u>**A**</u>3 or <u>**B**</u>3.

#### Value Amount


Enter the actual amount paid by the other insurance carrier. If the other insurance carrier denied payment enter 0.00. Proof of denial of payment must be maintained in the patient's billing record. Zeroes must also be entered in this field if any of the following situations apply:

- Prior to billing the insurance company, the provider knows that the service will not be covered because:
  - ► The provider has had a previous denial for payment for the service from the particular insurance policy. However, the provider should be aware that the service should be billed if the insurance policy changes. Proof of denials must be maintained in the patient's billing record. Prior claims denied due to deductibles not being met are not to be counted as denials for subsequent billings.
  - In very limited situations the Local Department of Social Services (LDSS) has advised the provider to zero-fill the Other Insurance payment for the same type of service. This communication should be documented in the client's billing record.

- The provider bills the insurance company and receives a rejection because:
  - ► The service is not covered; or
  - ► The deductible has not been met.
- The provider cannot directly bill the insurance carrier and the policyholder is either unavailable or uncooperative in submitting claims to the insurance company. In these cases the LDSS must be notified prior to zero-filling. The LDSS has subrogation rights enabling it to complete claim forms on behalf of uncooperative policyholders who do not pay the provider for the services. The LDSS can direct the insurance company to pay the provider directly for the service whether or not the provider participates with the insurance plan. The provider should contact the third-party worker in the LDSS whenever he/she encounters policyholders who are uncooperative in paying for covered services received by their dependents who are on Medicaid. In other cases providers will be instructed to zero-fill the Other Insurance payment in the Medicaid claim and the LDSS will retroactively pursue the third-party resource.
- The patient or an absent parent collects the insurance benefits and fails to submit payment to the provider. The LDSS must be notified so that sanctions and/or legal action can be brought against the patient or absent parent.
- The provider is instructed to zero-fill by the LDSS for circumstances not listed above.

The following example illustrates a correct Other Insurance Payment entry.

#### Example:



#### Patient Participation (Spend Down) - Value Code 31

Some patients of the Bridges to Health Waiver services do not become eligible for Medicaid until they pay an overage or monthly amount (spend-down) toward the cost of their medical care.

#### Value Code


If applicable, enter code **31** to indicate that the patient's spend-down participation is entered under Amount.

#### Value Amount

Enter the spend-down amount paid by the patient.

The following example illustrates a correct Patient Participation entry.

Example:



# REV. CD. [REVENUE CODE] (Form Locator 42)

Revenue Codes identify specific accommodations, ancillary services, or billing calculations.

NYS Medicaid uses Revenue Codes to report the following information:

- Total Amount Charged
- Units

#### **Total Charges**

Use Revenue Code **0001** to indicate that total charges for the services being claimed in the form are entered in Form Locator 47.

#### Units

Use an appropriate Revenue Code from the UB-04 manual to indicate that the units of service are entered in Form Locator 46.

Note: If the number of service lines (dates of service) exceed the number of lines that can be accommodated on a single UB-04 form, another claim form must be entirely completed. Medicaid cannot process additional claim lines without all the required information. Each claim form will be processed as a unique claim document and must contain only one Total Charges 0001 Revenue Code. Multipaged documents cannot be accepted either.

# SERV. DATE (Form Locator 45)

The date recorded for a provided service is determined by the service rate type. B2H Waiver Program services typically have rate types for monthly, daily, hourly and 15 minutes. What follows are the rules for completing the SERV. DATE field:

Services furnished on a monthly basis are submitted using a date of service of the first day of the month following the service provision. For example, Health Care Integrator (HCI) services rendered during January are billed using February 1<sup>st</sup>.

Services rendered during a transfer month on the 1st half-month basis are billed using a date of service of the first day of the month following the service provision. Services rendered during a transfer month on the 2nd half monthly basis are billed using the second day of the month following the provision of services. For example, HCI services provided by the new HCIA during the last half of January are billed using February 2nd.

Services rendered on a daily, hourly or 15 minute basis are submitted using the actual date the service was provided. For example, if Skill Building is provided on January 14<sup>th,</sup> then that day is used as the date of service.

Enter the service date corresponding to each iteration of a revenue code other than 0001. The dates entered here must be contained within the billing period (FROM/THROUGH) in Form Locator 6. Note: If multiple dates of service for the same rate code are reported on multiple lines of the claim form, providers should be aware that the only date of service reported on the provider's remittance statement will be the date of service reported in FL 6 (the from date)

#### SERV. UNITS (Form Locator 46)

If billing for more than one unit of service, enter the number of units on the same line where a Revenue Code other than Revenue Code 0001 was entered in Form Locator 42. For determining the number of units, follow the guidelines below.

If the rate is based on increments, such as one-hour of service, enter the units that reflect the total Bridges to Health Waiver service time being claimed. The following are the Bridges To Health rate codes with their associated descriptions and unit assignments. Providers must only bill the rate codes that have been assigned to their provider files by NYSDOH. What follows is a list of all the B2H rate codes:

For Bridges To Health Waiver monthly rate codes, the date of service should be as follows:

• Regular Full Month - Rate Codes 1300, 1327, 1354: The date of service must be the first day of the month subsequent to the month in which the services were rendered.

- Enrollment Month (Rate Codes 1301, 1328, 1355): For network development and other case-related activities during initial enrollment period. Billed only one time per child.
- HCIA Transfer from Original HCIA (Rate Codes 1302, 1329, 1356):
  - The date of service must be the first day of the month subsequent to the month in which the services were rendered.
  - ► For case transfers from original HCIA, the number of days assigned must be greater than or equal to11 days but less than 21 days.
- HCIA Transfer to a New HCIA (Rate Codes 1303, 1330, 1357):
  - The date of service must be the second day of the month, subsequent to the month in which the services were rendered.
  - ► For case transfers to another HCIA, the number of days assigned must be greater than or equal to 11 days but less than 21 days.
- Hospitalization Occurrence from 1-10 days (Rate Codes 1304, 1331, 1358):
  - The date of service must be the first day of the month subsequent to the month in which the services were rendered.
  - The number of days hospitalized must be greater than or equal to 1 day but less than or equal to 10 days.
- Hospitalization Occurrence from 11-30 days (Rate Codes 1305, 1332, 1359):
  - The date of service must be the first day of the month subsequent to the month in which the services were rendered.
  - The number of days hospitalized must be greater than or equal to 11 but less than or equal to 30.

The following rate codes must be billed according to the units below. The number of units must be entered in FL 46 Service Units:

Service	Rate Codes	Description	Units
Family Caregiver	1306 SED	Individual rate	Per 15 minutes
Supports and Services	1333 DD		
	1360 MedF		
Family Caregiver	1307 SED	Group rate	Per 15 minutes
Supports and Services	1334 DD		
	1361 MedF		
Skill Building	1308 SED	Individual rate	Per 15 minutes
	1335 DD		
	1362 MedF		
Skill Building	1309 SED	Group rate	Per 15 minutes
	1336 DD		
	1363 MedF		
Day Habilitation	1310 SED	Individual rate	Per hour
	1337 DD		
	1364 MedF		
Day Habilitation	1311 SED	Group rate	Per hour
	1338 DD		
	1365 MedF		
Special Needs	1312 SED	Individual rate	Per 15 minutes
Community Advocacy	1339 DD		
and Support	1366 MedF		
Special Needs	1313 SED	Group rate	Per 15 minutes
Community Advocacy	1340 DD		
and Support	1367 MedF		
Prevocational Services	1314 SED	Individual rate	Per hour
	1341 DD		
	1368 MedF		
Prevocational Services	1315 SED	Group rate	Per hour
	1342 DD		
	1369 MedF		
Supported Employment	1316 SED	Individual rate	Per 15 minutes
	1343 DD		
	1370 MedF		
Planned Respite	1317 SED	Less than full day	Per 15 minutes
	1344 DD	rate	
	1371 MedF		
Planned Respite	1318 SED	Full day rate	Per day
	1345 DD		
	1372 MedF		

Crisis Avoidance,	1319 SED	Individual rate	Per 15 minutes
Management and	1346 DD		
Training	1373 MedF		
Crisis Avoidance,	1320 SED	Group rate –	Per 15 minutes
Management and	1347 DD	charged for each child	
Training	1374 MedF	in the group	
Immediate Crisis	1321 SED	Individual rate	Per 15 minutes
Response Services	1348 DD		
	1375 MedF		
Intensive In-home	1322 SED	Individual rate	Per 15 minutes
Supports and Services	1349 DD		
	1376 MedF		
Crisis Respite	1323 SED	Less than full day	Per 15 minutes
	1350 DD	rate	
	1377 MedF		
Crisis Respite	1324 SED	Full day rate	Per day
	1351 DD		
	1378 MedF		
Adaptive and Assistive	1325 SED	Submit the full	Units must be
Equipment	1352 DD	amount charged in	blank
	1379 MedF	FL 47 Total	
		Charges	
Accessibility	1326 SED	Submit the full	Units must be
Modifications	1353 DD	amount charged in	blank
	1380 MedF	FL 47 Total	
		Charges	

# TOTAL CHARGES (Form Locator 47)

Enter the total amount charged for the service(s) rendered on the lines corresponding to Revenue Code 0001 in Form Locator 42 (total charge for all lines billed) and for any other Revenue Code (individual charges for that one line). Both sections of the field (dollars and cents) must be completed; if the charges contain no cents, enter **00** in the cents box.

# Example:

42 REV CD	43 DESCRIPTION	44 HCPCS / RATE / HIPPS CODE	45 SERV. DATE	46 SERV. UNITS	47 TOTAL CHARGES	48 NON-COVE RED CHARGES	49
0001					640.00	-	
0240			03012007	8	320.00	•	
0240			03022007	8	320.00	<del>.</del>	

If billing for multiple units, the total charges should equal the number of units entered in Form Locator 46 multiplied by the rate amount. If no units were reported in Form Locator 46, the total charges should equal the rate amount.

# PAYER NAME (Form Locator 50 A, B, C)

This field identifies the payer(s) responsible for the claim payment. The field lines (A, B, and C) are devised to indicate primary (A), secondary (B), and tertiary (C) responsibility for claim payment.

For NYS Medicaid billing, payers are classified into three main categories: Medicare, Commercial (any insurance other than Medicare), and Medicaid. **Medicaid is always the payer of last resort**. Complete this field in accordance with the following instructions.

#### **Direct Medicaid Claim**

If Medicaid is the only payer, enter the word Medicaid on line A of this field. Leave lines B and C blank.

#### **Medicare/Medicaid Claim**

If the patient has Medicare coverage:

- Enter the word **Medicare** on line A of this field.
- Enter the word **Medicaid** on line B of this field.
- Leave line C blank.

#### **Commercial Insurance/Medicaid Claim**

If the patient has insurance coverage other than Medicare,

- Enter the name of the **Insurance Carrier** on line A of this field.
- Enter the word **Medicaid** on line B of this field.
- Leave Line C blank.

#### Medicare/Commercial/Medicaid Claim

If the patient is covered by Medicare and one or more commercial insurance carriers,

- Enter the word **Medicare** on line A of this field.
- Enter the name of the other **Insurance Carrier** on line B of this field.
- Enter the word **Medicaid** on line C of this field.

# NPI (Form Locator 56)

Leave this field blank.

#### OTHER PRV ID [Other Provider ID] (Form Locator 57)

The Medicaid Provider ID number is the eight-digit identification number assigned to providers at the time of enrollment in the Medicaid program.

Enter the Medicaid Provider ID number on the same line (A, B, or C) that matches the line assigned to Medicaid in Form Locator 50. If the provider's Medicaid ID number is entered in lines B or C, the lines above the Medicaid ID number must contain either the provider's ID for the other payer(s) or the word **NONE**.

#### **INSURED'S UNIQUE ID (Form Locator 60)**

Enter the patient's Medicaid Client ID number. Medicaid Client ID numbers are assigned by the State of New York and are composed of eight characters in the format AANNNNA, where A = alpha character and N = numeric character.

#### Example: AB12345C

The Medicaid Client ID should be entered on the same line (A, B, or C) that matches the line assigned to Medicaid in Form Locators 50 and 57. If the patient's Medicaid Client ID number is entered on lines B or C, the lines above the Medicaid ID number must contain either the patient's ID for the other payer(s) or the word **NONE**.

#### TREATMENT AUTHORIZATION CODES (Form Locator 63)

Leave this field blank.

#### DOCUMENT CONTROL NUMBER (Form Locator 64 A. B. C)

# Leave this field blank when submitting an original claim or a resubmission of a denied claim.

If submitting an **Adjustment (Replacement)** or a **Void** to a previously paid claim, this field must be used to enter the **Transaction Control Number (TCN)** assigned to the claim to be adjusted or voided. The TCN is the claim identifier and is listed in the Remittance Advice. If a TCN is entered in this field, the third position of Form Locator 4, Type of Bill, must be 7 or 8.

The TCN must be entered in the line (A, B, or C) that matches the line assigned to Medicaid in Form Locators 50 and 57. If the TCN is entered in lines B or C, the word **NONE** must be written on the line(s) **above** the TCN line.

#### Adjustments

An adjustment is submitted to correct one or more fields of a previously paid claim. Any field, except the Provider ID number or the Patient's Medicaid ID number, can be adjusted. The adjustment must be submitted in a new claim form (copy of the original form is unacceptable) and all applicable fields must be completed. An adjustment is identified by the value 7 in the third position of Form Locator 4, Type of Bill, and the claim to be adjusted is identified by the TCN entered in this field (Form Locator 64). Adjustments cause the correction of the adjusted information in the claim history records as well as the cancellation of the original claim payment and the re-pricing of the claim based on the adjusted information.

#### Voids

A void is submitted to nullify a paid claim. The void must be submitted in a new claim form (copy of the original form is unacceptable) and all applicable fields must be completed. A void is identified by the value 8 in the third position of Form Locator 4, Type of Bill, and the claim to be voided is identified by the TCN entered in this field (Form Locator 64).

Voids cause the cancellation of the original claim history records and payment.

## UNTITLED [PRINCIPAL DIAGNOSIS CODE] (Form Locator 67)

Using the International Classification of Diseases, Ninth Edition, Clinical Modification (ICD-9-CM) coding system, enter the appropriate code that describes the main condition or symptom of the patient. The ICD-9-CM code must be entered exactly as it is listed in the manual. The remaining Form Locators labeled A – Q may be used to indicate secondary diagnosis information.

Example:

## Note: Three-digit diagnosis codes will be accepted only when the category has no subcategories.

#### Example:

267	<ul> <li>Ascorbic Acid Deficiency</li> </ul>	_	Acceptable to Med
268	<ul> <li>Vitamin D Deficiency</li> </ul>	_	Not acceptable to I

dicaid - Not acceptable to Medicaid

(no subcategories) (subcategories exist)

Acceptable Diagnosis Codes:	267
	268

268.0 268.1

#### **OTHER (Form Locator 78)**

Leave this field blank.

# **Section III – Remittance Advice**

The purpose of this section is to familiarize the provider with the design and contents of the Remittance Advice.

eMedNY produces remittance advices on a weekly (processing cycle) basis. Weekly remittance advices contain the following information:

- A listing of all **claims** (identified by several pieces of information as submitted on the claim) that have entered the computerized processing system during the corresponding cycle.
- The **status** of each claim (deny/paid/pend) after processing.
- The eMedNY edits (errors) failed by pending or denied claims.
- **Subtotals** (by category, status, locator code, and member ID) and **grand totals** of claims and dollar amounts.
- Other financial information such as recoupments, negative balances, etc.

The remittance advice, in addition to showing a record of claim transactions, can assist providers in identifying and correcting billing errors and plays an important role in the communication between the provider and the eMedNY Contractor for resolving billing or processing issues.

Remittance advices are available in electronic and paper formats.

# **Electronic Remittance Advice**

The electronic HIPAA 835 transaction (Remittance Advice) is available via the eMedNY eXchange or FTP. To request the electronic remittance advice (835), providers must complete the Electronic Remittance Request Form, which is available at www.emedny.org by clicking on the link to the web page below:

# **Provider Enrollment Forms**

For additional information, providers may also call the eMedNY Call Center at 800-343-9000.

The NYS Medicaid Companion Guides for the 835 transaction are available at www.emedny.org by clicking on the link to the web page below:

#### eMedNY Companion Guides and Sample Files

Providers who submit claims under multiple ETINs receive a separate 835 for each ETIN and a separate check for each 835. Also, any 835 transaction can contain a maximum of ten thousand (10,000) claim lines; any overflow will generate a separate 835 and a separate check.

Providers with multiple ETINs who choose to receive the 835 electronic remittance advice may elect to receive the status of paper claim submissions and state-submitted adjustments/voids in the 835 format. The request must be submitted using the Electronic Remittance Request Form located at <u>www.emedny.org</u>. If this option is chosen, no paper remittance will be produced and the status of claims will appear on the electronic 835 remittance advice for the ETIN indicated on the request form. Retro-adjustment information is also sent in the 835 transaction format. Pending claims do not appear in the 835 transaction; they are listed in the Supplemental file, which will be sent along with the 835 transaction for any processing cycle that produces pends.

Note: Providers with only one ETIN who elect to receive an electronic remittance will have the status of any claims submitted via paper forms and state-submitted adjustments/voids reported on that electronic remittance.

# **Paper Remittance Advice**

Remittance advices are also available on paper. Providers who bill electronically but do not specifically request to receive the 835 transaction are sent paper remittance advices.

# **Remittance Sorts**

The default sort for the paper remittance advice is:

Claim Status (denied, paid, pending) - Patient ID - TCN

Providers can request other sort patterns that may better suit their accounting systems. The additional sorts available are as follows:

- TCN Claim Status Patient ID Date of Service
- Patient ID Claim Status TCN
- Date of Service Claim Status Patient ID

To request a sort pattern other than the default, providers must complete the Paper Remittance Sort Request Form, which is available at www.emedny.org by clicking on the link to the web page below:

Provider Enrollment Forms

For additional information, providers may also call the eMedNY Call Center at 800-343-9000.

# **Remittance Advice Format**

The remittance advice is composed of five sections as described below.

- Section One may be one of the following:
  - Medicaid Check
  - ► Notice of Electronic Funds Transfer
  - Summout (no claims paid)
- Section Two: Provider Notification (special messages)
- Section Three: Claim Detail
- Section Four:
  - ► Financial Transactions (recoupments)
  - ► Accounts Receivable (cumulative financial information)
- Section Five: Edit (Error) Description

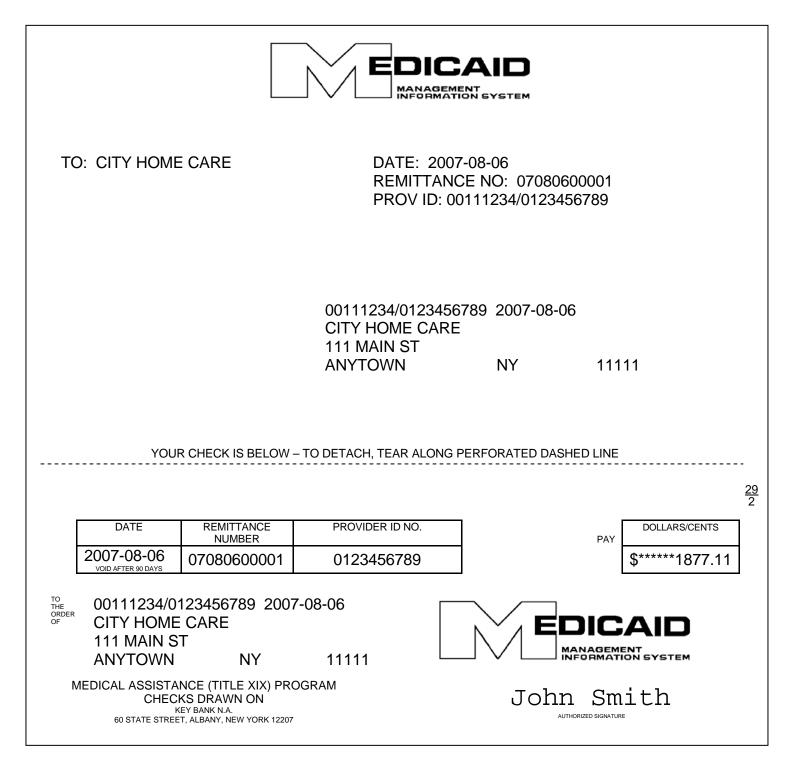
# **Explanation of Remittance Advice Sections**

The next pages present a sample of each section of the remittance advice for Bridges to Health Waiver providers followed by an explanation of the elements contained in the section.

The information displayed in the remittance advice samples is for illustration purposes only. The following information applies to a remittance advice with the default sort pattern.

#### **Section One – Medicaid Check**

For providers who have selected to be paid by check, a Medicaid check is issued when the provider has claims approved for the cycle and the approved amount is greater than the recoupments, if any, scheduled for the cycle. This section contains the check stub and the actual Medicaid check (payment).



# Check Stub Information

#### UPPER LEFT CORNER

Provider's name (as recorded in the Medicaid files)

# **UPPER RIGHT CORNER**

Date on which the remittance advice was issued Remittance number \*PROV ID: This field will contain the Medicaid Provider ID and the NPI (if applicable)

# **CENTER**

\*Medicaid Provider ID/NPI/Date Provider's name/Address

## Medicaid Check

## LEFT SIDE

Table

Date on which the check was issued Remittance number \*Provider ID No.: This field will contain the NPI **or** the Medicaid Provider ID (if applicable)

\*Medicaid Provider ID/NPI/Date: This field will contain the Medicaid Provider ID and the NPI (if applicable) Provider's name/Address

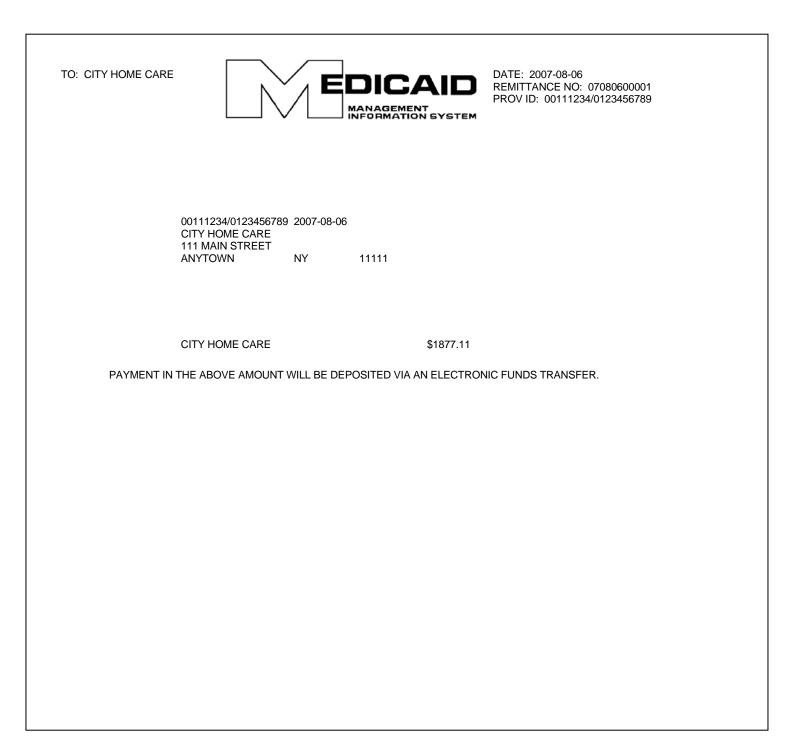
# RIGHT SIDE

Dollar amount. This amount must equal the Net Total Paid Amount under the Grand Total subsection plus the total sum of the Financial Transaction section.

# \*Note: NPI has been included on all examples and is pending NPI implementation by NYS Medicaid.

#### Section One – EFT Notification

For providers who have selected electronic funds transfer (or direct deposit), an EFT transaction is processed when the provider has claims approved during the cycle and the approved amount is greater than the recoupments, if any, scheduled for the cycle. This section indicates the amount of the EFT.



# Information on the EFT Notification Page

#### UPPER LEFT CORNER

Provider's name (as recorded in the Medicaid files)

# UPPER RIGHT CORNER

Date on which the remittance advice was issued Remittance number \*PROV ID: This field will contain the Medicaid Provider ID and the NPI (if applicable)

## **CENTER**

\*Medicaid Provider ID/NPI/Date: This field will contain the Medicaid Provider ID and the NPI (if applicable) Provider's name/Address

Provider's Name – Amount transferred to the provider's account. This amount must equal the Net Total Paid Amount under the Grand Total subsection plus the total sum of the Financial Transaction section.

# Section One – Summout (No Payment)

A summout is produced when the provider has no positive total payment for the cycle and, therefore, there is no disbursement of moneys.

TO: CITY HOME CARE	DATE: 08/06/2007 REMITTANCE NO: 07080600001 PROV ID: 00111234/0123456789	
NO PAYMENT WILL BE RECEIVED THIS CYCLE. SEE REMITTANCE FOR DETAILS.		
	CITY HOME CARE 111 MAIN ST ANYTOWN NY 11111	

# Information on the Summout Page

#### UPPER LEFT CORNER

Provider Name (as recorded in Medicaid files)

# UPPER RIGHT CORNER

Date on which the remittance advice was issued Remittance number \*PROV ID: This field will contain the Medicaid Provider ID and the NPI (if applicable)

# **CENTER**

Notification that no payment was made for the cycle (no claims were approved) Provider name and address

# Section Two – Provider Notification

This section is used to communicate important messages to providers.

111 MAIN STREET F ANYTOWN, NEW YORK 11111	DATE 08/06/07 CYCLE 1563
REMITTANCE ADVICE MESSAGE TEXT	
*** ELECTRONIC FUNDS TRANSFER (EFT) FOR PROVIDER PAYMEN	ITS IS NOW AVAILABLE ***
PROVIDERS WHO ENROLL IN EFT WILL HAVE THEIR MEDICAID PAY INTO THEIR CHECKING OR SAVINGS ACCOUNT.	YMENTS DIRECTLY DEPOSITED
THE EFT TRANSACTIONS WILL BE INITIATED ON WEDNESDAYS AN PROCEDURES, THE TRANSFERRED FUNDS MAY NOT BECOME AV/ CHOSEN ACCOUNT FOR UP TO 48 HOURS AFTER TRANSFER. PLE INSTITUTION REGARDING THE AVAILABILITY OF FUNDS.	AILABLE IN THE PROVIDER'S
PLEASE NOTE THAT EFT DOES NOT WAIVE THE TWO-WEEK LAG F	OR MEDICAID DISBURSEMENTS.
TO ENROLL IN EFT, PROVIDERS MUST COMPLETE AN EFT ENROLL FOUND AT WWW.EMEDNY.ORG. CLICK ON PROVIDER ENROLLMEI IN THE FEATURED LINKS SECTION. DETAILED INSTRUCTIONS WIL	NT FORMS WHICH CAN BE FOUND
AFTER SENDING THE EFT ENROLLMENT FORM TO CSC, PLEASE A TO EIGHT WEEKS FOR PROCESSING. DURING THIS PERIOD OF TH YOUR BANK STATEMENTS AND LOOK FOR AN EFT TRANSACTION WILL SUBMIT AS A TEST. YOUR FIRST REAL EFT TRANSACTION W FOUR TO FIVE WEEKS LATER.	ME YOU SHOULD REVIEW IN THE AMOUNT OF \$0.01 WHICH CSC
IF YOU HAVE ANY QUESTIONS ABOUT THE EFT PROCESS, PLEASE AT 1-800-343-9000.	E CALL THE EMEDNY CALL CENTER

## Information on the Provider Notification Page

## UPPER LEFT CORNER

Provider's name and address

# **UPPER RIGHT CORNER**

Remittance page number Date on which the remittance advice was issued Cycle number

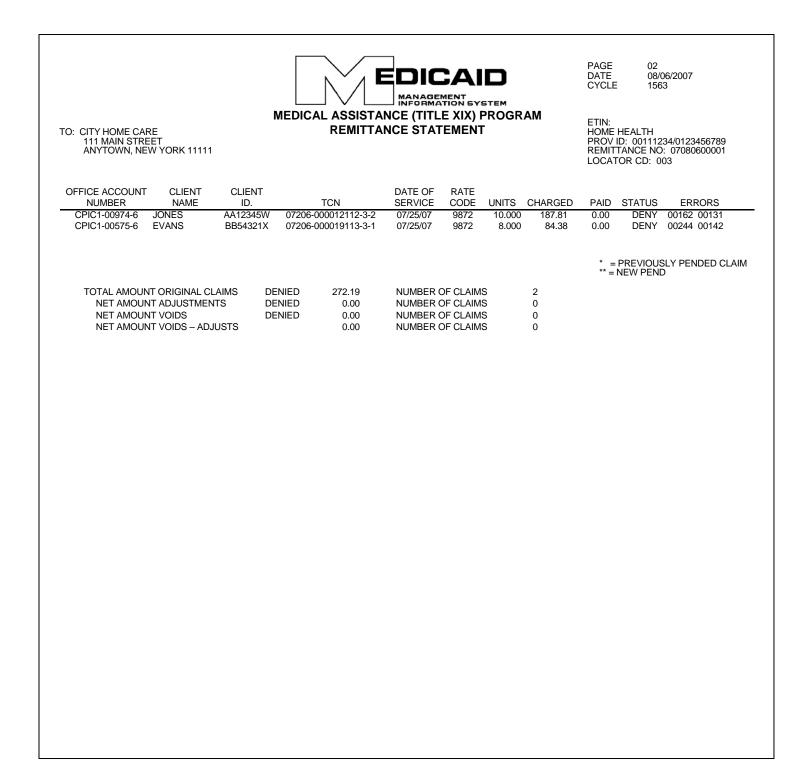
ETIN (not applicable) Name of section: **PROVIDER NOTIFICATION** \*PROV ID: This field will contain the Medicaid Provider ID and the NPI (if applicable) Remittance number

### <u>CENTER</u>

Message text

## Section Three – Claim Detail

This section provides a listing of all new claims that were processed during the specific cycle plus claims that were previously pended and denied during the specific cycle. This section may also contain claims that pended previously.



D: CITY HOME CA 111 MAIN STR ANYTOWN, NE	RE <b>I</b> EET W YORK 11111	R	SSISTANCE (TITL EMITTANCE STAT	E XIX) PRO	,			PROV I REMIT	HEALTH D: 0011123	34/0123456789 : 07080600001
OFFICE ACCOUNT	CLIENT NAME	CLIENT ID.	TCN	DATE OF SERVICE	RATE CODE	UNITS	CHARGED		STATUS	ERRORS
CPIC3-16774-6	DAVIS	AA11111Z	07206-000034112-0-2	07/25/07	9872	8.000	300.20	300.20	PAID	ERRORS
CPIC3-22921-6	THOMAS	BB22222Y	07206-000445113-0-2	07/23/07	9872	5.000	188.41	188.41	PAID	
CPIC1-45755-6	JONES	CC33333X	07206-000466333-0-2	07/27/07	9872	8.000	300.20	300.20	PAID	
CPIC1-60775-6	GARCIA	DD44444W	07206-000445663-0-2	07/22/07	9872	8.000	300.20	300.20	PAID	
CPIC1-33733-6	BROWN	EE55555V	07206-000447654-0-2	07/22/07	9872	8.000	300.20	300.20	PAID	
CPIC1-55789-6	SMITH	GG66666U	07206-000465553-0-2	07/25/07	9872	7.000	186.10	186.10	PAID	
CPIC1-76744-6	WAGNER	HH77777T	07206-000455557-0-2	07/25/07	9872	8.000	300.20	300.20	PAID	
CPIC1-66754-6	MCNALLY	JJ88888S	07206-000544444-0-2	07/25/07	9872	5.000	150.90	150.90	ADJT	
CPIC1-91766-6	STEVENS	KK999999R	07206-000465477-0-2	07/24/07	9872	8.000	300.20	-300.20-	PAID	ORIGINAL CLAIN PAID 07/11/2007
									PREVIOUS NEW PEND	LY PENDED CLAIM
TOTAL AMOU	NT ORIGINAL CI	AIMS	PAID 2026.41	NUMBER (	OF CLAIM	s	8			
	NT ADJUSTMEN	-	PAID 49.30-	NUMBER (		-	1			
NET AMOU		-	PAID 0.00	NUMBER (			0			
NET AMOU	NT VOIDS - AD.	JUSTS	149.30-	NUMBER	OF CLAIM	S	1			

						D		PAGE DATE CYCLE		6/2007
D: CITY HOME CARE 111 MAIN STREET ANYTOWN, NEW YORK 1111			AL ASSISTAI REMITTAI		E XIX) F	ROGR	AM	PROV REMIT		4/0123456789 07080600001 3
OFFICE ACCOUNT CLIENT NUMBER NAME	CLIENT ID.		TCN	DATE OF SERVICE	RATE CODE	UNITS	CHARGED	PAID	STATUS	ERRORS
CPIC1-06774-6 EVANS	BB54321X	07206-0	000034112-3-2	07/25/07	9872	8.000	300.20	**	PEND	00162 00244
CPIC1-00974-6 JONES	AA12345W	07206-0	000445113-3-1	07/22/07	9872	5.000	188.41	**	PEND	00162 00244
									PREVIOUSL NEW PEND	Y PENDED CLAIM
TOTAL AMOUNT ORIGINAL CL	AIMS	PEND	488.61	NUMBER (	OF CLAIMS	6	2			
NET AMOUNT ADJUSTMENT	S I	PEND	0.00	NUMBER (	OF CLAIMS	5	0			
NET AMOUNT VOIDS	l	PEND	0.00	NUMBER (	OF CLAIMS	3	0			
NET AMOUNT VOIDS – ADJL	ISTS		0.00	NUMBER (	OF CLAIMS	6	0			
LOCATOR 003 TOTALS - HOME	HEALTH									
VOIDS – ADJUSTS			89.04-	NUMBER (	OF CLAIMS	8	1			
TOTAL PENDS			0.00	NUMBER (	OF CLAIMS	3	0			
TOTAL PAID			1939.05	NUMBER (	OF CLAIMS	6	5			
TOTAL DENIED			775.62	NUMBER (			2			
NET TOTAL PAID			0.00	NUMBER (	OF CLAIMS	8	0			
REMITTANCE TOTALS - HOME	HEALTH									
VOIDS – ADJUSTS			0.00	NUMBER (	OF CLAIMS	6	0			
TOTAL PENDS			0.00	NUMBER (	OF CLAIMS	3	0			
TOTAL PAID			0.00	NUMBER (			0			
TOTAL DENIED			775.62	NUMBER (			2			
NET TOTAL PAID			0.00	NUMBER (	OF CLAIMS	5	0			
MEMBER ID: 00111234										
VOIDS – ADJUSTS			149.30-	NUMBER (			1			
TOTAL PENDS			488.61	NUMBER (			2			
TOTAL PAID			2026.41	NUMBER (			8			
TOTAL DENY			272.19	NUMBER (			2 8			
NET TOTAL PAID			1877.11	NUMBER (		>	0			

MED		DICAID	PAGE: 05 DATE: 08/06/2007 CYCLE: 1563
D: CITY HOME CARE 111 MAIN STREET ANYTOWN, NEW YORK 11111	REMITTANC	E STATEMENT	ETIN: HOME HEALTH GRAND TOTALS PROV ID: 00111234/0123456789 REMITTANCE NO: 07080600001
REMITTANCE TOTALS – GRAND TOTALS VOIDS – ADJUSTS TOTAL PENDS TOTAL PAID TOTAL DENY NET TOTAL PAID	149.30– 488.61 2026.41 272.19 1877.11	NUMBER OF CLAIMS NUMBER OF CLAIMS NUMBER OF CLAIMS NUMBER OF CLAIMS NUMBER OF CLAIMS	1 2 8 2 8

### General Information on the Claim Detail Pages

### UPPER LEFT CORNER

Provider's name and address

## UPPER RIGHT CORNER

Remittance page number

Date on which the remittance advice was issued Cycle number. The cycle number should be used when calling the eMedNY Call Center with questions about specific processed claims or payments.

ETIN (not applicable) Provider Service Classification: **Home Health** \*PROV ID: This field will contain the Medicaid Provider ID and the NPI (if applicable) Remittance number Locator Code (providers who have more than one locator code will receive separate Claim Detail sections for each locator code).

### **Explanation of the Claim Detail Columns**

#### OFFICE ACCOUNT NUMBER

If a Patient/Office Account Number was entered in the claim form, that number (up to 20 characters) will appear under this column.

#### **CLIENT NAME**

This column indicates the last name of the patient. If an invalid Medicaid Client ID was entered in the claim form, the ID will be listed as it was submitted but no name will appear in this column.

### CLIENT ID

The patient's Medicaid ID number appears under this column.

### TCN

The TCN is a unique identifier assigned to each claim that is processed. If multiple claim lines are submitted on the same claim form, all the lines are assigned the same TCN.

### DATE OF SERVICE

The first date of service (From date) entered in the claim appears under this column. If a date different from the From date was entered in the Through date box, that date is not returned in the Remittance Advice.

### RATE CODE

The four-digit rate code that was entered in the claim form appears under this column.

# <u>UNITS</u>

The total number of units of service for the specific claim appears under this column. The units are indicated with three (3) decimal positions. Since Home Health must only report whole units of service, the decimal positions will always be 000. For example: 3 units will be indicated as 3.000.

## **CHARGED**

The total charges entered in the claim form appear under this column.

## PAID

If the claim was approved, the amount paid appears under this column. If the claim has a pend or deny status, the amount paid will be zero (0.00).

## <u>STATUS</u>

This column indicates the status (DENY, PAID/ADJT/VOID, PEND) of the claim line.

### **Denied Claims**

Claims for which payment is denied will be identified by the **DENY** status. A claim may be denied for the following general reasons:

- The service rendered is not covered by the New York State Medicaid Program.
- The claim is a duplicate of a prior paid claim.
- The required Prior Approval has not been obtained.
- Information entered in the claim form is invalid or logically inconsistent.

#### **Approved Claims**

Approved claims will be identified by the statuses **PAID**, **ADJT** (adjustment), or **VOID**.

#### Paid Claims

The status PAID refers to **original** claims that have been approved.

#### Adjustments

The status ADJT refers to a claim submitted in replacement of a paid claim with the purpose of changing one or more fields. An adjustment has two components: the credit transaction (previously paid claim), and the debit transaction (adjusted claim).

#### Voids

The status VOID refers to a claim submitted with the purpose of canceling a previously paid claim. A void lists the credit transaction (previously paid claim) only.

# Pending Claims

Claims that require further review or recycling will be identified by the **PEND** status. The following are examples of circumstances that commonly cause claims to be pended:

- New York State Medical Review required.
- Procedure requires manual pricing.
- No match found in the Medicaid files for certain information submitted on the claim, for example: Patient ID, Prior Approval, Service Authorization. These claims are recycled for a period of time during which the Medicaid files may be updated to match the information on the claim.

After manual review is completed, a match is found in the Medicaid files or the recycling time expires, pended claims may be approved for payment or denied.

A new pend is signified by two asterisks (\*\*). A previously pended claim is signified by one asterisk (\*).

# **ERRORS**

For claims with a DENY or PEND status, this column indicates the NYS Medicaid edit (error) numeric code(s) that caused the claim to deny or pend. Some edit codes may also be indicated for a PAID claim. These are approved edits, which identify certain errors found in the claim and that do not prevent the claim from being approved. Up to twenty-five (25) edit codes, including approved edits, may be listed for each claim. Edit code definitions will be listed on a separate page of the remittance advice, at the end of the claim detail section.

# Subtotals/Totals

Subtotals of dollar amounts and number of claims are provided as follows:

Subtotals by claim **status** appear at the end of the claim listing for each status. The subtotals are broken down by:

- Original claims
- Adjustments
- Voids
- Adjustments/voids combined

Subtotals by **service classification/locator code** combination are provided at the end of the claim detail listing for each service classification/locator code combination. These subtotals are broken down by:

- Adjustments/voids (combined)
- Pends
- Paid
- Denied
- Net total paid (for the specific combination)

Totals by **service classification** and by **member ID** are provided next to the subtotals for service classification/locator code. These totals are broken down by:

- Adjustments/voids (combined)
- Pends
- Paid
- Deny
- Net total paid (for the specific service classification)

**Grand Totals** for the entire provider remittance advice, which include all the provider's service classifications, appear on a separate page following the page containing the **totals** by **service classification**. The grand total is broken down by:

- Adjustments/voids (combined)
- Pends
- Paid
- Deny
- Net total paid (entire remittance)

# Section Four

This section has two subsections:

- Financial Transactions
- Accounts Receivable

# Financial Transactions

The Financial Transactions subsection lists all the recoupments that were applied to the provider during the specific cycle. If there is no recoupment activity, this subsection is not produced.

TO: CITY HOME CARE 111 MAIN STREET ANYTOWN, NEW YORK 111	MEDICAL ASSISTANCE (TITLE X REMITTANCE STATEM	DATE 08/06/07 CYCLE 1563
	VANCIAL FISCAL SON CODE TRANS TYPE	DATE AMOUNT
20070506023547 NET FINANCIAL AMOUNT	XXX RECOUPMENT REASON DESCRIPTION \$\$\$.\$\$ NUMBER	R OF FINANCIAL TRANSACTIONS XXX

# Explanation of the Financial Transactions Columns

### FCN (Financial Control Number)

This is a unique identifier assigned to each financial transaction.

# FINANCIAL REASON CODE

This code is for DOH/CSC use only; it has no relevance to providers. It identifies the reason for the recoupment.

# FISCAL TRANSACTION TYPE

This is the description of the Financial Reason Code. For example: Third Party Recovery.

# DATE

The date on which the recoupment was applied. Since all the recoupments listed on this page pertain to the current cycle, all the recoupments will have the same date.

## **AMOUNT**

The dollar amount corresponding to the particular fiscal transaction. This amount is deducted from the provider's total payment for the cycle.

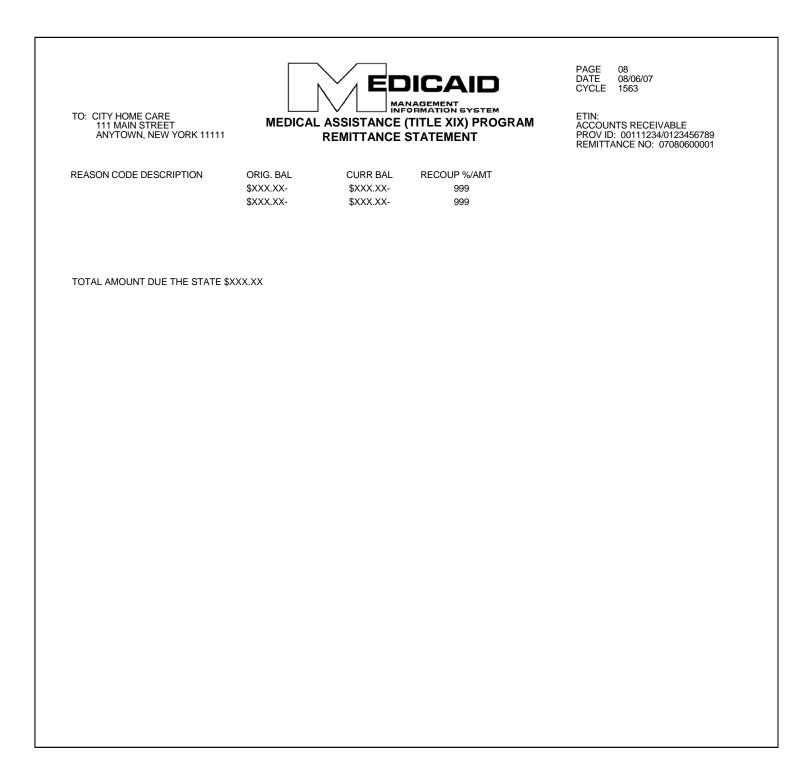
## Totals

The total dollar amount of the financial transactions (**Net Financial Transaction Amount**) and the total number of transactions (**Number of Financial Transactions**) appear below the last line of the transaction detail list.

The Net Financial Transaction Amount added to the Claim Detail-Grand Total must equal the Medicaid Check or EFT amounts.

### Accounts Receivable

This subsection displays the original amount of each of the outstanding Financial Transactions and their current balance after the cycle recoupments were applied. If there are no outstanding negative balances, this section is not produced.



# Explanation of the Accounts Receivable Columns

If a provider has negative balances of different nature (for example, the result of adjustments/voids, the result of retro-adjustments, etc.) or negative balances created at different times, each negative balance will be listed in a different line.

## **REASON CODE DESCRIPTION**

This is the description of the Financial Reason Code. For example, Third Party Recovery.

# **ORIGINAL BALANCE**

The original amount (or starting balance) for any particular financial reason.

### **CURRENT BALANCE**

The current amount owed to Medicaid (after the cycle recoupments, if any, were applied). This balance may be equal to or less than the original balance.

## **RECOUPMENT % AMOUNT**

The deduction (recoupment) scheduled for each cycle.

## Total Amount Due the State

This amount is the sum of all the **Current Balances** listed above.

# **Section Five – Edit Descriptions**

The last section of the Remittance Advice features the description of each of the edit codes (including approved codes) failed by the claims listed in Section Three.

TO: CITY HOME CARE 111 MAIN STREET ANYTOWN, NEW YORK 11111	PAGE 06 DATE 08/06/2007 CYCLE 1563 ETIN: HOME HEALTH EDIT DESCRIPTIONS PROV ID: 00111234/0123456789 REMITTANCE NO: 07080600001
THE FOLLOWING IS A DESCRIPTION OF THE EDIT REASON CODES THAT APPEAR ON THE CLAIMS FOR 00131 THIRD PARTY INDICATED OTHER INSURANCE PAD BLANK 00142 RECIPIENT YEAR OF BIRTH DIFFERS FROM FILE 00162 RECIPIENT INELIGIBLE ON DATE OF SERVICE 00244 PA NOT ON FILE	THIS REMITTANCE: